


PRICE LIST 65CH

Effective: January 4, 2016



STANLEY COMMERCIAL HARDWARE

About the Company

Our History

When you trace it all the way back, it comes down to three individuals: Frederick Stanley, Duncan Black and Alonzo Decker.

For more than 175 years, we're proud to continue their legacies and we're proud to carry their names forward.

In 1843, Frederick Stanley started a small shop in New Britain, Connecticut to manufacture bolts, hinges, and other hardware from wrought iron. With superior quality, consistent innovation, and rigorous operational improvement, Stanley's company defined excellence, and so did his products.

In 1910, S. Duncan Black and Alonzo G. Decker started their shop, similar in size at first, in Baltimore, Maryland. Six years later they changed the world by obtaining the world's first patent for a portable power tool, and the company they built has been changing the world ever since.

Both companies grew in parallel over the ensuing decades, amassing an unparalleled family of brands and products and an even more impressive wealth of industry expertise.

In 2010, the two companies combined to form Stanley Black & Decker, Inc. to deliver the tools and solutions that industrial companies, professionals, and consumers count on to be successful when it really matters.

Just as it was in 1843, our passion for excellence is seen around the world in our disciplined operations, purposeful business growth and loyal customer relationships.



Frederick Stanley



Duncan Black and Alonzo Decker

Simply STANLEY

STANLEY produces and supplies industry leading tools to help customers build what is critical in today's world—a sense of safety and security in virtually any type of facility. STANLEY offers a **breadth** of mechanical and electronic products and services that are well known for their **functionality** and **adaptability**. Our state-of-the-art products are complemented by a full catalog of software and controls, as well as services for facility integration, monitoring and support.

What's New

7CS / 7AQ Cores and Keys

STANLEY Commercial Hardware Cores and Keys meet the high standards customers expect from STANLEY. Assembled in America, STANLEY Cores and Keys are Buy American Act compliant and come with a 3 year warranty. With 26 keyways available for new construction or retrofit, plus the craftsmanship you expect from the STANLEY name, our keyways offer greater security for you and your facility. The STANLEY Core comes in the following finishes:

- 626 Satin Chrome
- 613 Oil-Rubbed Bronze
- 606 Satin Brass



QRT300 Round Rose Trims Now Available in 626

The STANLEY Commercial Hardware QRT300 series round rose trim is now available in 626 satin chrome finish with Sierra and Summit levers. The QRT300 series trim is paired with the QED300 series standard duty exit device.

The new available finish for the QRT300 series round rose trim provides a premium plated finish for enhanced aesthetic appeal. It also enables customers to match the plated finish of other STANLEY Commercial Hardware products in the 626 Satin Chrome Finish.



Table of Contents

General Information		Tubular Locksets	
Terms & Conditions	5-6	QTL200 Series	49-53
Warranty	7		
EL Warranty	8	Auxiliary Deadbolts - Grade 1	
STANLEY Masterkey Code and		QDB100 Series	54-58
Master Key Service Policy	9-10		
Return Order Request	113	Auxiliary Deadbolts - Grade 2	
Return Authorizations	114-115	QDB200 Series	59-65
Fulfillment Issues	115		
Quoting & Ordering	111-112	Exit Devices & Trims - Heavy Duty	y
Purchase Order	116-117	QED100 Series	66-68, 71-74
Keying System Summary	118-119	QRM100 Series	75-76
		QET100 Series	77-78, 81
Electronic Locksets			,
QEL200 Series	11-13	Exit Devices & Trims - Narrow Stil	е
		QED200 Series	69-74
Cylinders Keys & Keying		QET200 Series	79-81
Keying Options	14		
Key Blanks	15	Exit Devices & Trims - Standard D	outv
Cut Keys	16	QED300 Series	82-87
Uncombinated SFIC Cores & Key Bl	anks 17	QRM300 Series	88-89
Cylinder Options	18	QET300 Series	90-91
Cylinder Parts	19-20	QRT300 Series	92-95
,		QITI 300 Series	72 73
Mortise Locksets - Grade 1		Door Closers - Extra Heavy Duty	
QMS100/QME1000 Series	21-28	QDC100 Series	96-99
QML100 Series	29-31		
		Door Closers - Heavy Duty	
Cylindrical Locksets - Grade 1		QDC200 Series	100-102
QCL100 Series	32-37		
		Door Closers - Standard Duty	
Cylindrical Locksets - Grade 2		QDC300 Series	103-105
QCL200 Series	38-42		
		Index	
Interconnected Levers		Weights & Measurements	106-110
QCLI200 Series	43-48	2 5 - 2 2 2 2 2 2 2 2 2 2 2 2 2 2 2 2 2	

Terms and Conditions of Sale

The terms and conditions contained herein shall govern the sale of all Stanley products located in the Stanley price catalog and/or offered for sale by Stanley Security Solutions, Inc., except for those products as set forth under separate Stanley Value Added Reseller Agreements. The acceptance of any order is expressly made conditional upon your assent to these Terms and Conditions of Sale.

PRICES: Stanley reserves the right, in its sole discretion, to change or amend its price list (including, but not limited to, adding or removing Products from the price list), and standard terms and conditions of sale as contained in its catalogs, price list or published sales policies, without incurring any liability whatsoever to its Customer or others. All orders will be filled at the Stanley List Price in effect at the time of order placement. All prices are subject to change without notice and are not guaranteed.

TAXES: List prices do not include federal, state or local taxes.

ORDERS: No order for Products shall be deemed to have been accepted by Stanley until written notice of its acceptance is received by the Customer from Stanley via an order acknowledgement. Stanley reserves the right, in its sole discretion, to decline to accept any order. Purchase Orders will bind Stanley only to the extent accepted by Stanley's written confirmation or delivery.

Stanley will attempt to fill orders in the order in which they are received, subject to prior orders. However, Stanley reserves the right to allocate orders or fill an order or orders ahead of prior orders, if, in its judgment, the facts warrant such a change.

Any additional provisions in a Purchase Order, including any pre-printed terms, shall be void and not binding on Stanley, unless expressly accepted by Stanley. For greater certainty, the acceptance by Stanley of a Purchase Order shall not be deemed acceptance of the additional terms of such Purchase Order.

Stanley will accept orders via phone, email, fax or courier. Stanley will send out an order acknowledgement for all orders received via email, phone or fax.

Note: Receipt or possession of this price catalog does not grant approval to quote or purchase Stanley products. Please contact your Stanley Sales Representative for further details.

KEYING SYSTEM ORDERS: All orders of keying systems specifying delayed fulfillment must be fulfilled within twelve (12) months of the order date. Said request for fulfillment must include complete keying instructions for the order to be acknowledged with an estimated delivery date. Failure to properly request fulfillment of the order within twelve (12) months of the order date will make the order void and nonrefundable.

SPECIAL ORDERS: Any modification to a standard product configuration is considered a special order. No credits will be issued for returned special orders unless authorized by Stanley Customer Service.

INCOMPLETE ORDERS: An incomplete order is one that is not fully specified according to the appropriate nomenclature required for that product. Any incomplete order will not be entered and will be referred to the appropriate Stanley Sales Representative for resolution.

SAMPLES: Please contact your local Stanley Sales Representative for sample requests.

MINIMUM CHARGE: The expense of handling an order necessitates a minimum charge of \$50.00 net per invoice.

CREDIT LIMITS: Stanley's policy is to extend Net 30-day terms/open account combined with a credit line based on financial capacity. For all accounts Stanley requires a Credit Application and Sales Tax Exempt Certificate (if applicable). Stanley evaluates traditional sources of credit information: D&B, trade and bank references, financial information, and business plans. The supply of credit herein shall be at the discretion of Stanley. If available information and/or financial circumstances will not support open accounts terms, Stanley offers Cash in Advance and Credit Card (MasterCard or VISA) terms. Stanley performs periodic reviews of credit lines and terms of payment and may request updated financial information.

Stanley reserves the right to withhold delivery of Product if Customer does not meet Stanley's credit requirements for the amount of Product ordered, or the amount of Product which remains unpaid (whether or not overdue) exceeds the limit established by Stanley for Customer. Customer shall provide, at Stanley's request, an acceptable letter of credit or guarantee or security in a form and amount determined by Stanley.

If Customer shall become overdue on its account or otherwise defaults in any payment to Stanley or if its financial condition shall at any time appear inadequate to warranty further shipment on an open account basis, Stanley shall have the right, without liability, to refuse to accept any or all orders, to cancel any and all orders, to delay shipments, or to require advance payment before accepting or shipping any orders. All orders and all shipments are subject to approval by the Stanley Credit Department.

PAYMENT TERMS: Stanley standard payment terms are 2% 15, net 30 days from date of invoice.

Effective September 28, 2014, a \$45.00 convenience fee will apply to all payments made by Credit Card towards open invoices on your account. You may choose to pay by credit card by reaching out to your Credit Analyst directly in order to process payment. You can avoid paying the \$45.00 convenience fee by enrolling and paying open invoices via Billtrust Invoice Gateway (https://secure.billtrust.com/stanleymechanical/ig/signin) with an ACH Payment (bank transfer from checking or savings account) free of charge. Payments by check, or money order should continue to be sent directly to the remit-to address noted on invoices.

Stanley shall be entitled to charge and Customer shall pay interest on overdue invoices at the rate of two percent (2%) per month calculated from the date of the invoice to the date of payment, including any attorney fees incurred by Stanley resulting from the collection of such overdue payment. Customer shall pay all sums owing to Stanley without any deduction or abatement and Customer shall have no right of set-off.

In the event that Customer disputes any portion of the payment due, Customer shall be obligated to pay the balance which is not the subject of dispute.

Without limiting any other rights it may have under these terms of sale and applicable law, all of Stanley's obligations under this Agreement, including obligations of supply, or any Purchase Order, can be suspended or cancelled should Customer be delinquent in making payment for previously shipped Products.

October 2015

Terms and Conditions of Sale

INTERNATIONAL SALES:

International Resellers located outside of the United States of America who place orders are subject to and must pay by (1) Cash in Advance, (2) Confirmed Irrevocable Letter of Credit, (3) Standby Letter of Credit.

All international shipments shall be FCA (Incoterms 2010) from Stanley's facility in Indianapolis, Indiana USA. Stanley shall be deemed to have delivered all Products and related goods when such are put in the custody of a carrier at Stanley's plant or warehouse above, at which time all title and risk of loss or damage shall pass to Customer.

SHIPPING/FREIGHT: All Products shall be shipped FOB Origin domestic or FCA International (INCOTERMS 2010) from Stanley's facility in Indianapolis, Indiana USA. Stanley shall be deemed to have delivered all Products and related goods when such are put in the custody of a carrier at Stanley's plant or warehouse above, at which time all title, risk of loss or damage shall pass to Customer. All shipments will be made in accordance with the preferred routing, carrier assignments, and operational guidelines of Stanley. Customer shall bear all costs of freight, insurance and associated costs and shall make all arrangements for same.

Single or combined shipments including Stanley lock sets, exit devices, hinges and door closers will be considered for free freight with orders at or above \$5000 net (product combination must be on same purchase order). Orders less than \$5,000 will be shipped freight prepaid with shipping cost added to the invoice, including a nominal freight charge to be determined by Stanley at time of shipping.

Hinge only orders will be considered for free fright with orders at or above \$750 net. Orders less than \$750 will be shipped freight prepaid with shipping cost added to the invoice, including a nominal freight charge to be determined by Stanley at time of shipping.

These freight terms apply only to a single destination within the contiguous United States.

Should a shipment qualify for one of Stanley's free freight programs, the Products shall be shipped FOB Origin domestic (with exception to prepaid freight) or FCA International (INCOTERMS 2010) (with exception to prepaid freight) from Stanley's facility in Indianapolis, Indiana USA.

DELIVERY: Orders shall be acknowledged and given a scheduled delivery date based on estimated manufacturing lead times. Manufacturing lead time will begin once all information is received to process an order. Delivery dates given by Stanley as part of order acknowledgment for accepted orders for Products or related goods will be honored by Stanley on a best effort basis. Shipping dates shown on order acknowledgments are based upon Stanley's estimate and cannot be guaranteed. Stanley will not be liable for any loss or damage resulting from delay in filling orders, including any direct or consequential loss or damage. Stanley reserves the right to make partial shipments unless the order specifies otherwise.

CHANGES/CANCELLATIONS: After orders are entered for manufacturing, changes or cancellations cannot be accepted without Stanley written permission, and may be subject to a change or cancellation charge equivalent to 30% of the purchase price.

Orders for special and/or custom designed goods not immediately saleable to another customer are not changeable, cancelable, or returnable.

RETURNED GOODS: Stanley Customer Service MUST authorize all

warranty and non-warranty related returns. Requests for returns can be initiated by submitting an email to RGACreditGRP@sbdinc.com. Only goods with an invoice date of less than one (1) year will be considered for a non-warranty related return and product must be returned in original packaging and in a resalable condition. All material returned to Stanley, regardless of the reason, must have a correct RA number applied to the outside of the shipping carton. A restocking charge of 30% of the purchase price will be applied to the Customer's account except for warranty returns. Transportation charges of returned goods must be prepaid by Customer. All goods must be returned within sixty (60) calendar days of RA issue date. Product not returned in salable condition or after sixty (60) days of the RA issue date is subject to disposal by Stanley with no credit issued.

Stanley cannot authorize the return of discontinued product. Under no circumstances will special order items be accepted for return, unless covered by warranty.

EXPORT REGULATIONS: Customer agrees to conform to, and abide by, the export laws and regulations of the US, including, but not limited to, the Export Administration Act of 1979 as amended and its implementing regulations. Diversion contrary to US laws and regulations is prohibited.

MASTERKEYING: Stanley Masterkey Code and Masterkey Service Policy can be found at www.bestaccess.com.

LIMITED WARRANTY: The terms and conditions outlined above are subject to Stanley's Limited Warranty, which is included in the Stanley Price Catalog and is incorporated herein by reference. Upon return of a defective product, Stanley shall either repair or replace the product, in its sole discretion, in accordance with our standard warranty

EXCEPT AS SET FORTH HEREIN, STANLEY MAKES NO WARRANTIES, EXPRESSED OR IMPLIED, AND BUYER ACKNOWLEDGES THAT NO REPRESENTATIONS, WARRANTIES, PROMISES OR STATEMENTS HAVE BEEN MADE BY STANLEY, WITH RESPECT TO THIS PRODUCT, OR ANY PART OR PORTION THEREOF. IN ADDITION, STANLEY MAKES NO WARRANTY OF MERCHANTABILITY OF THIS PRODUCT OR ANY PART OR PORTION THEREOF, FOR ANY PURPOSE, NOR ANY WARRANTY WHICH EXTENDS BEYOND THE DESCRIPTION ON THE FACE HEREOF. STANLEY SHALL NOT, IN ANY EVENT, BE LIABLE FOR ANY CONSEQUENTIAL OR INCIDENTAL DAMAGES SUFFERED BY BUYER OR ANYONE CLAIMING BY, THROUGH OR UNDER BUYER, AS A RESULT OF THE CONDITION OF THIS PRODUCT, OR ANY PART OR PORTION THEREOF, AND THERE ARE NO ORAL OR WRITTEN UNDERTAKINGS OR AGREEMENTS OF ANY TYPE PROVIDED BY STANLEY EXCEPT AS EXPRESSLY SET FORTH HEREIN. SOME STATES DO NOT ALLOW LIMITATIONS ON HOW LONG AN IMPLIED WARRANTY LASTS OR PROHIBIT THE EXCLUSION OR LIMITATION OF INCIDENTAL OR CONSEQUENTIAL DAMAGES, SO THE ABOVE LIMITATION AND EXCLUSIONS MAY NOT APPLY IN YOUR STATE.

GOVERNING LAW: These Terms and Conditions of Sale and any subsequent sales agreements between Stanley and Customer shall be construed in accordance with the laws of the State of Indiana. The United Nations Convention on Contracts for the International Sale of Goods shall not apply to this Agreement.

October 2015

STANLEY Security

Commercial Hardware

WARRANTY

What is Covered: Stanley Security Solutions, Inc. ("Stanley") warrants that the Products manufactured by Stanley, identified below, and sold under its trade name "STANLEY COMMERCIAL HARDWARE" are free of defects in materials and workmanship as outlined below. The sole and exclusive liability of Stanley under this warranty is limited to the repair or replacement of any Product or component part covered by the warranty at the sole discretion of Stanley.

Who is Covered: This warranty is extended only to Stanley's distributors of Products and the end user who purchases Products for purposes other than resale (collectively, "Purchaser").

Hardware Warranty Period:

QCL Cylindrical Lock, QTL Tubular Lock, QMS/QME/QML Mortise Lock, QCI Inter connected Lock, QDB Auxiliary Deadbolt, QDC Door Closers, QED Exit Devices, QET/QRT Exit Trim, and QRM Mullions shall have the following warranty periods:

- Mechanical products warranty term shall be limited lifetime for a period of the useful life of the building in which the products are originally
- **Electrical products** shall be warranted for one (1) year from the date of sale.

6CS and 7CS products shall have the following warranty period:

Three (3) years from the date of sale.

Finishes shall be warranted for three (3) years from the date of sale excluding US10B/613 "Oil Rubbed Bronze" finish.

<u>Warranty Claims:</u> Any Products believed to be defective as covered by this warranty may not be returned without prior written Returned Materials Authorization (RMA) from Stanley Product Support (800) 392-5209 covering specific items and quantities within thirty (30) days from the discovery of the alleged defect(s). Stanley will inform the purchaser where to ship said Product(s), shipping charges prepaid by you, for examination. In the event such examination reveals a defect covered by this warranty; Stanley will, at its sole option, repair or replace the Product, and return it or its replacement to the purchaser, with charges only for shipping.

Exclusions: This warranty specifically excludes, and Stanley shall not be held responsible for the following:

- COSTS ASSOCIATED WITH INSTALLING, REMOVING OR REINSTALLATION OF THE PRODUCT.
- b) Damage caused by Product malfunction or failure attributable to acts of God.
- Improper use or installation.
- c) d) Poor or no maintenance.
- Work performed by someone other than an Authorized Stanley technician. e)
- Failure to follow Stanley's operating instructions or environmental specifications. f)
- Incorrect application, modification, vandalism, erosion or corrosion, shipping and/or handling, improper storage, accident, misuse, abuse or g) any other cause not within the control of Stanley.
- This warranty is void if any modification is made to the warranty product, regardless of whether the modification causes or contributes to the h) alleged defect. All modifications are made at the risk and expense of the party making the modifications.
- Stanley shall not be liable for any repairs, replacements, or adjustments to the product or any costs of labor performed by the Purchaser or i) others without Stanley's prior written approval.
- Stanley provides no warranty or guarantee that its cores and/or cylinders will function properly or be mechanically compatible with products j) not manufactured by Stanley.
- Scratches, abrasion, deterioration due to the use of paints, solvents and other chemicals.
- The US10B/613 finish is considered to be a living finish that will change over time with use and age and is expressly excluded from this warranty. The finish changes that occur are indicative of normal wear and tear and reflect the essence of a living finish. The finish changes are not considered manufacturing defects and are not covered by this warranty.

Third Party Warranty: Except as otherwise provided above, Stanley makes no warranty, express or implied, with regard to third party hardware or software and expressly disclaims the implied warranties or conditions of merchantability or merchantable quality, fitness for a particular purpose, title, infringement and those arising by statute or otherwise in law. Customer's sole recourse for warranty claims is with the manufacturer of the Product. However, Stanley agrees to pass through any third party warranty that Stanley receives from the manufacturer of the Products to Purchaser. The extent of any third party warranty details, terms and conditions, remedies and procedures may be expressly stated on, or packaged with, or otherwise accompanying the Products.

LIMITATION OF WARRANTIES: THIS WARRANTY IS GIVEN EXPRESSLY AND IN PLACE OF ALL OTHER WARRANTIES, EXPRESS OR IMPLIED, INCLUDING ANY IMPLIED WARRANTIES OF MERCHANTABILITY OR FITNESS FOR PARTICULAR PURPOSE. THERE ARE NO UNDERSTANDINGS, AGREEMENTS, REPRESENTATIONS, OR WARRANTIES NOT SPECIFIED HEREIN.

STANLEY SHALL NOT, IN ANY EVENT, BE LIABLE FOR ANY CONSEQUENTIAL, INCIDENTAL, INDIRECT, SPECIAL OR PUNITIVE DAMAGES SUFFERED BY PURCHASER OR ANYONE CLAIMING BY, THROUGH OR UNDER PURCHASER, AS A RESULT OF THE CONDITION OF THIS PRODUCT, OR ANY PART OR PORTION THEREOF.

SOME STATES DO NOT ALLOW LIMITATIONS ON HOW LONG AN IMPLIED WARRANTY LASTS OR PROHIBIT THE EXCLUSION OR LIMITATION OF INCIDENTAL OR CONSEQUENTIAL DAMAGES, SO THE ABOVE LIMITATION AND EXCLUSIONS MAY NOT APPLY IN YOUR

THIS WARRANTY IS GOVERNED BY THE LAW OF THE STATE OF INDIANA WITHOUT REGARD TO ITS CONFLICTS OF LAW PRINCIPLES. STANLEY AND PURCHASER AGREE THAT THE UNITED NATIONS CONVENTION ON CONTRACTS FOR THE INTERNATIONAL SALE OF GOODS SHALL NOT APPLY TO SALE OF THE PRODUCTS COVERED BY THIS WARRANTY.

Rev. Date October 2015

STANLEY

Commercial Hardware **EL Series**

WARRANTY

What is Covered: Stanley Security Solutions, Inc. ("Stanley") warrants that the QEL Series Electronic Locks manufactured by Stanley and sold under its trade name "Stanley Commercial Hardware™" are free of defects in materials and workmanship as outlined below. The sole and exclusive liability of Stanley under this warranty is limited to the repair or replacement of any Product or component part covered by the warranty at the sole discretion of Stanley.

Who is Covered: This warranty is extended only to the Seller's distributors of Products and the end user who purchases Products for purposes other than resale (collectively, "Purchaser").

Hardware Warranty Period:

- QEL Series Electronic Lock mechanical warranty term shall be two (2) years from the date of sale.
- QEL Series Electronic Lock electrical warranty term shall be one (1) year from the date of sale.
- Finishes shall be warranted for three (3) years from the date of sale excluding US10B/613 "Oil Rubbed Bronze" finish.

Warranty Claims: Any Products believed to be defective as covered by this warranty may not be returned without prior written Returned Materials Authorization (RMA) from Stanley Customer Service (800) 392-5209 covering specific items and quantities within thirty (30) days from the discovery of the alleged defect(s). Stanley will inform the purchaser where to ship said Product(s), shipping charges prepaid by you, for examination. In the event such examination reveals a defect covered by this warranty; Stanley will, at its sole option, repair or replace the Product, and return it or its replacement to the purchaser, with charges only for shipping.

- Exclusions: This warranty specifically excludes, and Stanley shall not be held responsible for the following:

 a) COSTS ASSOCIATED WITH INSTALLING, REMOVING OR REINSTALLATION OF THE PRODUCT.
 - Damage caused by Product malfunction or failure attributable to acts of God. b)
 - Improper use or installation.
 - Poor or no maintenance.
 - Work performed by someone other than an Authorized Stanley technician. e)
 - Failure to follow Stanley's operating instructions or environmental specifications.
 - Incorrect application, modification, vandalism, erosion or corrosion, shipping and/or handling, improper storage, accident, misuse, abuse or any other cause not within the control of Stanley.
 - This warranty is void if any modification is made to the warranty product, regardless of whether the modification causes or contributes to the alleged defect. All modifications are made at the risk and expense of the party making the modifications.
 - Stanley shall not be liable for any repairs, replacements, or adjustments to the product or any costs of labor performed by the Purchaser or others without Stanley's prior written approval.
 - Stanley provides no warranty or guarantee that its cores and/or cylinders will function properly or be mechanically compatible with products j) not manufactured by Stanley.
 - Scratches, abrasion, deterioration due to the use of paints, solvents and other chemicals.
 - The US10B/613 finish is considered to be a living finish that will change over time with use and age and is expressly excluded from this warranty. The finish changes that occur are indicative of normal wear and tear and reflect the essence of a living finish. The finish changes are not considered manufacturing defects and are not covered by this warranty.

Third Party Warranty: Except as otherwise provided above, Stanley makes no warranty, express or implied, with regard to third party hardware or software and expressly disclaims the implied warranties or conditions of merchantability or merchantable quality, fitness for a particular purpose, title, infringement and those arising by statute or otherwise in law. Customer's sole recourse for warranty claims is with the manufacturer of the Product. However, Stanley agrees to pass through any third party warranty that Stanley receives from the manufacturer of the Products to Purchaser. The extent of any third party warranty details, terms and conditions, remedies and procedures may be expressly stated on, or packaged with, or otherwise accompanying the Products.

<u>LIMITATION OF WARRANTIES:</u> THIS WARRANTY IS GIVEN EXPRESSLY AND IN PLACE OF ALL OTHER WARRANTIES, EXPRESS OR IMPLIED, INCLUDING ANY IMPLIED WARRANTIES OF MERCHANTABILITY OR FITNESS FOR PARTICULAR PURPOSE. THERE ARE NO UNDERSTANDINGS, AGREEMENTS, REPRESENTATIONS, OR WARRANTIES NOT SPECIFIED HEREIN.

STANLEY SHALL NOT, IN ANY EVENT, BE LIABLE FOR ANY CONSEQUENTIAL, INCIDENTAL, INDIRECT, SPECIAL OR PUNITIVE DAMAGES SUFFERED BY PURCHASER OR ANYONE CLAIMING BY, THROUGH OR UNDER PURCHASER, AS A RESULT OF THE CONDITION OF THIS PRODUCT, OR ANY PART OR PORTION THEREOF.

SOME STATES DO NOT ALLOW LIMITATIONS ON HOW LONG AN IMPLIED WARRANTY LASTS OR PROHIBIT THE EXCLUSION OR LIMITATION OF INCIDENTAL OR CONSEQUENTIAL DAMAGES, SO THE ABOVE LIMITATION AND EXCLUSIONS MAY NOT APPLY IN YOUR STATE.

THIS WARRANTY IS GOVERNED BY THE LAW OF THE STATE OF INDIANA WITHOUT REGARD TO ITS CONFLICTS OF LAW PRINCIPLES. STANLEY AND PURCHASER AGREE THAT THE UNITED NATIONS CONVENTION ON CONTRACTS FOR THE INTERNATIONAL SALE OF GOODS SHALL NOT APPLY TO SALE OF THE PRODUCTS COVERED BY THIS WARRANTY.

Rev. Date October 2015

STANLEY MASTERKEY CODE AND MASTERKEY SERVICE POLICY

I. DISTRIBUTOR MASTERKEY SERVICES

All Stanley Authorized Distributors, Aftermarket Wholesalers, and Locksmiths ("Authorized Distributors") can create, modify or extend masterkey codes for the benefit of their end user customers ('End Users") for Stanley non-patented masterkey systems; provided, however, the services must be performed in line with industry standards. With the express written permission of Stanley, select Authorized Distributors can create, modify or extend masterkey codes for the benefit of End Users for a Stanley Patented Masterkey System (pursuant to the terms and conditions of Section C below). Authorized Distributor's failure to comply with the terms of this policy could result in Stanley's termination of its Distributor Agreement as well as Stanley's pursuit of any remedies available at law.

A. END USER INFORMATION AND CODE RELEASE:

All masterkey codes (both patented and non-patented) previously generated by Stanley are available for distribution to End Users (and/or their designated Authorized Distributor, if applicable) via the End User Web Portal at http://customerservice. stanleysecuritysolutions.com/mcp/. For a hard copy of the End User Information and Code Release Form, please contact your Stanley End User Consultant. End user codes will be distributed solely to those Authorized Distributors (a) identified by the End User on a fully executed End User Information and Code Release Form received by Stanley, and (b) for the release of Stanley Patented Masterkey Codes, the Authorized Distributor is authorized by Stanley to receive and process Stanley Patented Masterkey Codes (as more fully described in Section C below.) No exceptions will be made to this policy.

B. STANLEY NON-PATENTED MASTERKEY SYSTEM

Effective September 4, 2012 Stanley will no longer require a Security Authorization Form to be signed by the End User prior to Stanley and/or its Authorized Distributor accepting core and key orders for non-patented keying systems. All valid End User communications for orders related to non-patented keying systems will be fulfilled at the End User's liability.

C. STANLEY PATENTED MASTERKEY SYSTEM

The Stanley Patented Masterkey System provides a higher level of protection against unauthorized key duplication and crossovers and, in order to maintain the quality of a Stanley Patented Masterkey System, the following terms and conditions of this policy shall apply to any and all Authorized Distributors with access to Stanley Patented Masterkey Systems. For the purpose of this policy, "Stanley Patented Product" shall mean the Stanley Best Cormax (including cores and keys), as well as any and all future product Stanley designates as patented product for the purpose of this policy. "Stanley Patented Masterkey Systems" and "Stanley Patented Masterkey Codes" shall mean the respective masterkey system or codes of any Stanley Patented Masterkey Product.

Sale of Stanley Patented Product: As further described in this C, only those Authorized Distributors meeting certain necessary qualifications and standards shall be selected by Stanley to sell Stanley Patented Product. Selection shall be at the sole discretion of Stanley and shall be evidenced in writing via the Distributor Agreement or its select addendums.

Stanley Patented Security Authorization Form: It is a responsibility of the Authorized Distributor to ensure that Stanley Patented Product does not end up in the possession of unauthorized individuals or entities. The Authorized Distributor must ensure that the End User completes a Stanley Patented Masterkey System Security Authorization Form (the "Security Authorization Form") as outlined in this Section. The Security Authorization Form designates those individuals within the End User's organization that are authorized to place orders with the Authorized Distributor for Stanley Patented Product. The Security Authorization Form must be completed and signed by the End User.

It is the Authorized Distributor's full responsibility to validate the End User's signature as identified on the Security Authorization Form prior to accepting any orders for Stanley Patented Product. In certain circumstances the Authorized Distributor selling the Stanley Patented Product will not contract directly with the End User. In these circumstances, the Authorized Distributor is required to work with its reseller to ultimately ensure that the End User submits a signed Security Authorization Form to Stanley. Stanley shall have the right to audit all Security Authorization Forms maintained by the Authorized Distributors for completeness, accuracy and compliance with this Policy.

Sale of Combinated Stanley Patented Product through Distributor: Stanley may authorize select Authorized Distributor to purchase and resell to an End User Stanley Patented Product that has been combinated by Stanley Personnel. In this instance, a Security Authorization Form must be completed and signed by the End User and provided by the Authorized Distributor to Stanley with each Stanley Patented Product order.

Stocking of Stanley Patented Product: Stanley may authorize select Authorized Distributors to purchase and stock Stanley Patented Product and have access to Stanley Patented Masterkey Codes by entering into a Stanley Patented Masterkey System Distributor Agreement Addendum (the "Authorized Stocking Distributor") As a condition to the Authorized Stocking Distributor's continued access to Stanley Patented Masterkey Codes, it must comply at all times with the Stanley Patented Key Systems Security Procedure. In addition, it is the responsibility of the Authorized Stocking Distributor to ensure that they have a completed Security Authorization Form on file for each End User that places an order with the Authorized Stocking Distributor for Stanley Patented product and that the Authorized Stocking Distributor authenticates the signature of each Stanley Patented Product order utilizing the Security Authorization Form.

October 2015

STANLEY MASTERKEY CODE AND MASTERKEY SERVICE POLICY (continued)

Stanley Patented Masterkey Code Generation: To assist in reducing the possibility of duplication within a keying system and ensure security, all Stanley Patented Masterkey Codes must be created, modified and/or extended by Stanley's masterkey personnel and/or an Authorized Stocking Distributor. The unauthorized duplication or release of Stanley Patented Masterkey Codes to non-authorized people or organizations, including, but not limited to, unauthorized distributors, wholesalers, private locksmiths, other lock manufacturers, architects, or contractors, is a violation of this policy as well as the infringement of patent rights and other intellectual property rights of Stanley. In addition to any other recourse available under law, the unauthorized release of Stanley Patented Masterkey Codes by any Authorized Stocking Distributor shall result in immediate termination.

Stanley Patented Masterkey System Exclusive Keyways: Upon request from an End User to release Stanley Patented Masterkey Codes previously generated by Stanley that are on an exclusive keyway, Stanley will send a notification to the End User reminding them that their patented codes are on an exclusive keyway. Stanley will provide a copy of this notice to the Authorized Stocking Distributor.

To assist in reducing the possibility of duplication within an End User exclusive keying system and ensure security, all exclusive Stanley Patented Masterkey Codes must be created, modified and/ or extended and recorded in Stanley's BESTCode masterkey code management tool.

Should Stanley approve an Authorized Stocking Distributor to establish a Stanley Patented Masterkey System on an exclusive keyway, the Authorized Stocking Distributor shall be required to sign a Stanley Patented Masterkey System Exclusive Keyway Addendum. To assist in reducing the possibility of duplication within a Distributor exclusive keying system and ensure security, all exclusive Stanley Patented Masterkey Codes must be created, modified and/or extended and recorded in Stanley's BESTCode masterkey code management tool

Copies of Stanley Patented Masterkey Codes: Stanley shall have a right to a copy of all Stanley Patented Masterkey Codes that have been originated, modified, extended or otherwise maintained by the Authorized Stocking Distributor in the Stanley BESTCode system in order for Stanley to be able to provide continued support either directly, or indirectly, to the End User.

II. STANLEY MASTERKEY SERVICES

A. STANLEY MASTERKEY SERVICES PROVIDED TO DISTRIBUTOR:

Stanley, upon request and at its sole discretion, may provide select masterkey services to an Authorized Distributor for both non-patented masterkey systems and Stanley Patented Masterkey Systems. In order for an Authorized Distributor to place an order for the extension of, or modification to, a masterkey system

previously created or maintained by Stanley, the End User must have selected that Authorized Distributor as its authorized designee in the End User Information & Code Release Form received by Stanley. Complete keying instructions must be given before a Stanley order can be properly acknowledged with an estimated delivery date. Stanley reserves the right to charge for the service of a customized masterkey security solution with the purchase of a Stanley product. A masterkey service charge will be assessed for each order for cylinders or cores for use in non-Stanley manufactured locks for which Stanley has an equivalent product. Stanley Patented Masterkey System products shall not be provided without the associated masterkey services being provided by Stanley. All Masterkey Services provided by Stanley shall be subject to the terms and conditions of the Stanley Masterkey Service Order Acknowledgment which shall be provided upon acceptance of the order for Masterkey Services.

B. STANLEY BESTCODE:

Stanley may, in its sole discretion, make available its BESTCode masterkey code management tool to select Authorized Distributors that meet certain training and certification requirements. If offered, BESTCode will be made available for an annual subscription fee as outlined in the Stanley pricing catalog. All codes made available to Authorized Distributors in the BESTCode system shall be subject to the BESTCode User License Agreement and will be provided in accordance with this Policy. The BESTCode masterkey code management tool is not available for use with Stanley Commercial Hardware products.

III. FORMS

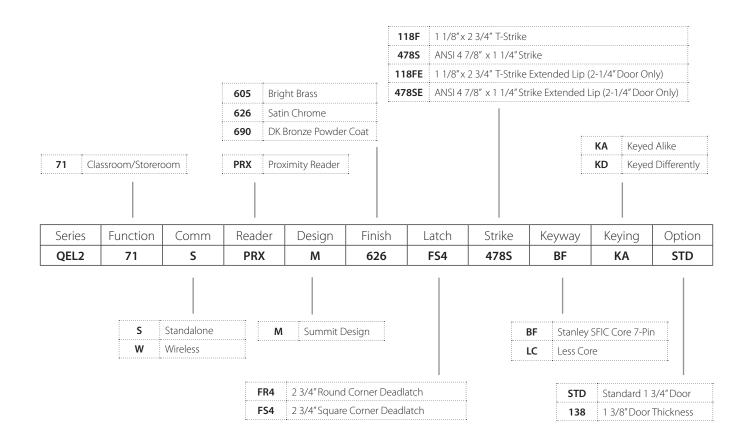
For a copy of the following forms please contact the Stanley End User Consultant.

- End User Information and Code Release Agreement
- Stanley Patented Masterkey System Distributor Agreement Addendum (Exhibit B)
- Stanley Patented Masterkey System Security Authorization Form
- Stanley Patented Key Systems Security Procedure
- Stanley Patented Masterkey System Exclusive Keyway Addendum
- Stanley Patented Masterkey System End User Specific Distributor Agreement Addendum (Exhibit D)

Stanley reserves the right to change, modify or update this Policy at any time, in its sole discretion.

October 2015

QEL200 Series | Grade 2 | Electronic Lock



Example

If you ordered: QEL271SPRXM626FS4478SBFKASTD

You would get: Standalone, Proximity Reader, Summit Design, Satin Chrome, 2 3/4" Square Corner Deadlatch, ANSI 47/8" x 1 1/4" Strike, Stanley SFIC Core 7-Pin, Keyed Alike, Standard 1-3/4" Door

Consult factory for lead times on 605 and 690 finish

QEL200 Series | Grade 2 | Electronic Lock





Model#	Firmation	Style	List Price	
Model#	Function		626	605, 690
QEL2	Standalone	М	850.00	865.00
QEL2	Wireless	М	975.00	990.00
Less Core				
LC Less Core		Deduc	t 42.00	

Gateway

Part Number	Description	List Price
QEW2-00-POE	Gateway + 3.5" Rubber Antenna + Power Over Ethernet	975.00
QEW2-00-ADC	Gateway + 3.5" Rubber Antenna + Power Over Ethernet + AC Adaptor	1005.00
QEW2-10-POE	Gateway + 3.5" Rubber Antenna + Ceiling Mount Antenna w/ Cable + Power Over Ethernet	1175.00
QEW2-10-ADC	Gateway + 3.5" Rubber Antenna + Ceiling Mount Antenna w/ Cable + AC Adaptor +Power Over Ethernet	1205.00

Site Survey Kit

Part Number	Description	List Price
QEL2-SK	QEL200 Site Survey Kit (Includes 1 Scepter and 4 Emulators)	3500.00
QEL2-SK-SC	QEL200 Survey Kit Scepter	1500.00
QEL2-SK-E	QEL200 Survey Kit Lock Emulator	500.00

QEL200 Series | Grade 2 | Electronic Lock

LATCH OPTIONS (SPECIFY FINISH)

Order # With Lock		Description	Service Part #	Price With Lock	List Price
					626, 605, 690
	FS4	2 3/4" dead latch - square corner, 3/4" throw	QEL2-FS4	NC	14.00
	FR4	2 3/4" dead latch - radius corner, 3/4" throw	QEL2-FR4	NC	14.00

STRIKE OPTIONS (SPECIFY FINISH)

Order #	Description	Service Part #	Price With Lock	List Price
With Lock				626, 605, 690
118F	1 1/8" x 2 3/4"T-Strike (Does not include screws. Screwpack 8Q00058)	QEL2-188F	NC	12.00
4785	4 7/8" x 1 1/4" ANSI Strike (Does not include screws.)	QEL2-478S	NC	14.00
Extended Lip Strike (2-1/4" Door Thickness)				
118FE	1 1/8" x 2 3/4"T-Strike	QEL2-188FE	NC	14.00
478SE	ANSI 4 7/8" x 1 1/4" Strike	QEL2-478SE	NC	14.00

GATEWAY PARTS

Description	Service Part #	List Price
Gateway AC/DC Adaptor	QEW-A	30.00
Gateway Ceiling Mount Antenna	WQD-ACMD	200.00
3.5" Rubber Antenna	QEW-R	20.00

OTHER PARTS

Part Number	Description	Qty	List Price
QEL2-K	Wireless Upgrade Kit	1	175.00
QEL2-O	Operating Cards (standalone)	Sold in pairs	12.00
QEL2-P	1 3/8" Door Adaptor Kit	Inside / Outside Door Plates	30.00
QEL2-MNT	EL Series Product Mount	1	300.00
ACS	Acces Control Server (32 Doors)	1	3124.00
QIC	Integrated Door Controler	1	1073.00

Keying Guide | Keying Options | Key Stamping

KEYING OPTIONS

Order	Description	Qty	List Price
KD	Keyed Different	1	NC
KA	Keyed Alike	1	NC
MK	Master Keyed (One Level Only)	1	16.00
CK	Construction Keyed (AKA as Protecto Keying)	1	16.00
CMK	Construction & Master Keyed	1	16.00
MAIS	Maison Keyed / Cross Keyed	1	16.00
GMK	Grand Master Keyed	1	16.00
GGMK	Great Grand Master Keyed	1	16.00

KEY STAMPING OPTIONS

Order	Description	Qty	List Price
VCK0	No bitting or keyset stamping on keys	1	NC
VCK1	Visual Key Stamping (Keys Only)	1	NC
VCK2	Special Key Stamping (Other than standard symbols)	1	6.30
VCK3	Visual Key Control (Cylinder Face Only - Levers and Deadbolts)	1	6.30
VCK4	Visual Key Control (Keys & Cylinder Face)	1	11.00
DND	Keys stamped with "Do Not Duplicate"	1	NC
CKC2	Concealed Key Control (Cylinders & VKC Keys)	1	11.00
CKC3	Concealed Key Control (Cylinders Only)	1	11.00

- Maximum Characters: Keys - 6

Cylinder Face - 4 CKC Cylinders - 6

Keying Guide | Key Blanks

KEY BLANKS (SOLD IN QUANTITIES OF 50)

Description	Each	Service Part #	List Price
6-PIN KEY BLANKS			
Kwikset KW 6-Pin Blank (STANLEY Bow, Embossed One Side)	1	6AQ1KW16	2.30
Weiser WE 6-Pin Blank (STANLEY Bow, Embossed One Side)	1	6AQ1WE16	2.30
Schlage SC 6-Pin Blank (STANLEY Bow, Embossed One Side)	1	6AQ1SC16	2.30
Sargent LA 6-Pin Blank (Ilco Standard Bow)	1	6AQ1LA16	2.30
Yale GA 6-Pin Blank (Ilco Standard Bow)	1	6AQ1GA16	2.30
STANLEY BF 6-Pin Blank (Ilco Bow, Do Not Duplicate)	1	6AQ1BF16DND	2.30
Kwikset KW 6-Pin Blank (STANLEY Bow, Embossed One Side, Do Not Duplicate)	1	6AQ1KW16DND	2.30
Weiser WE 6-Pin Blank (STANLEY Bow, Embossed One Side, Do Not Duplicate)	1	6AQ1WE16DND	2.30
Schlage SC 6-Pin Blank (STANLEY Bow, Embossed One Side, Do Not Duplicate)	1	6AQ1SC16DND	2.30
5-PIN KEY BLANKS			
Kwikset KW 5-Pin Blank (STANLEY Bow, Embossed One Side)	1	6AQ1KW15	2.30
Kwikset KW 5-Pin Blank for QDB288 Control Cylinder	1	6AQ2KW15	2.30
Weiser WE 5-Pin Blank (STANLEY Bow, Embossed One Side)	1	6AQ1WE15	2.30
Schlage SC 5-Pin Blank (STANLEY Bow, Embossed One Side)	1	6AQ1SC15	2.30
Kwikset KW 5-Pin Blank (STANLEY Bow, Embossed One Side, Do Not Duplicate)	1	6AQ1KW15DND	2.30
Weiser WE 5-Pin Blank (STANLEY Bow, Embossed One Side, Do Not Duplicate)	1	6AQ1WE15DND	2.30
Schlage SC 5-Pin Blank (STANLEY Bow, Embossed One Side, Do Not Duplicate)	1	6AQ1SC15DND	2.30

^{*} Key blanks sold in quantities of 50.

Keying Guide | Cut Keys

CUT KEYS

Description	Qty	Part #	List Price
6-PIN CUT KEYS			
STANLEY BF 6-Pin Cut Key (STANLEY Bow, Embossed One Side)	1	6AQ1BF26	5.60
STANLEY BF 6-Pin Cut Key (STANLEY Bow, Embossed One Side, Master Key)	1	6AQ3BF26	5.60
Kwikset KW 6-Pin Cut Key (STANLEY Bow, Embossed One Side)	1	6AQ1KW26	5.60
Kwikset KW 6-Pin Cut Key (STANLEY Bow, Embossed One Side, Master Key)	1	6AQ3KW26	5.60
Weiser WE 6-Pin Cut Key (STANLEY Bow, Embossed One Side)	1	6AQ1WE26	5.60
Weiser WE 6-Pin Cut Key (STANLEY Bow, Embossed One Side, Master Key)	1	6AQ3WE26	5.60
Schlage SC 6-Pin Cut Key (STANLEY Bow, Embossed One Side)	1	6AQ1SC26	5.60
Schlage SC 6-Pin Cut Key (STANLEY Bow, Embossed One Side, Master Key)	1	6AQ3SC26	5.60
Sargent LA 6-Pin Cut Key (Ilco Standard Bow)	1	6AQ1LA26	5.60
Sargent LA 6-Pin Cut Key (Ilco Standard Bow, Master Key)	1	6AQ3LA26	5.60
Yale GA 6-Pin Cut Key (Ilco Standard Bow)	1	6AQ1GA26	5.60
Yale GA 6-Pin Cut Key (Ilco Standard Bow, Master Key)	1	6AQ3GA26	5.60
STANLEY BF 6-Pin Cut Key (STANLEY Bow, Embossed One Side, Do Not Duplicate)	1	6AQ1BF26DND	5.60
Kwikset KW 6-Pin Cut Key (STANLEY Bow, Embossed One Side, Do Not Duplicate)	1	6AQ1KW26DND	5.60
Weiser WE 6-Pin Cut Key (STANLEY Bow, Embossed One Side, Do Not Duplicate)	1	6AQ1WE26DND	5.60
Schlage SC 6-Pin Cut Key (STANLEY Bow, Embossed One Side, Do Not Duplicate)	1	6AQ1SC26DND	5.60
5-PIN CUT KEYS			
Kwikset KW 5-Pin Cut Key (STANLEY Bow, Embossed One Side)	1	6AQ1KW25	5.60
Kwikset KW 5-Pin Cut Key (STANLEY Bow, Embossed One Side, Master Key)	1	6AQ3KW25	5.60
Kwikset KW 5-Pin Cut Key for QDB288 Control Cylinder	1	6AQ2KW25	5.60
Weiser WE 5-Pin Cut Key (STANLEY Bow, Embossed One Side)	1	6AQ1WE25	5.60
Weiser WE 5-Pin Cut Key (STANLEY Bow, Embossed One Side, Master Key)	1	6AQ3WE25	5.60
Schlage SC 5-Pin Cut Key (STANLEY Bow, Embossed One Side)	1	6AQ1SC25	5.60
Schlage SC 5-Pin Cut Key (STANLEY Bow, Embossed One Side, Master Key)	1	6AQ3SC25	5.60

^{*} All cut keys require specification of keyway and key combination.

^{*} When being ordered separate from product Master Keys, Top Level Masters, and Do Not Duplicate Keys require Signature Authority.

^{*} Builder key orders get 10 builder keys at no charge.

^{*} Master key orders get 1 master key at no charge.

Keying Guide | Key Blanks

Uncombinated Cores (SFIC)

	How To Order							
7CS	7	A	1	626				
Core Type	Lock Body	Keyway	Combinating Code	Finish	Price			
7CS - SFIC	6 - 6-pin 7 – 7-pin	Designate specific keyway (A, D, E, etc.)	1 - Uncombinated	626 – Satin Chrome 606 – Bright Brass 613 – Oil Rubbed Bronze	\$27.00			

Combinated Cores (SFIC)

How To Order - SFIC Cores								
6CS	6CS 7 BF 2 626							
Core Type	Lock Body	Keyway	Combinating Code	Finish	List Price			
6CS - SFIC	6- 6-pin 7 - 7-pin	BF - BEST F	2 - Combinated	605 626 690	Combinated \$43.00			

6-7 PIN SFIC Key Blanks

How To Order						
7AS	1	Α	1			
Series	Key Type	Keyway	Cut Code	Key Stamp	Price	
7AS - Standard	1 - Blank	Designate specific keyway (A, D, E, etc.)		KS915 x KS800 – " DUPLICATION PROHIBITED" with stars on Front and a blank back - Standard		

NOTES:

Consult factory for lead times.

Cylinder Guide

Key-in-Lever and Deadbolt Cylinders

How To Order										
6EQ	6EQ D 6		BF	2	626	QDB180	СС			
Cylinder Type	Cylinder Type	Lock Body	Keyway	Combinating Code	Finish	Tailpiece	Options			
6EQ - Standard Cylinder	L – Key in Lever D – Deadbolt		BF – BEST F KW – Kwikset WE – Weiser SC – Schlage C GA – Yale LA – Sargent	2 – Combinated 5 – Zero Bitted	605 613 619 625 626 630	Must specify Series/ Function	CC - Constuction			

Keyway	Price with Lock	Service Part List Price
BF - BEST F		
KW - Kwikset	NC	\$21.00
WE - Weiser	INC	\$21.00
SC - Schlage C		
GA - Yale	NC	\$47.00
LA - Sargent	INC	\$47.00

Mortise and Rim Cylinders

	How To Order									
6EQ	М	6	KW	2	626	E	118	СС		
Cylinder Type	Cylinder Type	Lock Body	Keyway	Combinating Code	Finish	Cam	Length	Options		
6EQ - Standard Cylinder	M – Mortise R – Rim	5 - 5-pin 6 – 6-pin	KW – Kwikset WE – Weiser SC – Schlage C GA – Yale LA – Sargent	2 – Combinated 5 – Zero Bitted	605 613 619 625 626 630	For Mortise Cylinders: M – Cloverleaf Cam E – Straight Cam A – Adams Rite Cam	118 – 1-1/8" 138 – 1-3/8"	CC - Constuction		

Keyway	Price with Lock	Service Part List Price
KW - Kwikset		
WE - Weiser		
SC - Schlage C	NC	\$49.00
GA - Yale		
LA - Sargent		

NOTES:

M-Cloverleaf Cam 1-1/8'' is standard for QMS/QME/QML mortise locks. 1-3/8'' is available for thick doors. E-Straight Cam 1-1/8'' is standard for QED exit devices and QET trims that use mortise cylinders. Refer to BEST Cylinders (1E) when SFIC mortise cylinders are required.

For all cylinders, consult factory for lead times.

Cylinder Guide | Parts

CYLINDER PARTS

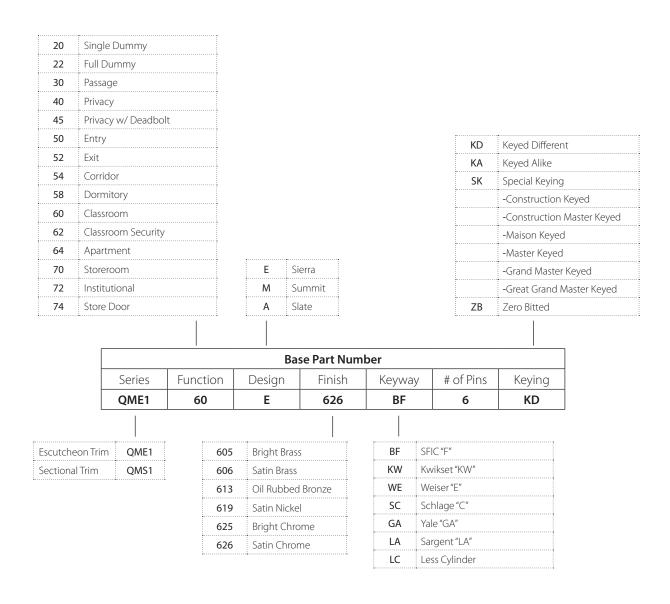
	Description	Series	Service Part #	List Price
	Cylinder Locking Pin	All	8Q00209	1.00
	Cylinder Locking Cap	All	8Q00210	1.60
O TO MAN TO TO	Cylinder Locking Spring	All	8Q00211	1.00
	Tailpiece QCL1 50/QCL1 70 - Entry/Storeroom	QCL100	8Q00069	2.30
	Tailpiece QCL160 - Classroom (all keyways except KW)	QCL100	8Q00070	2.30
	Tailpiece QCL160 - Classroom (KW keyway only)	QCL100	8Q00071	2.30
AP	Cylinder Plug Holder QCL100 Series	QCL100	8Q00065	1.60
	Tailpiece QCL250/QCL270/QCl250 - Entry/Storeroom/ Interconnect	QCL200/ QCI200	8Q00072	2.30
	Tailpiece QCL260 - Classroom	QCL200	8Q00074	2.30
	SFIC Tailpiece QCL200 Series	QCL200	8Q00302	2.20
	Cylinder Plug Holder QCL200 Series	QCL200	8Q00066	1.60
	Tailpiece QCI200 Series Interconnect Deadbolt	QCI200	8Q00076	2.30

Cylinder Guide | Parts

CYLINDER PARTS (CONTINUED)

	Description	Series	Service Part #	List Price
	Tailpiece QTL200/QRT300 Series	QTL200/QRT300	8Q00073	2.30
	Cylinder Plug Holder for QTL200 Series - Summit Style	QTL200	8Q00067	1.80
	Cylinder Plug Holder for QTL200 Series - Sierra Style	QTL200	8Q00068	1.80
	Tailpiece QDB100/QDB200 Series Single Cylinder	QDB100/QDB200	8Q00083	2.30
	Tailpiece QDB100/QDB200 Series Double Cylinder (QTY 2)	QDB100/QDB200	8Q00085	2.30
0	Thick door kit - Tailpiece for QDB100/QDB200 Series Single Cylinder (1-3/4" - 2-1/4")	QDB100/QDB200	8Q00084	2.30
	Cylinder Screw QDB100/QDB200 Series	QDB100/QDB200	8Q00086	2.30
	Standard Cam for Mortise Cylinder	Mortise Cylinders	8Q00119	4.20
Chilling Chi	Cam Mounting Screws for Mortise Cylinders (QTY 2)	Mortise Cylinders	8Q00118	1.30
STITUTE OF THE STATE OF THE STA	Rim Cylinder Tailpiece	RimCylinders	8Q00140	2.30
- Imm	Rim Cylinder Tailpiece For Thick Doors	RimCylinders	8Q00480	2.30
	Cloverleaf Mortise Cam for QME/QMS/QML	QME, QMS, QML	8Q01084	1.60
	Adams Rite Cam		8Q00571	1.60

QMS/QME100 Series | Grade 1 | Heavy Duty Mortise Locks



Example

If you ordered: QME160 E626 BF6 KD

You would get: Grade 1 Classroom Mortise Lock, Sierra Lever Escutcheon Trim, Satin Chrome, SFIC "F" Keyway, Keyed Different.

QMS/QME100 Series | Grade 1 | Heavy Duty Mortise Locks

Sierra (E)

Available in: 605, 606, 613, 619, 625, 626

Summit (M)

Available in: 605, 606, 613, 619, 625, 626









Model/Series	lodel/Series Functions		Culindon	CasaOtry	List Price		
Model/Series	Functions	Style	Cylinders	CaseQty	626	605, 606, 613, 619, 625	
QMS120	Single Dummy	E/M/A		4	133.00	148.00	
QMS122	Full Dummy	E/M/A		4	266.00	281.00	
QMS130	Passage	E/M/A		4	407.00	422.00	
QMS140	Privacy	E/M/A		4	412.00	427.00	
QMS145	Privacy w/ Dead bolt	E/M/A		4	436.00	452.00	
QMS150	Entry	E/M/A	Sgl	4	478.00	493.00	
QMS152	Exit	E/M/A	Sgl	4	478.00	493.00	
QMS154	Corridor	E/M/A	Sgl	4	478.00	493.00	
QMS158	Dormitory	E/M/A	Dbl	4	524.00	539.00	
QMS160	Classroom	E/M/A	Sgl	4	478.00	493.00	
QMS162	Classroom Security	E/M/A	Dbl	4	524.00	539.00	
QMS164	Apartment	E/M/A	Dbl	4	524.00	539.00	
QMS170	Storeroom	E/M/A	Sgl	4	478.00	493.00	
QMS172	Institutional	E/M/A	Dbl	4	524.00	539.00	
QMS174	Store Door	E/M/A	Dbl	4	524.00	539.00	

	Less Cylinder	List Price	
LC	Less Cylinder	Deduct 47.00	

NOTES:

Consult factory for lead times on 605, 606 & 625 finishes.

Prices include standard cylinders. Reference cylinder options for complete listing.

QMS/QME100 Series | Grade 1 | Heavy Duty Mortise Locks



Model/Series	Functions	Style	Cylinders	Case Qty	List Price		
Model/Series	runctions	Style	Cyllilders	Case Qty	626	605, 606, 613, 619, 625	
QME120	Single Dummy	E/M/A		4	164.00	178.00	
QME122	Full Dummy	E/M/A		4	326.00	341.00	
QME130	Passage	E/M/A		4	464.00	479.00	
QME140	Privacy	E/M/A		4	468.00	482.00	
QME145	Privacy w/ Dead bolt	E/M/A		4	493.00	508.00	
QME150	Entry	E/M/A	Sgl	4	533.00	548.00	
QME152	Exit	E/M/A	Sgl	4	533.00	548.00	
QME154	Corridor	E/M/A	Sgl	4	533.00	548.00	
QME158	Dormitory	E/M/A	Dbl	4	578.00	592.00	
QME160	Classroom	E/M/A	Sgl	4	533.00	548.00	
QME162	Classroom Security	E/M/A	Dbl	4	578.00	592.00	
QME164	Apartment	E/M/A	Dbl	4	578.00	592.00	
QME170	Storeroom	E/M/A	Sgl	4	533.00	548.00	
QME172	Institutional	E/M/A	Dbl	4	578.00	592.00	
QME174	Store Door	E/M/A	Dbl	4	578.00	592.00	

	Less Cylinder	List Price
LC	Less Cylinder	Deduct 47.00

NOTES:

Consult factory for lead times on 605, 606 & 625 finishes.

Prices include standard cylinders. Reference cylinder options for complete listing.

QMS/QME100 Series | Grade 1 | Heavy Duty Mortise Locks

CYLINDER RING CHART - ESCUTCHEON TRIMS

Mode	el#	Door Thick- ness	Cylin- der Length	Guard Dimen- sion	Part Number	Qty*	List Price Single	Mod	el#	Door Thick- ness	Cylin- der Length	Guard Dimen- sion	Part Num- ber	Qty*	List Price Double
			1″		-						1″	-			
			1-1/8"		-						1-1/8"	N/A			
		1-3/4"	1-1/4"		-					1-3/4"	1-1/4"	N/A			
			1-3/8"	1/2"	8Q01086	1	22.00				1-3/8"	1/2″	8Q01086	1	22.00
			1-1/2"	1/2"	8Q01086	1	22.00				1-1/2"	5/8"	8Q01087	1	26.00
			1"		N/A						1″		N/A		
Escutcheon	QME150, QME152,		1-1/8"		-			Escutcheon Double Cylinder	QME158, QME162,		1-1/8"		-		
Single	QME154,	, 2"	1-1/4"		-				QME164, QME172, QME174	2"	1-1/4"		N/A		
Cylinder	QME160, QME170		1-3/8"		-						1-3/8"		N/A		
			1-1/2"	1/2"	8Q01086	1	22.00				1-1/2"	1/2"	8Q01086	1	22.00
			1"		N/A		-				1″		N/A		
			1-1/8"		N/A						1-1/8"	-1/8" N/A			
		2-1/4"	1-1/4"		-		-			2-1/4"	1-1/4"		-		
			1-3/8"		-						1-3/8"		-		
			1-1/2"		-	•					1-1/2"		N/A		

NOTES:

CYLINDER RING CHART - SECTIONAL TRIMS

Mod	el#	Door Thick- ness	Cylin- der Length	Guard Dimen- sion	Part Num- ber	Qty*	List Price Single	Mod	el#	Door Thick- ness	Cylin- der Length	Guard Dimen- sion	Part Num- ber	Qty*	List Price Double						
			1″		-					1-3/4"	1″										
			1-1/8"		-						1-1/8"	1/16"	8Q01088	1	14.00						
		1-3/4"	1-1/4"		-						1-1/4"	3/16"	8Q01089	1	18.00						
			1-3/8"	3/16"	8Q01089	1	18.00				1-3/8"	5/16"	8Q01090	1	22.00						
			1-1/2"	5/16"	8Q01090	1	22.00				1-1/2"	7/16"	8Q01091	1	26.00						
			1″		N/A						1″		N/A								
Sectional	QMS150, QMS152,		1-1/8"		-			Sectional	QMS158, QMS162,		1-1/8"		-								
Single	QMS154,	2"	1-1/4"		-			Double Cylinder	QMS164,	2"	1-1/4"	1/16"	8Q01088	1	14.00						
Cylinder	QMS160, QMS170		1-3/8"		-				QMS172, QMS174		1-3/8"	3/16"	8Q01089	1	18.00						
			1-1/2"	1/16"	8Q01088	1	14.00				1-1/2"	5/16"	8Q01090	1	22.00						
									1″		N/A						1″		N/A		
			1-1/8"		N/A						1-1/8"		N/A								
		2-1/4"	1-1/4"		-					2-1/4"	1-1/4"		-								
			1-3/8"		-						1-3/8"	1/16"	8Q01088	1	14.00						
			1-1/2"		-						1-1/2"	3/16"	8Q01089	1	18.00						

NOTES:

[&]quot;-" Additional cylinder spacers not required.

[&]quot;N/A" Cylinder length not compatible with door thickness.

[&]quot;-" Additional cylinder spacers not required.

[&]quot;N/A" Cylinder length not compatible with door thickness.

QMS/QME100 Series | Grade 1 | Heavy Duty Mortise Locks

DNAL TRIM KITS (SPECIFY FINISH WHEN ORDERING)

Sectional trim kits include interior and exterior trims, screw pack for trim installation and strike dust box. Trim kits are shipped in the standard mortise packaging allowing mortise cases to be configured for a complete lock.

	Tr	im Description		Order		Master	List	Price	
Model #	Exterior (Secure)	Interior	Lever Style	Part #	Qty	Carton	626	603, 606, 613, 625, 626	
QMS130	Lover	Lever	Е	8Q01093					
QWISTSU	Lever	Level	М	8Q01094					
QMS 140	Lever, emergency access plate	Lever,	E	8Q01066					
QMS 145		turnpiece	М	8Q01067					
QMS150			F	0001073					
QMS 160	Lever, cylinder collar	Lever	E	8Q01072					
QMS 170			М	8Q01073					
QMS152	Lever,	Lever, cylinder	Lover turnning	E	8Q01070	1	4	258.00	268.00
QMS 154	collar	Lever, turnpiece	М	8Q01071					
QMS158									
QMS 162			E	8Q01068					
QMS 164	Lever, cylinder, collar	Lever, cylinder, collar							
QMS 172			M	8Q01069					
QMS 174			IVI	0QU1009					
ALL	(Includes standard	linder collar kit d cylinder guard, w nd gap washer)	ave washer	8Q01016	1	1	31.00	37.00	
ALL		npiece assembly screw pack 8Q010	30)	8Q01014	1	1	36.00	41.00	

QMS/QME100 Series | Grade 1 | Heavy Duty Mortise Locks

ON TRIM KITS (SPECIFY FINISH WHEN ORDERING)

Escutcheon trim kits include interior and exterior trims, screw pack for trim installation and strike dust box. Trim kits are shipped in the standard mortise packaging allowing mortise cases to be configured for a complete lock.

	Trim D	escription		Order		Master	List I	
Model #	Exterior (Secure)	Interior	Lever Style	Part #	Qty	Carton	626	605,606,613, 619,625
OME130	1	1	Е	8Q01074				
QME130	Lever	Lever	М	8Q01075				
QME140			E	8Q01076				
QME145	Lever, Emergency Access Hole	Lever, Turnpiece	М	8Q01077				
QME150			E	8Q01082				
QME160	Lever, Cylinder	Lever	M	8Q01083				
QME170	Hole	Level	IVI	6Q01065				
QME152	Lever, Cylinder		E	8Q01080	1	4	326.00	326.00
QME154	Hole	Turnpiece	M	8Q01081				
QME158			E	8Q01078				
QME162				5Q01076				
QME164	Lever, Cylinder Hole	Cylinder Cylinder						
QME172			M	8Q01079				
QME174								

QMS/QME100 Series | Grade 1 | Heavy Duty Mortise Locks

MORTISE CASE KITS

Mortise case kits include case, instruction sheets & template, and case mounting screws.

Model #	Case Description		Order Part #	QTY	List Price
QMS/QME130	F1	Passage	8Q01059	1	129.00
QMS/QME140	F22	Privacy	8Q01054	1	135.00
QMS/QME145	F19	Privacy with Deadbolt	8Q01061		
QMS/QME150	F4	Entry	8Q01058		
QMS/QME152	F13	Exit	8Q01063		
QMS/QME154	F20	Corridor	8Q01060		
QMS/QME158	F11	Dormitory	8Q01064		
QMS/QME160	F5	Classroom	8Q01057	1	156.00
QMS/QME162	F32	Classroom Security	8Q01052		
QMS/QME164	F9	Apartment	8Q01055		
QMS/QME170	F7	Storeroom	8Q01056		
QMS/QME172	F30	Institutional	8Q01053		
QMS/QME174	F14	Store Door	8Q01062		

ARMOR FRONT KITS (SPECIFY FINISH WHEN ORDERING)

Armor front kits include a finished armor front and installation screws.

Model #			Description		Order Part #	Qty	List Price
model "	Latch	Deadbolt	Auxiliary	Toggle	Oraci raicii	4.9	2.5011160
QMS/QME120					8Q01040		
QMS/QME130	х				9001022		14.00
QMS/QME140	x				8Q01033 8Q01043		
QMS/QME145						- - 1	
QMS/QME152	x						
QMS/QME174							
QMS/QME150	х		х	х	8Q01042		
QMS/QME154				,	9001022		14.00
QMS/QME158	X	X		X	8Q01032		
QMS/QME160							
QMS/QME162					8Q01031		
QMS/QME164	x		x				
QMS/QME170							
QMS/QME172							

QMS/QME100 Series | Grade 1 | Heavy Duty Mortise Locks

STRIKE KITS (SPECIFY FINISH WHEN ORDERING)

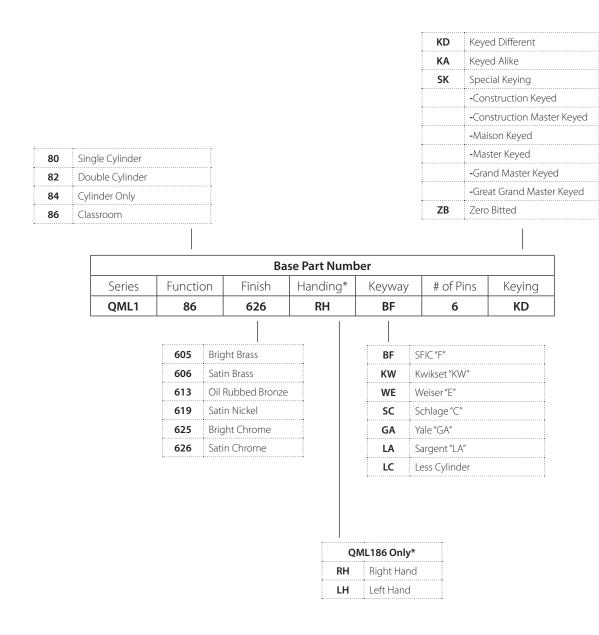
Strike kits include finished strike and installation screws.

Model #	Strike Description	Order Part #	Qty	List Price
QMS/QME130				
QMS/QME140				
QMS/QME150	Strike for locks with latch bolt only or latch bolt with auxiliary.			
QMS/QME160		9001035		
QMS/QME162		8Q01035		
QMS/QME164				
QMS/QME170			1	13.00
QMS/QME172				
QMS/QME145				
QMS/QME152				
QMS/QME154	Strike for locks with latch bolt with dead bolt.	8Q01036		
QMS/QME158				
QMS/QME174				
ALL	Strike dust box, black plastic	8Q01045	1	5.70

SCREW PACKS AND OTHER PARTS

Part Description	Order Part #	QTY	List Price
Mortise case front bracket (bracket that connects armor front to lock case)	8Q01028	1	12.00
Screw pack - Trim only. Specify finish. (2 - M4x0.7 x 35mm flat head machine screws)	8Q01029	1	5.40
Screw pack - Turnpiece / Sectional Emergency Plate. Specify finish. (2 - M4 x 19mm flat head machine screws and 2 - #8-32 x 3/4" flat head wood screws)	8Q01030	1	5.40
Sectional Thick Door Kit - interior lever assembly for 2" - 2-1/4" doors	8Q01044	1	28.00
Spanner wrench for sectional lever installation	8Q01046	1	5.40
Screw pack - Armor Front. Specify finish. (2 - 0.7 x 5mm flat head machine screws)	8Q01047	1	4.80
Screw pack - Mortise Case.	8Q01048	1	5.40
Screw pack - Escutcheon Trims (for installation of trims, armor front and strike). Specify finish. (2 - M4 x 0.7 x 35mm flat head machine screws; 2 - #12 x 3/4" dual purpose screws; 2 - M4 x 0.7 x 5mm flat head machine screws)	8Q01049	1	12.00
Screw pack - Sectional Trims (for installation of trims, armor front and strike). Specify finish. (2 - M4 x 0.7 x 35mm flat head machine screws; 2 - #12 x 3/4" dual purpose screws; 2 - M4 x 0.7 x 5mm flat head machine screws; 2 - #8-32 x 3/4" flat head wood screws; 2 - M4 x 19mm flat head machine screws; 1 /8" allen wrench)	8Q01050	1	14.00
Mortise cam - Cloverleaf (All STANLEY Commercial Hardware Mortise Locks & Deadlocks)	8Q01084	1	1.60

QML100 Series | Grade 1 | Heavy Duty Mortise Locks



Example

If you ordered: QML186 626 RH BF6 KD

You would get: Grade 1 Classroom Mortise Lock, Satin Chrome, Right-Hand, SFIC "F" Keyway, Keyed Different.

NOTES:

*Classroom function requires handed cylinder turn. Specify handing when ordering.

QML100 Series | Grade 1 | Heavy Duty Mortise Locks

QML 180



Madal/Carios	Functions	Case Qty	List Price			
Model/Series	runctions		626	605, 606, 613, 619, 625		
QML180	Single Cylinder	10	231.00	241.00		
QML182	Double Cylinder	10	260.00	270.00		
QML184	Cylinder Only	10	195.00	195.00		
QML186*	Classroom	10	236.00	245.00		

NOTES:

^{*}QML100 are special order, consult factory for lead times.

^{*}Classroom function requires handed cylinder turn. Specify handing when ordering. Prices include standard cylinders. Reference cylinder options for complete listing.

QML100 Series | Grade 1 | Heavy Duty Mortise Locks

MORTISE DEADLOCK KITS

Mortise deadlock kits include case, instruction sheets & template, and case mounting screws.

Model #	Description	Order Part #	Qty	List Price
ALL QML	Mortise deadlock case	8Q01051	1	122.00

ARMOR FRONT KITS (SPECIFY FINISH WHEN ORDERING)

Model #	Description	Order Part #	Qty	List Price
ALL QML	Mortise deadlock armor front	8Q01039	1	9.30

STRIKE KITS (SPECIFY FINISH WHEN ORDERING)

Strike kits include finished strike and installation screws.

Model #	Description	Order Part #	Qty	List Price
ALL QML	Mortise deadlock strike	8Q01034	1	8.30
ALL QML	Deadlock strike dust box, black plastic	8Q01085	1	5.20

DEADLOCK TRIM KITS (SPECIFY FINISH WHEN ORDERING)

			List Price	
Description	OrderPart #		626	605, 606, 613, 619, 625
Cylinder guard kit (Includes standard cylinder guard, wave washer and gap washer)	8Q01016	1	31.00	37.00
Turnpiece assembly (Requires screw pack 8Q01030)	8Q01014	1	36.00	41.00

MISC.

Model #	Description	Order Part #	Qty	List Price
QML 186	Left hand mortise cylinder thumbturn	8Q01005	1	46.00
QML 186	Right hand mortise cylinder thumbturn	8Q01006	1	46.00

QCL100 Series | Grade 1 | Heavy Duty Cylindrical Locks

20	Single Dumm	У		ADD	ED FUN	CTIONS						
30	Passage			92	Elec	tronically Locked	(fail safe)					
35	Communicati	ng		93	Elec	tronically Locked	SFIC (fail safe)					
40	Privacy			94	Elec	tronically Unlock	ed (fail secure)					
50	Entry/Office			95	Elec	tronically Unlock	ed SFIC (fail sec	cure)				
51	Entry/Office S	FIC										
54	Corridor											
55 Corridor SFIC							BF	BEST"F"				
60	Classroom							KW	Kwikset "KW"			
61	Classroom SFI	C			605	Bright Brass		WE	Weiser "E"			
68	Classroom Sec	curity			613	Oil Rubbed Br	onze	SC	Schlage "C"			
69	Classroom Sec	curity SFIC			619	Satin Nickel		GA	Yale "GA"			
70	Storeroom				625	Bright Chrome	,	LA	Sargent "LA"		24V	24 Volt AC/DC
71	Storeroom SFI	C			626	Satin Chrome		LC	Less Cylinder		12V	12 Volt AC/DC
	I			se Part N	umbor					Addition	ol Option	
Series	Function	Design	Finish		Stri	ke Keyway	# Of Pins	Keying	Hurricane	Power	Reque	
Jenes	Tariction	Design	1 11 11 31 1	Lateri	3011	ike Theyway	" 0111113	l Keyinig	Compliant	1 0 0 0 0 1	To Exi	
QCL1	70	E	626	S4	478	S BF	6	KA	Н	_	_	_
						'	•	·				
	E Si											
		orro			470	A NICL 47/" v	11/" C+rilco			625	Briaht Ch	rome
		erra			478					625	Bright Ch	rome
	M St	ımmit			118	BF ANSI 11/8" x				625	Bright Ch	rome
	M St	····· i				BF ANSI 11/8" x				625	Bright Ch	rome
	M St	ımmit			118	BF ANSI 11/8" x				625	Bright Ch	rome
	M St	ımmit	QCL1 L	ATCH TABLI	118 NC	BF ANSI 11/8" x		KD	Keyed Different	625	Bright Ch	rome
	M St	ımmit	QCL1 L FR4	ATCH TABLI Radius 2-3	118 NC	BF ANSI 11/6" x PS No Strike		KD KA	Keyed Different Keyed Alike	625	Bright Ch	rome
	M St	ımmit	·	•	118 NC = /4 with 3,	ANSI 11/8" x S No Strike /4 throw		KA		625	Bright Ch	rome
	M St	ımmit	FR4	Radius 2-3	118 NC = /4 with 3,	ANSI 11/8" x S No Strike /4 throw		KA SK	Keyed Alike		Bright Ch	rome
	M St	ımmit	FR4 FS4	Radius 2-3. Square 2-3	118 NC 	ANSI 11/8" x S No Strike /4 throw		KA SK	Keyed Alike Special Keying	ed	Bright Ch	rome
	M St	ımmit	FR4 FS4 NOL	Radius 2-3 Square 2-3 No Latch	118 NC = /4 with 3, /4 with 3	ANSI 11/8" x S No Strike /4 throw		KA SK	Keyed Alike Special Keying -Construction Key	ed	Bright Ch	rome
	M St	ımmit	FR4 FS4 NOL R4	Radius 2-3. Square 2-3 No Latch Radius 2-3.	118 NC E /4 with 3, /4 with 3	ANSI 11/8" x S No Strike /4 throw		KA SK	Keyed Alike Special Keying -Construction Key -Construction Mas	ed	Bright Ch	rome
	M St	ımmit	FR4 FS4 NOL R4 R8	Radius 2-3. Square 2-3 No Latch Radius 2-3. Radius 2-3.	118 NC E /4 with 3, /4 with 3	ANSI 11/8" x S No Strike /4 throw		KA SK	Keyed Alike Special Keying -Construction Key -Construction Mas -Maison Keyed	ed ster Keyed	Bright Ch	rome
	M St	ımmit	FR4 FS4 NOL R4 R8 S4	Radius 2-3 Square 2-3 No Latch Radius 2-3 Radius 2-3 Square 2-3	118 NC NC 14 with 3, /4 with 3	ANSI 11/8" x S No Strike /4 throw		KA SK	Keyed Alike Special Keying -Construction Key -Construction Mas -Maison Keyed -Master Keyed	ed ster Keyed	Bright Ch	rome

Example

If you ordered: QCL170 E626 S4 478S BF6 KA H

You would get: Grade 1 Hurricane Compliant Cylindrical Storeroom Lock, Sierra Lock, Satin Chrome, $2 \frac{3}{4}$ " Deadlatch Square, ANSI $4\frac{7}{8}$ " x $1\frac{1}{4}$ " Strike, Standard "F" Keyway, Keyed Alike.

QCL100 Series | Grade 1 | Heavy Duty Cylindrical Locks

Sierra (E) Available in: 605, 613, 619, 625, 626

Available in: 605, 613, 619, 625, 626 Privacy Split Available in: 626x625*

Slate (A)

Available in: 605, 613, 619, 625, 626 Privacy Split Available in: 626x625*



Privacy Split Available in: 626x625*



Summit (M)



NA I - I /C	Franchisms	Ctl.	C Ot	List	Price
Model/Series	Functions	Style	Case Qty	626	605, 613, 619, 625
QCL120	Half Dummy	E/M/A	12	118.00	123.00
QCL130	Passage	E/M/A	6	231.00	241.00
QCL135	Communicating	E/M/A	6	261.00	271.00
QCL140*	Privacy	E/M/A	6	279.00	289.00
QCL150	Entrance/Office	E/M/A	6	319.00	329.00
QCL151	Entrance/Office SFIC	E/M/A	6	362.00	372.00
QCL154	Corridor	E/M/A	6	319.00	329.00
QCL155	Corridor SFIC	E/M/A	6	362.00	372.00
QCL160	Classroom	E/M/A	6	319.00	329.00
QCL161	Classroom SFIC	E/M/A	6	362.00	372.00
QCL168	Classroom Security	E/M/A	6	345.00	355.00
QCL169	Classroom Security SFIC	E/M/A	6	388.00	398.00
QCL170	Storeroom	E/M/A	6	319.00	329.00
QCL171	Storeroom SFIC	E/M/A	6	362.00	372.00

	Options	Add
Н	Hurricane Compliant	5.00

NOTES:

^{*} Privacy split finishes are priced at the highest finish price.

QCL100 Series | Grade 1 | Heavy Duty Cylindrical Locks

ELECTRIFIED OPTIONS (CONSULT FACTORY FOR LEAD TIMES)



Model #	Description	List I	Price
Model #	Description	626	605/613/625
QCL192	Electronically locked (fail safe). Outside lever continuously locked electrically. Unlocked by key outside, by switch, or by power failure. Inside always free for	653.00	664.00
QCL193 (SFIC)	immediate egress.	702.00	714.00
QCL194	Electronically unlocked (fail secure). Outside lever continuously locked until	653.00	664.00
QCL195(SFIC)	unlocked by key or electric current. Inside always free for immediate egress.	702.00	714.00
QCL170X	Request to exit. Switch monitors inside lever rotation. Incorporates into alarm	608.00	621.00
QCL171X(SFIC)	systems or in conjunction with an electromagnet.	659.00	671.00
QCL192X	Electronically locked (fail safe) with request to exit. Outside lever continuously locked electrically. Unlocked by key outside, by switch, or by power failure.	893.00	905.00
QCL193 X(SCFIC)	Inside always free for immediate egress. Ability to tie into alarm systems.	942.00	955.00
QCL194X	Electronically unlocked (fail secure) with request to exit. Outside lever	893.00	905.00
QCL195 X(SCFIC)	continuously locked until unlocked by key or electric current. Inside always free for immediate egress. Ability to tie into alarm systems.	942.00	955.00
8Q00314	Fail Safe / Fail Secure 24VDC Power Supply	790.00	790.00

Electrified Product Specifications

- Consult Factory for lead times.
- Electrification prices should be added to list price of lock.
- · Standard door prep.
- Deadlocking latch.
- Key override allows key to retract latchbolt momentarily on electronically locked models.
- Inside lever always free for immediate egress.
- · Continuous duty solenoids.
- · Tie into alarm systems and electromagnetic locks.
- 12V AC/DC with .250 amp current.
 24V AC/DC with .150 amp current.
- · Specify voltage when ordering.
- Lifetime warranty on lock body; 1 year warranty on electric components.
- Uses power supply 8Q00314.
- Warranty: 1 Year Electrical.

Power Supply Specifications

- Consult Factory for lead times.
- · Provides power for fail safe or fail secure locking devices.
- UL listed, US & Canada, Class 2.
- Filtered and regulated 24DC constant voltage.
- 2 AMP load capacity.
- Over voltage/short circuit protection.
- · Surge suppression for locking devices.
- Interface relay to isolate the locking device current from the control switch.
- Auxilliary 24VDC constant voltage for powering stand alone devices such as keypads, motion detectors, status indicators, etc.
- Field terminal block set at 45° for ease of installation.
- Can power up to 12 24V Cylindrical fail safe/ fail secure levers refer to installation manual for additional details.

QCL100 Series | Grade 1 | Heavy Duty Cylindrical Locks

LATCH OPTIONS (SPECIFY FINISH)

1 -1/8" X 2 -1/4" FA Grade 1 - Deadlatch	S4	ATE, 1" HOUSING DIAMETER, GRADE 1, UL (WIDE	FACE)		
	S4	2.3/// dead latch - square corner			
	54	2 3/4 dead later - square corner	8Q00172	NC	11.00
		2 3/4" dead latch - square corner - corridor function	8Q00574	NC	11.00
	D4	2 3/4" dead latch - radius corner	8Q00171	NC	11.00
	R4	2 3/4" dead latch - radius corner - corridor function	8Q00573	NC	11.00
	60	2 3/8" dead latch - square corner	8Q00174	NC	11.00
	S8	2 3/8" dead latch - square corner - corridor function	8Q00576	NC	11.00
	DO.	2 3/8" dead latch - radius corner	8Q00173	NC	11.00
	R8	2 3/8"" dead latch - radius corner - corridor function	8Q00575	NC	11.00
	S5	5" dead latch - square corner	8Q00175	Add 20.00	33.00
	C 4	2 3/4" spring latch privacy - square corner	8Q00177	NC	11.00
	S4	2 3/4" spring latch passage - square corner	8Q00182	NC	11.00
Grade 1 -	D4	2 3/4" spring latch privacy - radius corner	8Q00176	NC	11.00
Springlatch	R4	2 3/4"" spring latch passage - radius corner	8Q00181	NC	11.00
	CO	2 3/8" spring latch privacy - square corner	8Q00179	NC	11.00
	S8	2 3/8" spring latch passage - square corner	8Q00184	NC	11.00
	DO	2 3/8" spring latch privacy - radius corner	8Q00178	NC	11.00
	R8	2 3/8" spring latch passage - radius corner	8Q00183	NC	11.00
	CE	5" spring latch privacy - square corner	8Q00180	Add 20.00	30.00
	S5	5" spring latch passage - square corner	8Q00185	Add 20.00	30.00
1 -1/8" X 2 -1/4" FA 3/4" THROW, 3 HR		ATE, 1" HOUSING DIAMETER, GRADE 1,			
	FS4	2 3/4" dead latch - square corner, 3/4" throw	8Q00438	Add 91.00	101.00
	FR4	2 3/4" dead latch - radius corner, 3/4" throw	8Q00437	Add 91.00	101.00
NO LATCH					
NOL		No Latch		Deduct 9.70	

QCL100 Series | Grade 1 | Heavy Duty Cylindrical Locks

STRIKE OPTIONS (SPECIFY FINISH)

Order With Lo		Description	Service Part #	Price With Lock	Service Part List Price
	118 F	1 1/8" x 2 3/4"T-Strike (Does not include screws. Screwpack 8Q00058)	8Q00165	NC	4.40
	4785	4 7/8" x 1 1/4" ANSI Strike (Does not include screws.)	8Q00166	NC	7.00
		NO STRIKE			

	Less Cylinder	List Price
1.0	Less Cylinder	Deduct 21.00
LC	Less SFIC Cylinder	Deduct 43.00

QCL100 Series | Grade 1 | Heavy Duty Cylindrical Locks

OTHER PARTS & SCREW PACKS

Description	Service Part #	Service Part List Price
Installation Jig for Cylindrical Levers	8Q00075	10.00
Tailpiece QCL150/QCL170 - Entry/Storeroom	8Q00069	2.30
Tailpiece QCL160 - Classroom (all keyways except KW)	8Q00070	2.30
Tailpiece QCL160 - Classroom (KW keyway only)	8Q00071	2.30
Cylinder Plug Holder QCL100 Series	8Q00065	1.60
Screw Pack for QCL100 Series Dummy (Specify finish)	8Q00056	1.60
Screw Pack for QCL100 Series (Specify finish)	8Q00057	2.30
Screw Pack for T-Strike (Specify finish)	8Q00058	1.70
Trim Ring for Cylindrical Locks (Shims Lock off door approximately 1/8") (Available in 605, 613, 619, 626)	8Q00221	21.00

QCL200 Series | Grade 2 | Standard Duty Cylindrical Locks

20	Single Dummy
30	Passage
35	Communicating
40	Privacy
50	Entry/Office
51	Entry/Office SFIC
54	Corridor
55	Corridor SFIC
60	Classroom
61	Classroom SFIC
70	Storeroom
71	Storeroom SFIC

605	Bright Brass
613	Oil Rubbed Bronze
619	Satin Nickel
625	Bright Chrome
626	Satin Chrome

BF	BEST "F"
KW	Kwikset "KW"
WE	Weiser "E"
SC	Schlage "C"
GA	Yale "GA"
LA	Sargent "LA"
LC	Less Cylinder

Base Part Number								
Series	Function	Design	Finish	Latch	Strike	Keyway	# of Pins	Keying
QCL2	71	E	626	S4	4785	BF	6	KA
		1		1				1

Additional Options			
Hurricane	2nd		
Compliant Finish			
H 625			

Oil Rubbed Bronze

Bright Chrome

	l
Е	Sierra
М	Summit
Α	Slate
•	

QCL2 LA	QCL2 LATCH TABLE			
FR4	Radius 2-3/4 with 3/4 throw			
FS4	Square 2-3/4 with 3/4 throw			
NOL	No Latch			
NR4	Narrow Radius 2-3/4			
NR8	Narrow Radius 2-3/8			
NS4	Narrow Square 2-3/4			
NS8	Narrow Square 2-3/8			
R4	Radius 2-3/4			
R8	Radius 2-3/8			
S3	Square 3-3/4			
S4	Square 2-3/4			
S5	Square 5			
S8	Square 2-3/8			

4785	ANSI 4%" x 1¼" Strike	
118F	ANSI 11/8" x 21/4" Strike	1
FLS	Full Lip Square Corner Strike	1
FLR	Full Lip ¼" Radius Corner Strike	-
NOS	No Strike	-

KD	Keyed Different
KA	Keyed Alike
SK	Special Keying
	-Construction Keyed
	-Construction Master Keyed
	-Maison Keyed
	-Master Keyed
	-Grand Master Keyed
	-Great Grand Master Keyed
ZB	Zero Bitted

625

Example

If you ordered: QCL271 E626 S4 478S BF6 KA H 625

You would get: Grade 2 Hurricane Compliant Cylindrical Storeroom Lock, Sierra Lever, Satin Chrome x Bright Chrome, 2¾" Deadlatch Square, ANSI 4¾" x 1½" Strike, SFIC "F" Keyway, Keyed Alike.

QCL200 Series | Grade 2 | Standard Duty Cylindrical Locks

Sierra (E)

Available in: 605, 613, 619, 625, 626 Privacy Split Available in: 626x625, 626x613*

Summit (M)

Available in: 605, 613, 619, 625, 626 Privacy Split Available in: 626x625, 626x613*

Slate (A)

Available in: 605, 613, 619, 625, 626 Privacy Split Available in: 626x625, 626x613*







Model / Series	Functions	Chulo	Coso Otro	List Price	
Model / Series	runctions	Style	Case Qty	626	605, 613, 619, 625
QCL220	Half Dummy	E/M/A	12	61.00	66.00
QCL230	Passage	E/M/A	6	125.00	135.00
QCL235	Communicating	E/M/A	6	134.00	144.00
QCL240*	Privacy	E/M/A	6	134.00	144.00
QCL250	Entrance/Office	E/M/A	6	158.00	168.00
QCL251	Entrance/Office SFIC	E/M/A	6	201.00	211.00
QCL254	Corridor	E/M/A	6	158.00	168.00
QCL255	Corridor SFIC	E/M/A	6	201.00	211.00
QCL260	Classroom	E/M/A	6	158.00	168.00
QCL261	Classroom SFIC	E/M/A	6	201.00	211.00
QCL270	Storeroom	E/M/A	6	158.00	168.00
QCL271	Storeroom SFIC	E/M/A	6	201.00	211.00

Less Cylinder		List Price	
LC	Less Cylinder	Deduct 21.00	
	Less SFIC Cylinder	Deduct 43.00	

Options		Add
Н	Hurricane Compliant	5.00

NOTES:

^{*} Privacy split finishes are priced at the highest finish price.

QCL200 Series | Grade 2 | Standard Duty Cylindrical Locks

LATCH OPTIONS (SPECIFY FINISH)

Order # With Lock		Description	Service Part #	Price With Lock	Service Part List Price
1 1/8" X 2 1/4" FA	CE PLATE,	7/8" HOUSING DIAMETER, GRADE 2, UL (WIDE FACE)			
	S4	2 3/4" dead latch - square corner	8Q00187	NC	7.80
Grade 2 - Deadlatch	34	2 3/4" dead latch - square corner - corridor function	8Q00578	NC	7.80
~ 6	R4	2 3/4" dead latch - radius corner	8Q00186	NC	7.80
	N 4	2 3/4" dead latch - radius corner- corridor function	8Q00577	NC	7.80
	S8	2 3/4" dead latch - square corner	8Q00189	NC	7.80
	30	2 3/8" dead latch - square corner - corridor function	8Q00580	NC	7.80
	R8	2 3/8" dead latch - radius corner	8Q00188	NC	7.80
	110	2 3/8" dead latch - radius corner - corridor function	8Q00579	NC	7.80
	S3	3 3/4" dead latch - square corner	8Q00190	Add 14.00	22.00
	S5	5" dead latch - square corner	8Q00191	Add 16.00	26.00
	S4	2 3/4" spring latch privacy - square corner	8Q00193	NC	8.70
	J-T	2 3/4" spring latch passage - square corner	8Q00199	NC	7.80
	R4	2 3/4" spring latch privacy - radius corner	8Q00192	NC	7.80
	117	2 3/4" spring latch passage - radius corner	8Q00198	NC	7.80
Grade 2 - Springlatch	S8	2 3/8" spring latch privacy - square corner	8Q00195	NC	7.80
		2 3/8" spring latch passage - square corner	8Q00201	NC	7.80
	R8	2 3/8" spring latch privacy - radius corner	8Q00194	NC	7.80
	no	2 3/8" spring latch passage - radius corner	8Q00200	NC	7.80
	S 3	3 3/4" spring latch privacy - square corner	8Q00196	Add 14.00	22.00
_		3 3/4" spring latch passage - square corner	8Q00202	Add 14.00	22.00
	S 5	5" spring latch privacy - square corner	8Q00197	Add 16.00	26.00
		5" spring latch passage - square corner	8Q00203	Add 16.00	26.00
1" X 2 1/4" FACE		HOUSING DIAMETER, GRADE 2, UL (NARROW FACE)			
Grade 2 - Deadlatch	NS4	2 3/4" dead latch - square corner	8Q00231	NC	7.80
	NR4	2 3/4" dead latch - radius corner	8Q00230	NC	7.80
	NS8	2 3/8" dead latch - square corner	8Q00233	NC	7.80
	NR8	2 3/8" dead latch - radius corner	8Q00232	NC	7.80
	NS4	2 3/4" spring latch privacy - square corner	8Q00227	NC	7.80
-	1137	2 3/4" spring latch passage - square corner	8Q00223	NC	7.80
Grade 2 - Springlatch	NR4	2 3/4" spring latch privacy - radius corner	8Q00226	NC	7.80
		2 3/4" spring latch passage - radius corner	8Q00222	NC	7.80
	NS8	2 3/8" spring latch privacy - square corner	8Q00229	NC	7.80
		2 3/8" spring latch passage - square corner	8Q00225	NC	7.80
	NR8	2 3/8" spring latch privacy - radius corner	8Q00228	NC	7.80
		2 3/8" spring latch passage - radius corner	8Q00224	NC	7.80
1 1/8" X 2 1/4" FA	CE PLATE,	1" HOUSING DIAMETER, GRADE 1,3/4" THROW, 3 HR	UL		
	FS4	2 3/4" dead latch, square corner, 3/4" throw	8Q00438	Add 91.00	101.00
	FR4	2 3/4" dead latch, radius corner, 3/4" throw	8Q00437	Add 91.00	101.00
WIDE FACE LATO	H FILLER				
o o		Wide face latch adaptor plate (converts 1" latch face plate to 1 1/8")	8Q00217		1.20
NO LATCH					
NOL	<u> </u>	No Latch		Deduct 8.30	

QCL200 Series | Grade 2 | Standard Duty Cylindrical Locks

STRIKE OPTIONS (SPECIFY FINISH)

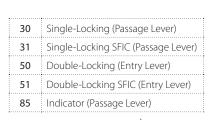
Order # With Lock		Description	Service Part #	Price With Lock	Service Part List Price
	118 F	2 3/4" x 11/8"T-Strike	8Q00165	NC	4.40
	478S	4 7/8" x 1 1/4" ANSI Strike	8Q00166	NC	7.00
	FLR	2 1/4" Full Lip Round Corner Strike UL	8Q00241	NC	4.10
	FLS	2 1/4" Full Lip Square Corner Strike UL	8Q00240	NC	4.10
NO STRIKE					
NOS		No Strike		Deduct 7.00	

QCL200 Series | Grade 2 | Standard Duty Cylindrical Locks

OTHER PARTS & SCREW PACKS

	Description	Service Part #	Service Part List Price
1 200 0	Installation Jig for Cylindrical Levers	8Q00075	10.00
	Tailpiece QCL250/QCL270 - Entry/Storeroom	8Q00072	2.30
	Tailpiece QCL260 - Classroom	8Q00074	2.30
	SFIC Tailpiece for QCL200 Series	8Q00302	2.20
	Cylinder Plug Holder QCL200 Series	8Q00066	1.60
	Screw Pack & Tailpiece SFIC for QCL200 Series (Specify finish)	8Q00064	3.30
(mannenn 1)	Screw Pack for QCL200 Series Dummy (Specify finish)	8Q00059	1.70
	Screw Pack for QCL200 Series (Specify finish)	8Q00061	2.30
	Screw Pack for T-Strike (Specify finish)	8Q00058	1.70
	Trim Ring for Cylindrical Locks (Shims Lock off door approximately 1/8") (Available in 605, 613, 619, 626)	8Q00221	21.00

QCI200 Series | Grade 2 | Standard Duty Interconnected Locks



605	Bright Brass
613	Oil Rubbed Bronze
619	Satin Nickel
626	Satin Chrome
	•••••••••••••••••••••••••••••••••••••••

•	• • • • • • • • • • • • • • • • • • • •
BF	BEST"F"
SMT	Re-Key*
KW	Kwikset "KW"
WE	Weiser "E"
SC	Schlage "C"
GA	Yale "GA"
LA	Sargent "LA"
LC	Less Cylinder

Base Part Number								
Series	Function	Design	Finish	Latch	Strike	Keyway	# Of Pins	Keying
QCI2	30	E	626	NR4	118F	BF	6	KD

Е	Sierra
М	Summit
Α	Slate

Order w/Lock Lever & Deadbolt Latch		
NR4	Narrow Radius 2-3/4	
NS4	Narrow Square 2-3/4	
NS8	Narrow Square 2-3/8	
R4	Radius 2-3/4	
S4	Square 2-3/4	
S8	Square 2-3/8	

Order w/Lock	Lever Latch	Deadbolt Latch	
NR8	Narrow Radius 2-3/8	Narrow Radius 2-3/4	
R8	Radius 2-3/8	Radius 2-3/4	

KD	Keyed Different
KA	Keyed Alike
SK	Special Keying
	-Construction Keyed
	-Construction Master Keyed
	-Maison Keyed
	-Master Keyed
	-Grand Master Keyed
	-Great Grand Master Keyed
ZB	Zero Bitted
	•

	_	
Order w/Lock	Lever Strike	Deadbolt Strike
118F	118F	DBS
478S	478S	DBS
FLS	FLS	DBS
FLR	FLR	DBS
FLS2	FLS	FLS
FLR2	FLR	FLR
NOS	No Strikes	

NOTES:

Example

If you ordered: QCI230 E626 NR4 118F BF6 KD

You would get: Grade 2 Interconnect Single Lock, Sierra Lever, Satin Chrome, 2¹/₂" Narrow Radius Latches, "T" Strike with Standard Deadbolt Strike, Standard "F" Keyway, Keyed Different.

^{*} Re-key available on QCI230 function only

QCI200 Series | Grade 2 | Standard Duty Interconnected Locks

	Sierra (E)		Summit (M)		Slate (A)
Available	e in: 605, 613, 619, 626	Available in:	Available in: 605, 613, 619, 626		: 605, 613, 619, 626
	•	Co	0		

Model/Series	Functions	Chulo	Case	List Price	
Model/Series	runctions	Style	Qty	626 605, 613, 619	
QCI230	Single Locking (Passage Lever)	E/M/A	6	281.00	292.00
QCI231	Single Locking SFIC (Passage Lever)	E/M/A	6	305.00	317.00
QCI250	Double Locking (Entry Lever)	E/M/A	6	312.00	323.00
QCI251	Double Locking SFIC	E/M/A	6	399.00	411.00
QCI285	Indicator	E/M/A	6	315.00	329.00

	Less Cylinder	List Price
LC	Less Cylinder	Deduct 21.00
	Less SFIC Cylinder	Deduct 43.00

Order w/ Lock	Description	w/ Lock
FT	QCI200 Exterior Escutcheon Trim	Add 21.00

NOTES:

Re-Key Available on QCl230 Functions only. Consult factory for lead times on 605 finish.

QCI200 Series | Grade 2 | Standard Duty Interconnected Locks

LATCH COMBINATIONS (SPECIFY FINISH)

Order # With Lock		Lever Latch	Deadbolt Latch	Price With Lock
	S4	2 3/4" spring latch, square corner, 1 1/8" Face	2 3/4" bolt latch, square corner, 1 1/8" Face	NC
	R4	2 3/4" spring latch, radius corner, 1 1/8" Face	2 3/4" bolt latch, radius corner, 1 1/8" Face	NC
	S8	2 3/8" spring latch, square corner, 1 1/8" Face	2 3/8" bolt latch, square corner, 1 1/8" Face	NC
061220/221	R8	2 3/8" spring latch, radius corner, 1 1/8" Face	2 3/8" bolt latch, radius corner, 1 1/8" Face	NC
QCI230/231	NS4	2 3/4" spring latch, square corner, 1" Face	2 3/4" bolt latch, square corner, 1" Face	NC
	NR4	2 3/4" spring latch, radius corner, 1" Face	2 3/4" bolt latch, radius corner, 1" Face	NC
	NS8	2 3/8" spring latch, square corner, 1 " Face	2 3/8" bolt latch, square corner, 1" Face	NC
	NR8	2 3/8" spring latch, radius corner, 1" Face	2 3/8" bolt latch, radius corner, 1" Face	NC
	S4	2 3/4" dead latch, square corner, 1 1/8" Face	2 3/4" bolt latch, square corner, 1 1/8" Face	NC
	R4	2 3/4" dead latch, radius corner, 1 1/8" Face	2 3/4" bolt latch, radius corner, 1 1/8" Face	NC
	S8	2 3/8" dead latch, square corner, 1 1/8" Face	2 3/8" bolt latch, square corner, 11/8" Face	NC
061250/251	R8	2 3/8" dead latch, radius corner, 1 1/8" Face	2 3/8" bolt latch, radius corner, 1 1/8" Face	NC
QCI250/251	NS4	2 3/4" dead latch, square corner, 1" Face	2 3/4" bolt latch, square corner, 1" Face	NC
	NR4	2 3/4" dead latch, radius corner, 1 " Face	2 3/4" bolt latch, radius corner, 1" Face	NC
	NS8	2 3/8" dead latch, square corner, 1" Face	2 3/8" bolt latch, square corner, 1" Face	NC
	NR8	2 3/8" dead latch, radius corner, 1" Face	2 3/8" bolt latch, radius corner, 1" Face	NC
NO LATCH				
NOL		No Latch (Leve	Deduct 20.00	

LATCH OPTIONS (SPECIFY FINISH)

Order as parts only		Description	Service Part #	Service Part List Price
	1 -1/8" X 2 -1/4"	FACE PLATE, 7/8" HOUSING DIAMETER,	, GRADE 2, UL (WIDE FACE)	
Grade 2 - Springlatch	S4	2 3/4" spring latch passage - square corner	8Q00199	7.80
	R4	2 3/4" spring latch passage - radius corner	8Q00198	7.80
	S8	2 3/8" spring latch passage - square corner	8Q00201	7.80
	R8	2 3/8" spring latch passage - radius corner	8Q00200	7.80
Grade 2 -	S4	2 3/4" dead latch - square corner	8Q00187	7.80
Deadlatch	R4	2 3/4" dead latch - radius corner	8Q00186	7.80
	S8	2 3/8" dead latch - square corner	8Q00189	7.80
	R8	2 3/8" dead latch - radius corner	8Q00188	7.80
Grade 2 -	1"X 2-1/4" NAR FACE)	ROW FACE PLATE,7/8" HOUSING DIAME	ETER, GRADE 2, UL (NARROW	
Springlatch	NS4	2 3/4" spring latch passage - square corner	8Q00223	7.80
	NR4	2 3/4" spring latch passage - radius corner	8Q00222	7.80
	NS8	2 3/8" spring latch passage - square corner	8Q00225	7.80
	NR8	2 3/8" spring latch passage - radius corner	8Q00224	7.80
Grade 2 -	NS4	2 3/4" dead latch - square corner	8Q00231	7.80
Deadlatch	NR4	2 3/4" dead latch - radius corner	8Q00230	7.80
	NS8	2 3/8" dead latch - square corner	8Q00233	7.80
	NR8	2 3/8" dead latch - radius corner	8Q00232	7.80

QCI200 Series | Grade 2 | Standard Duty Interconnected Locks

DEADBOLT OPTIONS (SPECIFY FINISH)

Order as parts only		Description	Service Part #	Service Part List Price
	DEADBOLT: 1 -1	/8" X 2 -1/4" FACE PLATE, DEADBOLT, UL (WIDE FACE)		
Grade 2 - Boltlatch	S4	2 3/4" deadbolt - square corner	8Q00321	14.00
0000	R4	2 3/4" deadbolt - radius corner	8Q00320	14.00
	S8	2 3/8" deadbolt - square corner	8Q00319	14.00
	R8	2 3/8" deadbolt - radius corner	8Q00318	14.00
	DEADBOLT: 1" X 2 -1/4" FACE PLATE, DEADBOLT, UL (NARROW FACE)			
Grade 2 - Boltlatch	NS4	2 3/4" deadbolt - square corner	8Q00442	14.00
	NR4	2 3/4" deadbolt - radius corner	8Q00441	14.00
	NS8	2 3/8" deadbolt - square corner	8Q00440	14.00
	NR8	2 3/8" deadbolt - radius corner	8Q00439	14.00
	WIDE FACE LAT	CH FILLER		
		Wide face latch adaptor plate (converts 1" latch face plate to 11/8")	8Q00217	1.20

QCI200 Series | Grade 2 | Standard Duty Interconnected Locks

STRIKE COMBINATIONS (SPECIFY FINISH)

Order # With Lock	Lever Latch	Deadbolt Latch	Service Part List Price
118F	2/4" x 1 1/8"T-Strike	Standard Deadbolt Strike	NC
4785	ANSI 4 7/8" x 1 1/4" Strike Standard Deadbolt Strike		Add 2.60
FLS	FLS Full Lip Square Corner Strike Standard Deadbolt Strike		NC
FLR	Full Lip Radius Corner Strike	Standard Deadbolt Strike	NC
FLS2	Full Lip Square Corner Strike	Full Lip Square Corner Strike	NC
FLR2	Full Lip Radius Corner Strike Full Lip Radius Corner Strike		NC
NO STRIKE			
NOS	No Strike		Deduct 7.70

Order as parts only		Description	Service Part #	Service Part List Price
LEVER				
	118 F	2 3/4" x 11/8"T-Strike	8Q00165	4.40
	4785	ANSI 4 7/8" x 11/4" Strike	8Q00166	7.00
	FLS	Full Lip Square Corner Strike	8Q00240	4.10
	FLR Full Lip Radius Corner Strike 8Q00241		4.10	
DEADBOLT				
0	DBS	2 3/4" x 11/8" Deadbolt Strike - Square	8Q00164	4.20
	DBR	2 3/4" x 11/8" Deadbolt Strike - Radius	8Q00530	4.20
	478DS	ANSI 4 7/8" x 11/4" Deadbolt Strike	8Q00244	7.00
	FLS	2 1/4" Full Lip Square Corner Deadbolt Strike	8Q00317	4.20
	FLR	2 1/4" Full Lip Radius Corner Deadbolt Strike	8Q00316	4.20

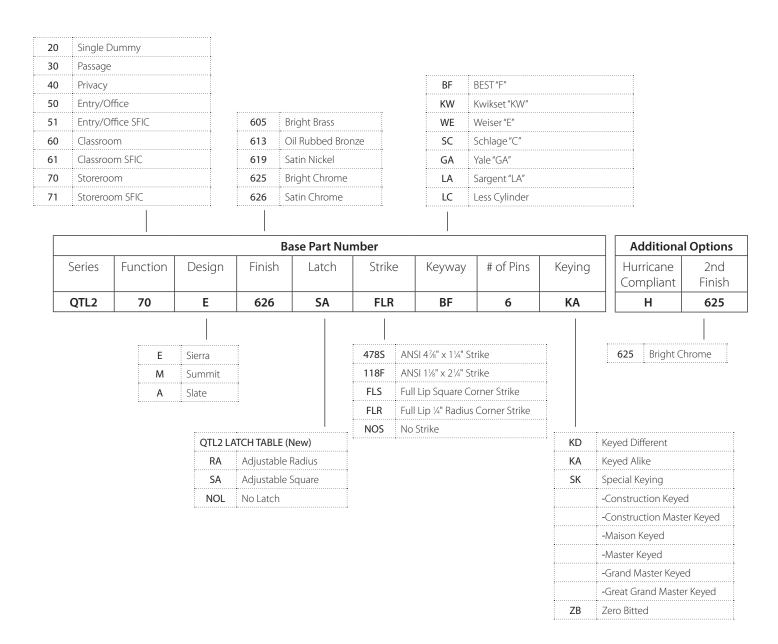
Less Cylinder		List Price
1.0	Less Cylinder	Deduct 21.00
	Less SFIC Cylinder	Deduct 43.00

QCI200 Series | Grade 2 | Standard Duty Interconnected Locks

OTHER PARTS & SCREW PACKS

	Description	Service Part #	Service Part List Price
	QCI200 Series deadbolt tailpiece	8Q00083	2.30
	Tailpiece QCI200 Series	8Q00072	2.30
	QCI200 Series outside escutcheon trim - 4' center to center (Specify finish)	8Q00303	21.00
NO IMAGE	QCI200 Series Screw Pack	8Q00304	2.30
NO IMAGE	QCI251 Screw Pack	8Q00305	2.30
NO IMAGE	QCI231 Screw Pack	8Q00306	2.30
NO IMAGE	QCI200 Series Door Thickness Adjustment Gauge	8Q00307	1.70
NO IMAGE	QCI200 Series IC Core Tailpiece	8Q00308	2.30
NO IMAGE	Indicator Emergency Key	8Q00531	2.10
	Re-Key Learn Tool	8Q00555	4.20

QTL200 Series | Grade 2 | Standard Duty Tubular Locks



Example

Price List 65CH

If you ordered: QTL270 E 626 SA FLR BF 6 KA H 625

You would get: Grade 2 Hurricane Compliant Tubular Storeroom Lock, Sierra Lever, Satin Chrome x Bright Chrome, Adjustable Square Latch, Full Lip ¼" Radius Corner Strike, Standard "F" Keyway, Keyed Alike.

QTL200 Series | Grade 2 | Standard Duty Tubular Locks

Sierra (E)

Available in: 605, 613, 619, 625, 626 Privacy Split Available in: 626x625*

Summit (M)

Available in: 605, 613, 619, 625, 626 Privacy Split Available in: 626x625*

Slate (A)

Available in: 605, 613, 619, 625, 626 Privacy Split Available in: 626x625*







M 1 / C	Formation	Style	C 04	List Price		
Model/Series	Functions	Style Case Qty		626	605, 613, 619, 625	
QTL220	Half Dummy	E/M/A	12	48.00	54.00	
QTL230	Passage	E/M/A	10	97.00	109.00	
QTL240*	Privacy	E/M/A	10	103.00	116.00	
QTL250	Entry/Office	E/M/A	10	117.00	129.00	
QTL251	Entry/Office SFIC	E/M/A	10	162.00	174.00	
QTL260	Classroom	E/M/A	10	117.00	129.00	
QTL261	Classroom SFIC	E/M/A	10	162.00	174.00	
QTL270	Storeroom	E/M/A	10	117.00	129.00	
QTL271	Storeroom SFIC	E/M/A	10	162.00	174.00	

	Less Cylinder	List Price
1.0	Less Cylinder	Deduct 21.00
LC	Less SFIC Cylinder	Deduct 43.00

	Options	Add
Н	Hurricane Compliant	5.00

NOTES:

^{*} Privacy split finishes are priced at the highest finish price.

QTL200 Series | Grade 2 | Standard Duty Tubular Locks

LATCH OPTIONS (SPECIFY FINISH)

	ler# Lock	Description	Service Part #	Price With Lock	Service Part List Price
1" X 2 -1/4" FACI	E PLATE, GRADE	2 TUBULAR, UL (NARROW FACE)			
	SA	Adjustable tubular dead latch, 1" square corner face plate G2 UL	8Q00162	NC	9.10
	RA	Adjustable tubular dead latch, 1" radius corner face plate G2 UL	8Q00204	NC	9.10
	SA	Adjustable tubular spring latch, 1" square corner face plate G2 UL	8Q00163	NC	9.10
	RA	Adjustable tubular spring latch, 1" radius corner face plate G2 UL	8Q00205	NC	9.10
WIDE FACE LAT	CH FILLER				
		Wide face latch adaptor plate (converts 1" latch face plate to 11/8")	8Q00217	N/A	1.20
NO LATCH					
N	OL	No Latch		Deduct 8.70	

QTL200 Series | Grade 2 | Standard Duty Tubular Locks

STRIKE OPTIONS (SPECIFY FINISH)

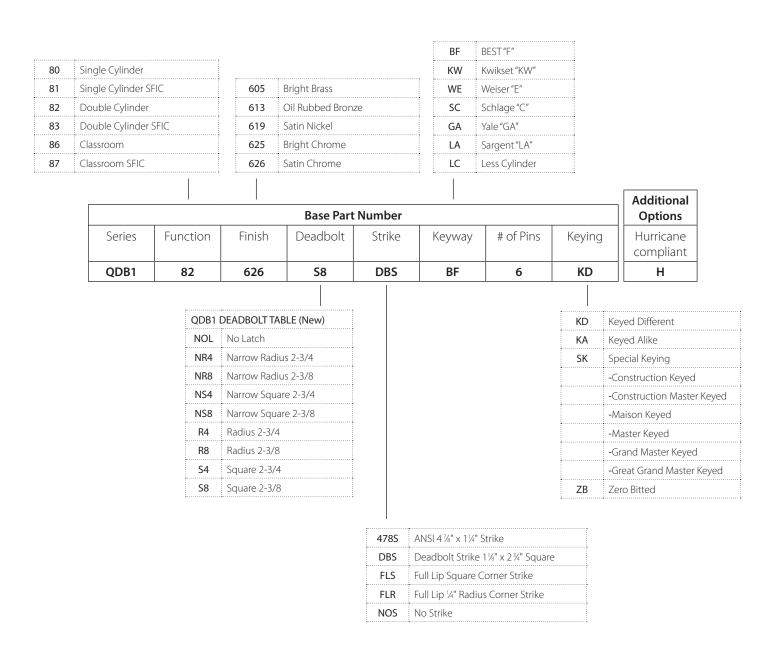
	er# Lock	Description	Service Part#	Price With Lock	Service Part List Price
	118 F	2 3/4" x 11/8"T-Strike	8Q00165	NC	4.40
	4785	4 7/8" x 11/4" ANSI Strike	8Q00166	NC	7.00
	FLR	2 1/4" Full Lip Round Corner Strike UL	8Q00241	NC	4.10
	FLS	2 1/4" Full Lip Square Corner Strike UL	8Q00240	NC	4.10
NO STRIKE					
NO	OS	No Strike		Deduct 4.40	

QTL200 Series | Grade 2 | Standard Duty Tubular Locks

OTHER PARTS & SCREW PACKS

Description	Service Part #	Service Part List Price
Tailpiece QTL200 & QRT300 Series	8Q00073	2.30
Cylinder Plug Holder QTL200 Series - Summit Style	8Q00067	1.80
Cylinder Plug Holder QTL200 Series - Sierra Style	8Q00068	1.80
Screw Pack for QTL200 Series (Specify Finish)	8Q00062	1.80
Screw Pack for T-Strike (Specify Finish)	8Q00058	1.70
Thick Door Pack for QTL200 Series (1 3/4" - 2") (Specify Finish)	8Q00063	1.80

QDB100 Series | Grade 1 | Heavy Duty Auxiliary Deadbolts



Example

If you ordered: QDB182 626 S8 DBS BF 6 KD H

You would get: Grade 1 Double Cylinder Auxiliary Deadbolt, Satin Chrome, 2 %" Deadbolt Latch Square, Standard Deadbolt Strike, Standard "F" Keyway, Keyed Different, Hurricane Compliant.

QDB100 Series | Grade 1 | Heavy Duty Auxiliary Deadbolts

Single Cylinder

Available in: 605, 613, 619, 625, 626

Double Cylinder

Available in: 605, 613, 619, 625, 626





Model/Series	Functions	Casa Otru	List	Price
Model/Series	runctions	Case Qty	626	605, 613, 619, 625
QDB180	Single Cylinder	12	115.00	120.00
QDB181	Single Cylinder SFIC	12	158.00	163.00
QDB182	Double Cylinder	12	147.00	152.00
QDB183	Double Cylinder SFIC	12	233.00	238.00
QDB186	Classroom	12	120.00	125.00
QDB187	Classroom SFIC	12	163.00	168.00

	Less Cylinder	List Price
1.6	Less Cylinder	Deduct 21.00
LC	Less SFIC Cylinder	Deduct 43.00

Options		Add
Н	Hurricane Compliant	5.00

NOTES:

Consult factory for lead times on 605, 625 finishes.

QDB100 Series | Grade 1 | Heavy Duty Auxiliary Deadbolts

DEADBOLT OPTIONS (SPECIFY FINISH)

	er# Lock	Description	Service Part #	Price With Lock	Service Part List Price
1 -1/8" X 2 -1/4"	FACE PLATE, DEA	DBOLT, UL (WIDE FACE)			
	S4	2 3/4" deadbolt - square corner	8Q00170	NC	13.00
0	R4	2 3/4" deadbolt - radius corner	8Q00169	NC	13.00
0	S8	2 3/8" deadbolt - square corner	8Q00168	NC	13.00
	R8	2 3/8" deadbolt - radius corner	8Q00167	NC	13.00
1" X 2 -1/4" FACI	E PLATE, DEADBO	DLT, UL (NARROW FACE)			
	NS4	2 3/4" deadbolt - square corner	8Q00237	NC	13.00
0	NR4 2 3/4" deadbolt - radius corner		8Q00236	NC	13.00
0	NS8	2 3/8" deadbolt - square corner	8Q00235	NC	13.00
	NR8	2 3/8" deadbolt - radius corner	8Q00234	NC	13.00
WIDE FACE LAT	CH FILLER				
0		Wide face latch adaptor plate (converts 1" latch face plate to 1-1/8")	8Q00217		1.20
NO LATCH					
No	OL	No Latch		Deduct 12.00	

QDB100 Series | Grade 1 | Heavy Duty Auxiliary Deadbolts

STRIKE OPTIONS (SPECIFY FINISH)

	ler# Lock	Description	Service Part#	Price With Lock	Service Part List Price
0	DBS	23/4" x 11/8" Standard Deadbolt Strike and Reinforcer	8Q00164	NC	4.20
	DBR	23/4" x 11/8" Standard Radius Deadbolt Strike and Reinforcer	8Q00530	NC	4.20
	4785	4 7/8" x 11/4" ANSI Strike	8Q00244	Add 2.80	7.00
	FLR	21/4" Full Lip Round Corner Strike UL	8Q00316	NC	4.20
0	FLS	2 1/4" Full Lip Square Corner Strike UL	8Q00317	NC	4.20
		Plastic Strike Box for QDB100 & QDB200 Series (DBS Strike only)	8Q00161	N/A	2.30
NO STRIKE	,				
N	OS	No Strike		Deduct 3.80	

QDB100 Series | Grade 1 | Heavy Duty Auxiliary Deadbolts

OTHER PARTS & SCREW PACKS

	Description	Service Part #	Service Part List Price
	Tailpiece for QDB100 & QDB200 Series Double Cylinder (Qty 2)	8Q00085	2.30
	Tailpiece and washer for Single Cylinder QDB100 & QDB200 Series	8Q00083	2.30
	Spacer for Double Cylinder Deadbolt SFIC QDB100 & QDB200 Series (Specify finish)	8Q00082	2.30
	Thick Door Pack for QDB100 Series Single Cylinder (1 3/4"- 2 1/4") (Specify finish)	8Q00077	2.30
	Thick Door Pack for QDB100 & QDB200 Series Double Cylinder (1 3/4"- 2 1/4") (Specify finish)	8Q00079	2.30
0	Thick Door Kit - Tailpiece and washer for Single Cylinder QDB100 & QDB200 Series (1 3/4"- 2 1/4")	8Q00084	2.30
	Cylinder Screw QDB100 & QDB200 Series	8Q00086	2.30
	Screw Pack for T-Strike (Specify finish)	8Q00058	1.70
	Screw Pack for QDB100 Series Single Cylinder (Specify finish)	8Q00076	2.30
	Screw Pack for QDB100 & QDB200 Series Double Cylinder (Specify finish)	8Q00078	2.30

QDB200 Series | Grade 2 | Standard Duty Auxiliary Deadbolts

	Single Cy	linder							
81	Single Cy	linder SFIC				BF	BEST"F"		
82	Double C	ylinder				SMT	Re-Key*		
83	Double C	ylinder SFIC				KW	Kwikset "KW"		
84	Inside Tu	rnbolt	605	Bright Brass		WE	Weiser "E"		
85	Indicator		613	Oil Rubbed Bronze	e	SC	Schlage "C"		
86	Classroor	n	619	Satin Nickel		GA	Yale "GA"		
87	Classroor	n SFIC	625	Bright Chrome		LA	Sargent "LA"		
88	Key Cont	rol [†]	626	Satin Chrome		LC	Less Cylinder		
									Additiona
				Base Part	Number				Options
	Series	Function	Finish	Deadbolt	Strike	Keyway	# of Pins	Keying	Hurricane
	QDB2	82	626	S8	DBS	BF	6	KD	Н
		6A	6-Way Adjusta				KA KA	Keyed Differer Keyed Alike	
				sible 5 2-3/4 5 2-3/8 e 2-3/4			<u> </u>	Keyed Alike Special Keying -Construction -Construction -Maison Keyed -Master Keyed	Keyed Master Keyed
		6A NOL NR4 NR8 NS4	6-Way Adjusta No Latch Narrow Radius Narrow Radius Narrow Square	s 2-3/4 5 2-3/8 e 2-3/4 e 2-3/8			KA	Keyed Alike Special Keying -Construction -Construction -Maison Keyed -Master Keyed	Keyed Master Keyed d Keyed
		6A NOL NR4 NR8 NS4 NS8	6-Way Adjusta No Latch Narrow Radius Narrow Radius Narrow Square Narrow Square	s 2-3/4 5 2-3/8 e 2-3/4 e 2-3/8			KA SK	Keyed Alike Special Keying -Construction -Construction -Maison Keyed -Master Keyed -Grand Master -Great Grand N	Keyed Master Keyed d Keyed
		6A NOL NR4 NR8 NS4 NS8 RA R4 R8	6-Way Adjusta No Latch Narrow Radius Narrow Square Narrow Square Adjustable Radius 2-3/4 Radius 2-3/8	s 2-3/4 5 2-3/8 e 2-3/4 e 2-3/8 dius*			KA	Keyed Alike Special Keying -Construction -Construction -Maison Keyed -Master Keyed	Keyed Master Keyed d Keyed
		6A NOL NR4 NR8 NS4 NS8 RA R4 R8 SA	6-Way Adjusta No Latch Narrow Radius Narrow Square Narrow Square Adjustable Radius 2-3/4 Radius 2-3/8 Adjustable Sq	s 2-3/4 5 2-3/8 e 2-3/4 e 2-3/8 dius*			KA SK	Keyed Alike Special Keying -Construction -Construction -Maison Keyed -Master Keyed -Grand Master -Great Grand N	Keyed Master Keyed d Keyed
		6A NOL NR4 NR8 NS4 NS8 RA R4 R8	6-Way Adjusta No Latch Narrow Radius Narrow Square Narrow Square Adjustable Radius 2-3/4 Radius 2-3/8	s 2-3/4 5 2-3/8 e 2-3/4 e 2-3/8 dius*	4785	MNCI 472" v 1	KA SK	Keyed Alike Special Keying -Construction -Construction -Maison Keyed -Master Keyed -Grand Master -Great Grand N	Keyed Master Keyed d Keyed
		6A NOL NR4 NR8 NS4 NS8 RA R4 R8 SA	6-Way Adjusta No Latch Narrow Radius Narrow Square Narrow Square Adjustable Radius 2-3/4 Radius 2-3/8 Adjustable Sq	s 2-3/4 5 2-3/8 e 2-3/4 e 2-3/8 dius*	478S	ANSI 4%" x 1) Deadholt Stri	KA SK ZB	Keyed Alike Special Keying -Construction -Construction -Maison Keyed -Master Keyed -Grand Master -Great Grand Mater Zero Bitted	Keyed Master Keyed d Keyed
		6A NOL NR4 NR8 NS4 NS8 RA R4 R8 SA S4	6-Way Adjusta No Latch Narrow Radius Narrow Square Narrow Square Adjustable Radius 2-3/4 Radius 2-3/8 Adjustable Square 2-3/4	s 2-3/4 5 2-3/8 e 2-3/4 e 2-3/8 dius*	DBS	Deadbolt Stri	KA SK ZB ZB 4" Strike ke 11/6" x 23/4" Squa	Keyed Alike Special Keying -Construction -Construction -Maison Keyed -Master Keyed -Grand Master -Great Grand M	Keyed Master Keyed d Keyed
		6A NOL NR4 NR8 NS4 NS8 RA R4 R8 SA S4	6-Way Adjusta No Latch Narrow Radius Narrow Square Narrow Square Adjustable Radius 2-3/4 Radius 2-3/8 Adjustable Square 2-3/4	s 2-3/4 5 2-3/8 e 2-3/4 e 2-3/8 dius*	DBS DBR	Deadbolt Stri	KA SK ZB ZB 4" Strike ke 11/6" x 23/4" Squake 11/6" x 23/4" Radi	Keyed Alike Special Keying -Construction -Construction -Maison Keyed -Master Keyed -Grand Master -Great Grand M	Keyed Master Keyed d Keyed
		6A NOL NR4 NR8 NS4 NS8 RA R4 R8 SA S4	6-Way Adjusta No Latch Narrow Radius Narrow Square Narrow Square Adjustable Radius 2-3/4 Radius 2-3/8 Adjustable Square 2-3/4	s 2-3/4 5 2-3/8 e 2-3/4 e 2-3/8 dius*	DBS	Deadbolt Stri Deadbolt Stri Full Lip Squar	KA SK ZB ZB 4" Strike ke 11/6" x 23/4" Squa	Keyed Alike Special Keying -Construction -Construction -Maison Keyed -Master Keyed -Grand Master -Great Grand M Zero Bitted	Keyed Master Keyed d Keyed

NOTES.

- + Key control deadbolt only available with Re-Key cylinders.
- * Re-Key available on QDB280. QDB288 is only available to order with Re-Key and either SA or RA latches. SA and RA latches are not available on other deadbolts.

Example

If you ordered: QDB282 626 S8 DBS BF6 KD H

You would get: Grade 2 Double Cylinder Auxiliary Deadbolt, Satin Chrome, 2 %" Deadbolt Latch Square, Standard Deadbolt Strike, Standard "F" Keyway, Keyed Different, Hurricane Compliant.

QDB200 Series | Grade 2 | Standard Duty Auxiliary Deadbolts

Single Cylinder

Available in: 605, 613,
619, 625, 626

Double Cylinder

Available in: 605, 613,
619, 625, 626

QDB285 Indicator

Available in: 605, 613, 619, 625, 626*

QDB288 Key Control

Available in: 605, 619, 626









Model/Cories	Functions	C 0t	List Price	
Model/Series		Case Qty	626	605, 613, 619, 625
QDB280	Single Cylinder	12	71.00	76.00
QDB281	Single Cylinder SFIC	12	92.00	97.00
QDB282	Double Cylinder	12	89.00	94.00
QDB283	Double Cylinder SFIC	12	132.00	137.00
QDB284	Inside Turnbolt	20	35.00	40.00
QDB285	Indicator	12	57.00	62.00
QDB286	Classroom	12	75.00	80.00
QDB287	Classroom SFIC	12	96.00	101.00
QDB288†	Key Control	12	83.00	89.00

Options		Add
Н	Hurricane Compliant	5.00

NOTES.

[†] Key Control Deadbolt available with Re-key Cylinders only. Consult factory for lead times on 605, 625 finishes.

QDB200 Series | Grade 2 | Standard Duty Auxiliary Deadbolts

DEADBOLT OPTIONS (SPECIFY FINISH)

DET (DDDET OT TION) (SPECIFIFINISH)					
Order : With Lo		Description	Service Part #	Price With Lock	Service Part List Price
1 1/8" X 2 1/4" FAG	CE PLATE, DI	EADBOLT, UL (WIDE FACE)			
	S4	2 3/4" deadbolt - square corner	8Q00170	NC	13.00
0	R4	2 3/4" deadbolt - radius corner	8Q00169	NC	13.00
0)	S8	2 3/8" deadbolt - square corner	8Q00168	NC	13.00
	R8	2 3/8" deadbolt - radius corner	8Q00167	NC	13.00
1" X 2 1/4" FACE F	PLATE, DEAD	DBOLT, UL (NARROW FACE)			
	NS4	2 3/4" deadbolt - square corner	8Q00237	NC	13.00
0	NR4	2 3/4" deadbolt - radius corner	8Q00236	NC	13.00
9	NS8	2 3/8" deadbolt - square corner	8Q00235	NC	13.00
	NR8	2 3/8" deadbolt - radius corner	8Q00234	NC	13.00
6 WAY ADJUSTA	BLE LATCHES	S, DEADBOLT, UL (NARROW)			
	6A	1" square corner, 1" round corner and drive- in	8Q00482	Add 2.20	14.00
QDB288 KEY CO	NTROL LATO	HES, 1" X 21/4" FACE PLATE, ADJUSTABLE	BACKSET, UL		
0 1 200	SA	Square corner adjustable deadbolt	8Q00451	NC	13.00
	RA	Round corner adjustable deadbolt	8Q00450	NC	13.00
WIDE FACE LATC	WIDE FACE LATCH FILLER				
		Wide face latch adaptor plate (converts 1" latch face plate to 11/8")	8Q00217	N/A	1.20
NO LATCH	NO LATCH				
NOL		No Latch		Deduct 11.00	

QDB200 Series | Grade 2 | Standard Duty Auxiliary Deadbolts

STRIKE OPTIONS (SPECIFY FINISH)

Order With Lo		Description	Service Part #	Price With Lock	Service Part List Price
0	DBS	2 3/4" x 11/8" Standard Deadbolt Strike and Reinforcer	8Q00164	NC	4.20
	DBR	2 3/4" x 11/8" Standard Radius Deadbolt Strike and Reinforcer	8Q00530	NC	4.20
	4785	4 7/8" x 11/4" ANSI Strike	8Q00244	Add 2.80	7.00
0	FLR	2 1/4" Full Lip Round Corner Strike UL	8Q00316	NC	4.20
	FLS	2 1/4" Full Lip Square Corner Strike UL	8Q00317	NC	4.20
		Plastic Strike Box for QDB100 & QDB200 Series (DBS Strike only)	8Q00161	N/A	2.30
NO STRIKE	NO STRIKE				
NOS		No Strike		Deduct 3.80	

QDB200 Series | Grade 2 | Standard Duty Auxiliary Deadbolts

CYLINDER OPTIONS (SPECIFY FINISH)

Order # With Lock	Description	Service Part#	Price With Lock	Service Part List Price
RE-KEY CYL	RE-KEY CYLINDERS			
	Re-Key Cylinder - QDB280	9Q0009-096	NC	18.00
SMT	Re-Key Cylinder - QDB288 Tenant Cylinder (Bottom)	9Q0009-117	NC	18.00
	Re-Key Cylinder - QDB288 Control Cylinder (Top)	9Q0009-098	NC	18.00
LESS CYLIN	LESS CYLINDER			
1.0	Less Cylinder		Deduct 22.00	
LC	Less SFIC Cylinder		Deduct 43.00	

QDB200 Series | Grade 2 | Standard Duty Auxiliary Deadbolts

OTHER PARTS & SCREW PACKS

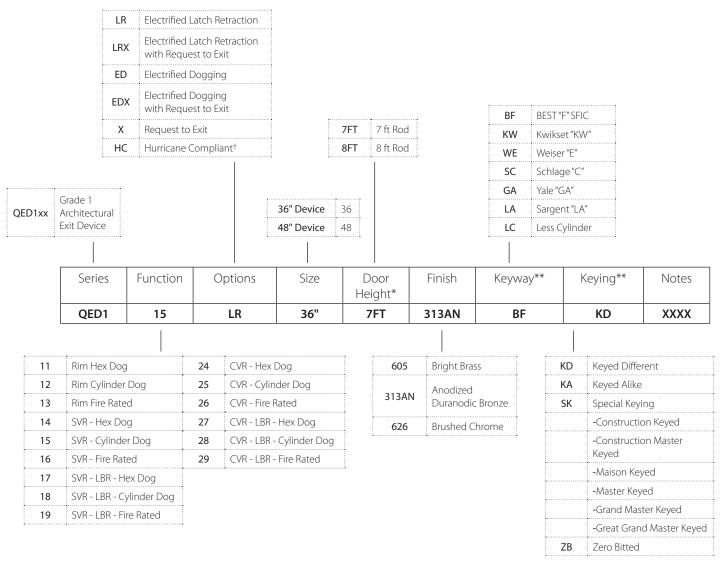
	Description	Service Part #	Service Part List Price
	Tailpiece for QDB100 & QDB200 Series Double Cylinder (Qty 2)	8Q00085	2.30
	Tailpiece and washer for Single Cylinder QDB100 & QDB200 Series	8Q00083	2.30
	Spacer for Double Cylinder Deadbolt SFIC QDB100 & QDB200 Series (Specify finish)	8Q00082	2.30
	Thick Door Pack for QDB200 Series Single Cylinder (1 3/4"- 2 1/4") (Specify finish)	8Q00081	2.30
III 3	Thick Door Pack for QDB100 & QDB200 Series Double Cylinder (1 3/4"- 2 1/4") (Specify finish)	8Q00079	2.30
	Thick Door Kit - Tailpiece and washer for Single Cylinder (1 3/4" - 21/4")	8Q00084	2.30
	Cylinder Screw QDB100 & QDB200 Series	8Q00086	2.30
	Screw Pack for T-Strike (Specifyfinish)	8Q00058	1.70
	Screw Pack for QDB200 Series Single Cylinder (Specifyfinish)	8Q00080	2.30
	Screw Pack for QDB100 & QDB200 Series Double Cylinder (Specify finish)	8Q00078	2.30
NO IMAGE	Indicator Emergency Key	8Q00531	2.10
	Re-Key Learn Tool	8Q00555	4.20

QDB200 Series | Grade 2 | Standard Duty Auxiliary Deadbolts

OTHER PARTS & SCREW PACKS

	Description	Service Part #	Service Part List Price
	Cylinder Cover for QDB288 Key Control	8Q00453	2.40
	Mounting screws for QDB288 Key Control	8Q00477	1.60
	Torque blade for QDB288 Key Control	8Q00476	1.60
	Gear assembly for QDB288 Key Control	8Q00474	6.00
P	Screws for gear assembly for QDB288 Key Control	8Q00475	1.40
	Reset Cradle for Re-Key cylinders	8Q00484	39.00
BY ROBERT	QDB288 Key Control Rotation Tool	8Q00523	4.30

QED100 Series | Grade 1 | Heavy Duty Exit Devices



^{*} Applies to Vertical Rods only.

Example

If you ordered: QED115 36" 7FT 313AN BF KD

You would get: Grade 1 Heavy Duty Architectural Surface Vertical Rod Exit Device with Cylinder Dogging for a 7 Foot Door, in Anodized Duronodic Bronze finish. SFIC "F" Keyway, Keyed Different.

^{**} Applies to Cylinder Dogged only.

⁺ HC is only available for QED111-QED116.

QED100 Series | Grade 1 | Heavy Duty Exit Devices



Model/Series	Functions	Chulo	C Ot	List Price	
wiodel/Series	Functions	Style	Case Qty	626	605, 313AN
QED111	Rim - Hex Dog		1	850.00	884.00
QED112	Rim - Cylinder Dog		1	902.00	936.00
QED113	Rim - Fire Rated		1	909.00	943.00
QED114	SVR - Hex Dog	7FT	1	1120.00	1154.00
QED115	SVR - Cylinder Dog	7FT	1	1172.00	1206.00
QED116	SVR - Fire Rated	7FT	1	1178.00	1212.00
QED117	SVR Less Bottom Rod - Hex Dog	7FT	1	1085.00	1119.00
QED118	SVR Less Bottom Rod - Cylinder Dog	7FT	1	1137.00	1171.00
QED119	SVR Less Bottom Rod - Fire Rated	7FT	1	1143.00	1177.00
QED124	CVR - Hex Dog	7FT	1	1178.00	1212.00
QED125	CVR - Cylinder Dog	7FT	1	1229.00	1263.00
QED126	CVR - Fire Rated	7FT	1	1238.00	1272.00
QED127	CVR - LBR - Hex Dog	7FT	1	1161.00	1195.00
QED128	CVR - LBR - Cylinder Dog	7FT	1	1212.00	1246.00
QED129	CVR - LBR - Fire Rated	7FT	1	1219.00	1253.00

Less Cylinder		List Price
LC	Less Cylinder	Deduct 47.00

	Options	Add
8FT	Vertical rod kit for 8FT door application	37.00
48"	48" Device (Consult factory for lead-time)	43.00
НС	Hurricane Compliant Rim	90.00
	Hurricane Compliant SVR	19.00

NOTES:

All LBR fire rated devices include a bottom fire bolt. Consult factory for lead times on 605 finish.

QED100 Series | Grade 1 | Heavy Duty Exit Devices

ELECTRIFIED OPTIONS (CONSULT FACTORY FOR LEAD TIMES)



QED 100 Series

Model #	Description	
QEDLR	Electrified Latch Retraction (LR) allows for the remote unlatching of exit devices. Continuous duty solenoids retract latches momentarily or for extended periods of time. Requires the use of power supply 8Q00312 or 8Q00313.	849.00
QEDED	Electrified Dogging (ED) allows continuous latch retraction and dogging simultaneously. ED requires first time mechanical activation after which the push bar will continuously hold the push bar and latch retracted. When power is removed or interrupted from the device, the latch bolt will extend and push bar will release. Uses power supply 8Q00314 (on page 50)	732.00
QEDX	Request to Exit (X) is an SPDT (Single Pole Double Throw) switch which monitors the push bar of the exit device. The X switch can be used to activate a door alarm, control a magnetic locking device, shunt a door alarm or signal a control console when the push bar is depressed.	271.00
QEDLRX	Electrified Latch Retraction (LR) device with a Request to Exit (X) switch. Requires the use of power supply 8Q00312 or 8Q00313.	1054.00
QEDEDX	Electrified Dogging (ED) device with a Request to Exit (X) switch. Uses power supply 8Q00314 (on page 50)	938.00

POWER SUPPLY OPTIONS (CONSULT FACTORY FOR LEAD TIMES)

Model #	Description	List Price Adder
8Q00312	Power supply for Electronic Latch Retraction Devices (LR/LRX)	857.00
8Q00313	Power supply with Day/Night mode for Electronic Latch Retraction Devices (LR/LRX)	975.00

Electrified Product Specifications

- Consult Factory for lead times
- Electrification prices should be added to price of device
- · Continuous duty solenoids
- Lifetime warranty on exit device; 1 year warranty on electronic components
- LR or LRX requires power supply 8Q00312 or 8Q00313
- Minimum door width 36"
- LR and ED requires the removal of mechanical dogging mechanism
- Options can be used in any Hex Dog or Fire Rated QED 100 Series Device (How to order example: QED111LR 36"626)

Power Supply Specifications (10" x 10" x 4.25")

8000312

- Provides power for up to two LR or LRX devices
- Supplied with wiring diagram in detailed instructions
- · Automatic door operator interface
- Independent control of single exit devices (one or two single doors) or sequential operation of two devices (pair of doors) field adjustable latch retraction time delay
- 24VDC or 12 VDC auxiliary power, unfiltered & unregulated
 8000313

• Same as 8Q00312 with the addition of a day/night mode

 Provides separate input for retracting one exit device or two exit devices sequentially without activating the auto door operator.
 While the latches are held retracted auto operator can be activated independently from a different output.

QED200 Series | Grade 1 | Heavy Duty Narrow Stile Exit Devices



NOTES:

Rim devices with ALS Strike and SVR devices require minimum stile width of 2". Rim devices with HMS and CVR devices require minimum stile wide of 3.5".

Example

If you ordered: QED215 36" 7FT 626 BF KD

You would get: Grade 1 Heavy Duty Narrow Stile Surface Vertical Rod Exit Device with Cylinder Dogging for a 7 Foot Door, in Brushed Chrome finish, SFIC "F" Keyway, Keyed Different.

^{**} Applies to Cylinder Dogged only.

[†] QED213 available with HMS strike only.

QED200 Series | Grade 1 | Heavy Duty Narrow Stile Exit Devices



Model/Series	Functions	Style	Case Qty	List Price	
				626	605, 313AN
QED211	Rim - Hex Dog		1	994.00	1030.00
QED212	Rim - Cylinder Dog		1	1043.00	1079.00
QED213	Rim - Fire Rated		1	1051.00	1087.00
QED214	SVR - Hex Dog	7FT	1	1343.00	1379.00
QED215	SVR - Cylinder Dog	7FT	1	1391.00	1427.00
QED216	SVR - Fire Rated	7FT	1	1399.00	1435.00
QED217	SVR Less Bottom Rod - Hex Dog	7FT	1	1307.00	1343.00
QED218	SVR Less Bottom Rod - Cylinder Dog	7FT	1	1355.00	1391.00
QED219	SVR Less Bottom Rod - Fire Rated	7FT	1	1363.00	1399.00
QED224	CVR - Hex Dog	7FT	1	1392.00	1428.00
QED225	CVR - Cylinder Dog	7FT	1	1440.00	1476.00
QED226	CVR - Fire Rated	7FT	1	1449.00	1485.00
QED227	CVR - LBR - Hex Dog	7FT	1	1361.00	1397.00
QED228	CVR - LBR - Cylinder Dog	7FT	1	1410.00	1446.00
QED229	CVR - LBR - Fire Rated	7FT	1	1418.00	1454.00

Less Cylinder		List Price	
LC	Less Cylinder	Deduct 47.00	

Options		Add
8FT	Vertical rod kit for 8FT door application	34.00
48"	48" Device (Consult factory for lead-time)	41.00

^{*} QED213 available with HMS strike only.

NOTES:

All LBR fire rated devices include a bottom fire bolt.

Consult factory for lead times on 605 finish.

Rim devices with ALS Strike and SVR devices require minimum stile width of 2".

Rim devices with HMS and CVR devices require minimum stile wide of 3.5".

QED100/200 Series | Grade 1 | Heavy Duty Exit Devices

LATCH & ROD PARTS (SPECIFY FINISH)

	Description	Service Part #	List Price
	Top Rod Latch for SVR & LBR - QED100/200 (requires screw pack 8Q00268 - see QED100/200 Other Parts & Screw Packs)	8Q00256	132.00
	Top Rod Latch for CVR - QED100 (requires screw pack 8Q00278 - see QED100/200 Other Parts & Screw Packs)	8Q00271	132.00
	Top Rod Latch for CVR - QED200 (requires screw pack 8Q00278 - see QED100/200 Other Parts & Screw Packs)	8Q00584	99.00
	Bottom Rod Latch for SVR - QED100/200 (requires screw pack 8Q00268 - see QED100/200 Other Parts & Screw Packs)	8Q00257	132.00
	Bottom Rod Latch for CVR - QED100 (requires screw pack 8Q00278 - see QED100/200 Other Parts & Screw Packs)	8Q00272	132.00
mn j	Bottom Rod Latch for CVR - QED200 (requires screw pack 8Q00278 - see QED100/200 Other Parts & Screw Packs)	8Q00585	99.00
	Fire Latch for QED100/200 LBR Fire Rated * Can only be used with fire rated LBR devices.	8Q00279	70.00
NO IMAGE	Bottom Rod for SVR - QED100/200 (requires screw pack 8Q00268 - see QED100/200 Other Parts & Screw Packs)	8Q00258	31.00
NO IMAGE	Bottom Rod for CVR - QED100/200	8Q00280	31.00
NO IMAGE	7'Top Rod for SVR & LBR - QED100/200	8Q00259	31.00
NO IMAGE	7'Top Rod for CVR - QED100/200	8Q00281	31.00
NO IMAGE	8'Top Rod for SVR & LBR - QED100/200	8Q00260	37.00
NO IMAGE	8'Top Rod for CVR - QED100/200	8Q00282	37.00
NO IMAGE	QED100/200 Series SVR & LBR, 7'Top Rod Cover Set (includes top rod and base plate) (requires screw pack 8Q00261 - see QED100/200 Other Parts & Screw Packs)	8Q00249	61.00
NO IMAGE	QED100/200 Series SVR & LBR, 8'Top Rod Cover Set (includes cover and base plate) (requires screw pack 8Q00261 - see QED100/200 Other Parts & Screw Packs)	8Q00250	66.00
NO IMAGE	QED100/200 Series SVR, Bottom Rod Cover Set (includes cover and base plate) (requires screw pack 8Q00261- see QED100/200 Other Parts & Screw Packs)	8Q00251	55.00

QED100/200 Series | Grade 1 | Heavy Duty Exit Devices

STRIKE PARTS

Description	Service Part #	List Price
Strike Kit for Rim Panic - QED100/200 (includes mounting hardware)	8Q00254	31.00
Strike Kit for Rim Fire Rated - QED100/200 (includes mounting hardware)	8Q00255	37.00
Double Door Strike Kit for Rim - QED111 & QED112 (includes mounting hardware)	8Q00269	55.00
Strike Kit for Top Latch for SVR Panic - QED100/200 (includes mounting hardware)	8Q00247	43.00
Strike Kit for Top Latch for CVR Panic - QED100/200	8Q00273	43.00
Strike Kit for Top Latch for SVR Fire - QED100/200 (includes mounting hardware)	8Q00248	49.00
Strike Kit for Top Latch for CVR Fire - QED100/200	8Q00274	49.00
Strike Kit for Bottom Latch for SVR/CVR Panic - QED100/200 (includes mounting hardware)	8Q00265	43.00
Strike Kit for Bottom Latch for SVR/CVR Fire - QED100/200 (includes mounting hardware)	8Q00266	43.00
Strike Shim Kit for QED100/200 Series Rim Devices - 1 Piece	8Q00285	6.30
Blade Stop Strike For Aluminum Door Application - QED200	S988	80.00

QED100/200 Series | Grade 1 | Heavy Duty Exit Devices

OTHER PARTS & SCREW PACKS

	Description	Service Part #	Qty	List Price
	QED100/200 Series End Cap (Specify finish)	8Q00264	1	31.00
	QED100/200 Series End Cap Bracket and Screw Pack	8Q00246	1	14.00
	QED100/200 Series SVR & LBR, Top & Bottom Latch Screw Pack (Specify finish)	8Q00268	1	19.00
	QED100/200 Series SVR & LBR, Rod Cover Screw Pack	8Q00261	1	17.00
	QED100/200 Series SVR & LBR, Latch Cover Screw Pack (Specify finish)	8Q00262	1	6.90
	QED100/200 Series SVR, Rod Connector Kit (connects top & bottom rod to exit device))	8Q00263	1	19.00
	QED100/200 Series Sex Bolts (Qty 4) (Specify finish)	8Q00267	1	21.00
	QED100/200 Series LBR, Head Cap Plug (black)	8Q00270	1	6.90
000	QED100/200 Series Cylinder Mounting Kit for Cylinder Dog Devices (Specify finish)	8Q00252	1	31.00
	QED100/200 Series Hex Wrench for Hex Dog Devices	8Q00253	1	5.80
(a)o	Standard Cam for Mortise Cylinder	8Q00119	1	4.20
	Cam Mounting Screws for Mortise Cylinders (Qty 2)	8Q00118	1	1.30
	QED100/200 Series CVR Rod Connector	8Q00275	1	19.00
	QED100/200 Series CVR-LBR Rod Connector	8Q00276	1	19.00
T	QED100/200 Series CVR Installation Jig	8Q00277	1	8.10
	QED100/200 Series CVR Latch Screw Pack	8Q00278	1	19.00

QED100/200 Series | Grade 1 | Heavy Duty Exit Devices

THICK DOOR KITS (TDK's)

Thick door kits (TDK's) are used to extend the length of the exit trim spindle for non-standard ($1\frac{3}{4}$ ") thick doors. These kits include appropriate length exit trim spindles and fasteners.

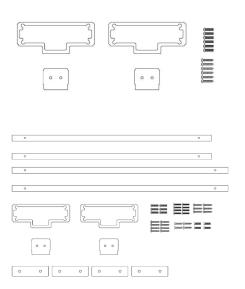




Trim		Door Thic	kness		List Price
IIIII	2"	2 1 /4"	2 1/2"	2 3/4"	LIST Price
QET130					
QET160	8Q00427	8Q00428	8Q00429	8Q00430	21.00
QET180					21.00
QET165	8Q00431	8Q00432	8Q00433	8Q00434	

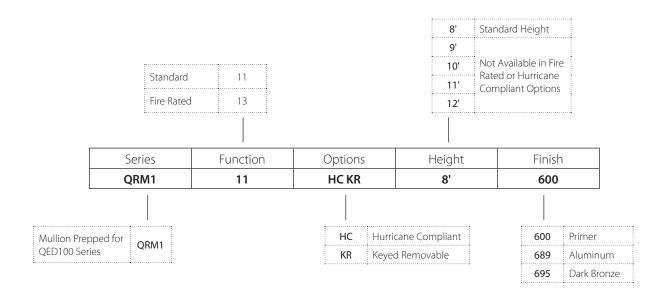
GLASS BEAD KITS (GBK's) (SPECIFY FINISH)

- Glass bead kits (GBK's) are used to shim exit devices off the face of a door with raised glass beads. Each kit contains (2) 1/8" shims
- (total clearance of 1/4") and fasteners.
- Requires the use of a thick door kit (TDK) if using an exit device trim.
- Available finishes: 605, 313, 626



Part #	Model	Finishes	List Price
8Q00414	QED100 Rim and CVR Devices	605, 313AN, 626	66.00
8Q00415	QED100 SVR 7FT Device	605, 313AN, 626	167.00
8Q00416	QED100 SVR 8FT Device	605, 313AN, 626	172.00
8Q00586	QED200 Rim and CVR Device	605	
8Q00546	QED200 Rim and CVR Device	313AN	66.00
8Q00587	QED200 Rim and CVR Device	626	
8Q00548	QED200 SVR 7FT Device	605	
8Q00549	QED200 SVR 7FT Device	313AN	167.00
8Q00550	QED200 SVR 7FT Device	626	
8Q00551	QED200 SVR 8FT Device	605	
8Q00552	QED200 SVR 8FT Device	313AN	172.00
8Q00553	QED200 SVR 8FT Device	626	

QRM100 Series | Grade 1 | Mullions



Example

If you ordered: QRM111 HC KR 8' 600

You would get: Keyed Removable, Hurricane Compliant mullion, 8' height, with Primer finish. Prepped for QED100 Series strike.

QRM100 Series | Grade 1 | Mullions

Applications

Hurricane Compliant

QRM111 HCKR OR QRM113 HCKR

Use with Rim Exit Devices on pairs of doors.

Product Specifications

- 2"x 3" (51 mm x 76 mm) steel mullion tube. 1/8" wall thickness.
- Hurricane: 2" x 3" steel mullion tube. 5/16" wall thickness.
- Size: Standard for openings 8'0" high, field sizeable for openings less than 8'0". 9', 10', 11' & 12' also available and are field sizeable.
- Mullion is pre-prepped for QED100 Series Exit Devices
- Fire and Hurricane Rating 8' 0" high max.
- Available Finishes: Primer (600), Aluminum (689) and Dark Bronze (695)



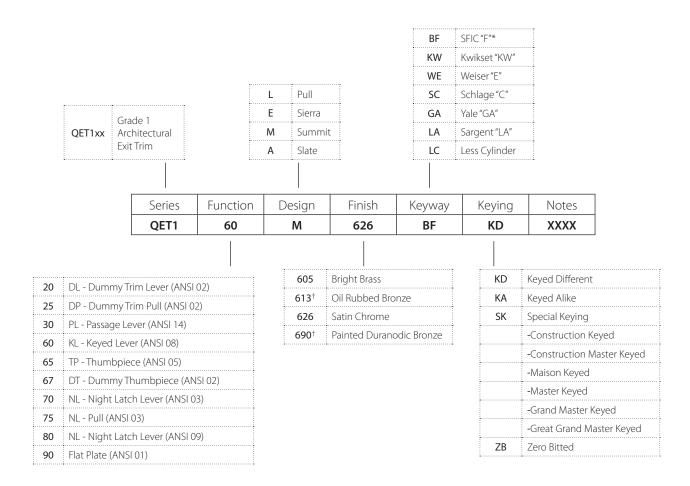
KEYED REMOVEABLE MULLIONS (CONSULT FACTORY FOR LEAD TIMES)

Order#	Description	Lis	t Price			
Order#	Description	600	689, 695			
	Mullion Tube, Cap, Base, Fasteners. Cylinder not included. Keyed Removable					
Mullions utilize St	tandard Rim Cylinders. Reference Cylinders, Keys & Keying section for more details.					
QRM111 KR*	Keyed Removable Mullion	987.00	1109.00			
QRM111 HC KR	Hurricane Compliant, Keyed Removable Mullion	1272.00	1356.00			
QRM113 KR	Fire Rated, Keyed Removable Mullion	1188.00	1272.00			
QRM113 HC KR	Fire Rated, Hurricane Compliant, Keyed Removable Mullion	1436.00	1387.00			
	*NOTE: For heights greater than 8′, add \$17 for each additional 12″.					

REMOVEABLE MULLIONS (CONSULT FACTORY FOR LEAD TIMES)

Order#	Description	List Price	
	Description	600	689, 695
	Mullions include: Mullion Tube, Cap, Base, Fasteners		
QRM111 *	Removable Mullion	575.00	657.00
QRM111 HC	Hurricane Compliant, Removable Mullion	820.00	902.00
QRM113	Fire Rated, Removable Mullion	740.00	820.00
QRM113 HC	Fire Rated, Hurricane Compliant, Removable Mullion	987.00	1067.00

QET100 Series | Grade 1 | Heavy Duty Exit Trims



Example

If you ordered: QET160 M 626 BF KD

You would get: Grade 1 Escutcheon Trim Lever, Summit design, Satin Chrome Finish SFIC "F" Keyway, Keyed Different. This Trim Matches to the QED100 Series Exit Devices

[†] 613 Finish available for lever escutcheon trims; 690 finish available for escutcheon pull trims

QET100 Series | Grade 1 | Heavy Duty Exit Trims



Escutcheon Trims Sierra (E)

Available in: 605, 613**, 626



Escutcheon Trims Summit (M)

Available in: 605, 613**, 626

Madal/Carias	Functions	Chilo	Coding day Tops	Otre	List Price
Model/Series	Functions	Style	Cylinder Type	Qty	605, 613, 626
QET120	Dummy Escutcheon Lever - ANSI 02	E/M/A	-	6	373.00
QET130	Passage Escutcheon Lever - ANSI 14	E/M/A	-	6	373.00
QET160	Keyed Escutcheon Lever (Classroom) - ANSI 08	E/M/A	Mortise	6	422.00
QET170*	Night Escutcheon Latch (Storeroom) - ANSI 03	E/M/A	Rim	6	422.00
QET180	Night Latch Escutcheon Latch (Storeroom) - ANSI 09	E/M/A	Mortise	6	422.00

NOTES:

* Not recommended for use on exit devices with vertical rods.

** 613 Finish trims match 313 finish exit devices.

Consult factory for lead times on 605 finish.

Escutcheon Trims Pull & Flat Plates



Dummy Pull QET125



Thumb Piece QET165



Dummy Thumb Piece QET167



Night Latch Pull QET175



Flat Plate QET190

	Escutcheon Trims Pull & Flat Plates					
	ESCULCIEON THINS PUIL & Flat Plates					
Model/Series	Functions	Style	Cylinder Type	Qty	605, 626, 690	
QET125	Dummy Escutcheon Pull - ANSI 02	L	-	6	120.00	
QET165*	Thumbpiece Escutcheon Pull - ANSI 05	L	Mortise	6	277.00	
QET167	Dummy Thumbpiece Escutcheon Pull - ANSI 02	L	-	6	120.00	
QET175*	Night Latch Escutcheon Pull - ANSI 03	L	Rim	6	168.00	
QET190	Flat Escutcheon Plate - ANSI 01	L	-	6	71.00	

	Less Cylinder	
LC	Less Cylinder	Deduct 47.00

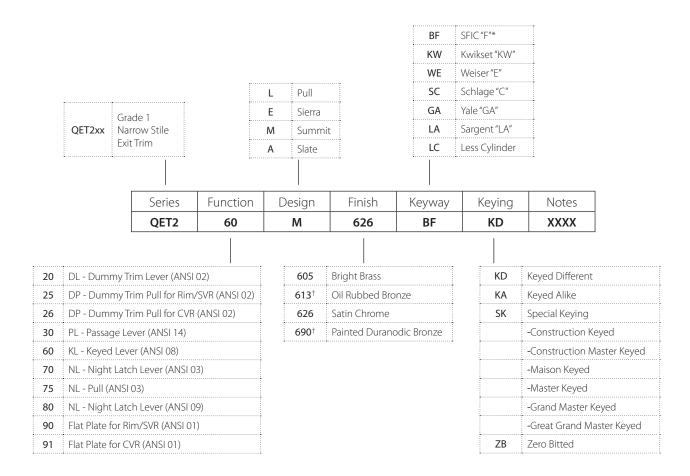
NOTES:

Consult factory for lead times on 605 finish.

^{*} Not recommended for use on exit devices with vertical rods.

^{** 613} Finish trims match 313 finish exit devices.

QET200 Series | Grade 1 | Heavy Duty Narrow Stile Exit Trims



Example

Price List 65CH

If you ordered: QET260 M 626 BF KD

You would get: Grade 1 Escutcheon Trim Lever, Summit design, Satin Chrome Finish SFIC "F" Keyway, Keyed Different. This Trim Matches to the QED200 Series Exit Devices

[†] 613 Finish available for lever escutcheon trims; 690 finish available for escutcheon pull trims

QET200 Series | Grade 1 | Heavy Duty Narrow Stile Exit Trims



Escutcheon Trims Sierra (E)

Available in: 605, 613**, 626



Escutcheon Trims Summit (M)

Available in: 605, 613**, 626



Escutcheon Trims Slate (A)

Available in: 605, 613**, 626

Model/Series	Functions	Style	Cylinder Type	Qty	List Price
Model/ Series	runctions	Style	Cyllider Type	Qty	605, 613, 626
QET220	Dummy Escutcheon Lever - ANSI 02	E/M/A	-	6	373.00
QET230	Passage Escutcheon Lever - ANSI 14	E/M/A	-	6	373.00
QET260	Keyed Escutcheon Lever (Classroom) - ANSI 08	E/M/A	Mortise	6	422.00
QET270*	Night Escutcheon Latch (Storeroom) - ANSI 03	E/M/A	Rim	6	422.00
QET280	Night Latch Escutcheon Latch (Storeroom) - ANSI 09	E/M/A	Mortise	6	422.00

NOTES:

* Not recommended for use on exit devices with vertical rods.

** 613 Finish trims match 313 finish exit devices.

Consult factory for lead times on 605 finish.

Escutcheon Trims Pull & Flat Plates

Available in: 605, 626, 690



Dummy Pull QET225



Night Latch Pull QET275



QET290

Escutcheon Trims Pull & Flat Plates					List Price
Model/Series	Functions	Style	Cylinder Type	Qty	605, 626, 690
QET225	Dummy Escutcheon Pull for Rim/SVR - ANSI 02	L	-	6	120.00
QET226	Dummy Escutcheon Pull for CVR - ANSI 02	L	-	6	120.00
QET275*	Night Latch Escutcheon Pull - ANSI 03	L	Rim	6	168.00
QET290	Flat Escutcheon Plate for Rim/SVR - ANSI 01	L	-	6	71.00
QET291	Flat Escutcheon Plate for CVR - ANSI 01	L	-	6	71.00

	Less Cylinder	List Price
LC	Less Cylinder	Deduct 47.00

NOTES:

Consult factory for lead times on 605 finish.

^{*} Not recommended for use on exit devices with vertical rods.

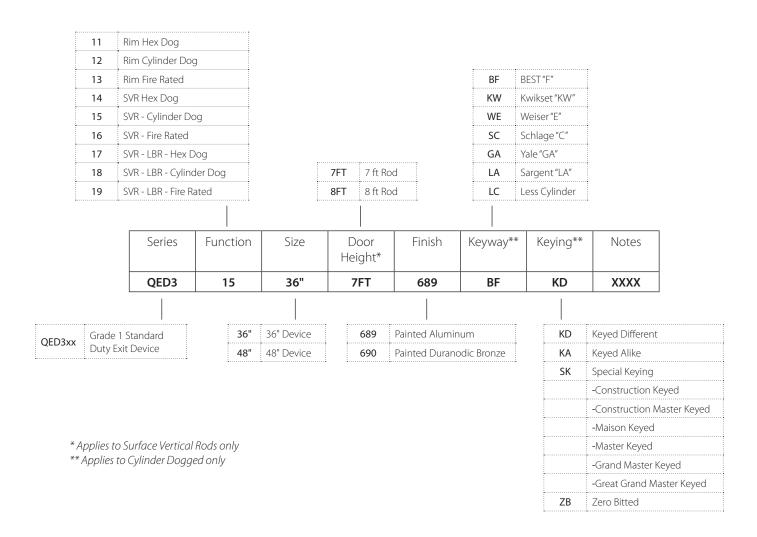
^{** 613} Finish trims match 313 finish exit devices.

QET100/200 Series | Grade 1 | Heavy Duty Exit Trims

OTHER PARTS & SCREW PACKS

	Description	Service Part #	Qty	List Price
	QET100/200 Series Screw Pack and Square Pin for Escutcheon Trims	8Q00132	1	4.20
9	QET100/200 Series Screw Pack for Pull Plates	8Q00134	1	1.10
000	QET100/200 Series Cylinder Mounting Kit (Specify finish)	8Q00135	1	21.00
	QET100/200 Series Cylinder Lock and Screw Packfor Thumb Piece Pulls - (Specify finish)	8Q00136	1	5.20
	QET100/200 Series Sex Nuts for Flat Plate - (Qty 2) (Specify finish)	8Q00139	1	5.20
	Rim Cylinder Tailpiece	8Q00140	1	2.30
ZIIIIIIZ	Rim Cylinder Tailpiece – Thick Door (Measures 2-3/8")	8Q00480	1	2.30
(9)	Standard Cam for Mortise Cylinder	8Q00119	1	4.20
	Cam Mounting Screws for Mortise Cylinders (Qty 2)	8Q00118	1	1.30
NO IMAGE	Rim Cylinder Retaining Cup	8Q00529	1	5.20

QED300 Series | Grade 1 | Standard Duty Exit Devices



Example

If you ordered: QED315 36" 7FT 689 BF KD


You would get: Grade 1 Standard Duty Surface Vertical Rod Exit Device 36", with Cylinder Dogging

for a 7 Foot Door, in Painted Aluminum finish. SFIC "F" Keyway, Keyed Different.

QED300 Series | Grade 1 | Standard Duty Exit Devices

Standard Duty Exit Device

Available in: 689 & 690



Model/Series	Functions	Chulo	Casa Otru	List Price
Model/ Series	runctions	Style	Case Qty	689, 690
QED311	Rim - Hex Dog		4	253.00
QED312	Rim - Cylinder Dog		4	302.00
QED313	Rim - Fire Rated		4	343.00
QED314	Surface Vertical Rod - Hex Dog	7FT	4	417.00
QED315	Surface Vertical Rod - Cylinder Dog	7FT	4	467.00
QED316	Surface Vertical Rod - Fire Rated	7FT	4	530.00
QED317	Surface Vertical Rod Less Bottom Rod - Hex Dog	7FT	4	404.00
QED318	Surface Vertical Rod Less Bottom Rod - Cylinder Dog	7FT	4	454.00
QED319*	Surface Vertical Rod Less Bottom Rod - Fired Rated	7FT	4	530.00

	Less Cylinder	List Price
LC	Less Cylinder	Deduct 47.00

Trim Options		List Price
8FT	Vertical rod kit for 8FT door application	Add 13.00
48"	48" Device	Add 19.00

NOTES:

^{*}QED319 Includes Bottom Fire Latch.

QED300 Series | Grade 1 | Standard Duty Exit Devices

LATCH & ROD PARTS (SPECIFY FINISH)

Description	Service Part #	List Price
Top Rod Latch for SVR & LBR - QED314-QED319 (requires screw pack 8Q00130 - see QED300 Other Parts & Screw Packs)	8Q00111	87.00
Bottom Rod Latch for SVR - QED314 & QED315 (requires screw pack 8Q00130 - see QED300 Other Parts & Screw Packs)	8Q00112	87.00
Bottom Rod Latch for SVR Fire Rated - QED316 (requires screw pack 8Q00130 - see QED300 Other Parts & Screw Packs)	8Q00113	87.00
Fire Latch for QED319 SVR-LBR-Fire Rated *Can only be used with Fire Rated LBR devices.	8Q00279	70.00
Top Rod for SVR & LBR - QED314 - QED319 (7 Foot)	8Q00114	30.00
Top Rod for SVR & LBR - QED314 - QED319 (8 Foot)	8Q00115	35.00
Bottom Rod for SVR - QED314, QED315, QED316	8Q00116	30.00

QED300 Series | Grade 1 | Standard Duty Exit Devices

STRIKE PARTS

Description	Service Part #	List Price
Strike for Rim Panic - QED311 & QED312 (includes mounting hardware)	8Q00120	22.00
Strike for Rim Fire Rated - QED313 (includes mounting hardware)	8Q00121	22.00
Double Door Strike for Rim Panic - QED311 & QED312 (includes mounting hardware)	8Q00208	52.00
Strike for Top Latch for SVR & LBR - QED314 - QED319 (includes mounting hardware)	8Q00128	22.00
Strike for Bottom Latch for SVR - QED314, QED315 & QED316 (includes mounting hardware)	8Q00127	22.00
Strike Shim Kit for Rim Devices - 1 piece (2 3/8" Backset for QED300 series)	8Q00285	6.30
Strike Shim Kit for Rim Devices - 4 piece (2 3/4" Backset for QED300 series)	8Q00286	19.00

QED300 Series | Grade 1 | Standard Duty Exit Devices

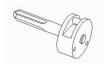
OTHER PARTS & SCREW PACKS

	Description	Service Part #	Qty	List Price
	QED300 Series Rim, Head Cap (Specify finish)	8Q00109	1	42.00
	QED300 Series SVR, Head Cap (Specify finish)	8Q00110	1	42.00
	Standard Cam for Mortise Cylinder	8Q00119	1	4.20
	Cam Mounting Screws for Mortise Cylinders (Qty 2)	8Q00118	1	1.30
	QED300 Series Cylinder Mounting Kit for Cylinder Dog Device - QED312, QED315 & QED318 (Specify finish)	8Q00122	1	21.00
	QED300 Series LBR, Head Cap Plug (black)	8Q00117	1	1.30
	QED300 Series Hex Wrench for Hex Dog Devices - QED311, QED314 & QED317	8Q00124	1	1.30
	QED300 Series Device Mounting Screw Pack	8Q00125	1	4.60
	QED300 Series SVR & LBR, Rod Holder Brackets and Screw Pac- QED314 - QED319 (Specify finish)	8Q00126	1	4.60
Dominion Dominion	QED300 Series SVR & LBR, Top & Bottom Latch Screw Pac (Specify finish)	8Q00130	1	4.60
	QED300 Series Sex Bolts (Qty 4) (Specify finish)	8Q00131	1	5.70
9p	QED300 Series End Cap (Specify finish)	8Q00123	1	21.00

QED300 Series | Grade 1 | Standard Duty Exit Devices

THICK DOOR KITS (TDK's)

Thick door kits (TDK's) are used to extend the length of the exit trim spindle for non-standard ($1\frac{1}{4}$ ") thick doors. These kits include appropriate length exit trim spindles and fasteners.

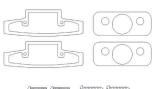




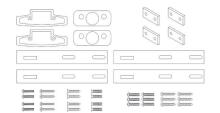
Tuina	Door Thickness				Liet Duies
Trim	2" 2 1/4" 2 1/2"				List Price
QET330					
QET360	8Q00419	8Q00420	8Q00421	8Q00422	10.00
QET370					18.00
QET365	8Q00423	8Q00424	8Q00425	8Q00426	

GLASS BEAD KITS (GBK's) (SPECIFY FINISH)

- Glass bead kits (GBK's) are used to shim exit devices off the face of a door with raised glass beads. Each kit contains (2) $\frac{1}{8}$ " shims (total clearance of $\frac{1}{4}$ ") and fasteners.
- Requires the use of a thick door kit (TDK) if using an exit device trim.
- Available finishes: 689, 690

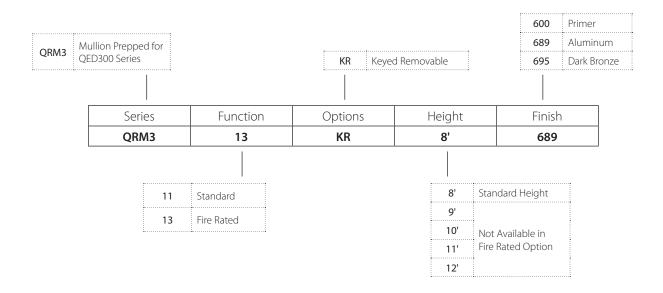






Part #	Device Type	Model	Finishes	List Price
8Q00411	RIM	QED311, QED312, QED313	600 % 600	40.00
8Q00412	SVR	QED314, QED315, QED316	689 & 690	52.00

QRM300 Series | Grade 1 | Mullions



Example

If you ordered: QRM313 KR 8' 689

You would get: Keyed Removable, Fire Rated mullion, 8' height, with Aluminum finish. Prepped for QED300 Series strike.

QRM300 Series | Grade 1 | Mullions

Applications

Removable Keyed Mullion

Use with Rim Exit Devices on pairs of doors.

Product Specifications

- 2"x 3" (51 mm x 76 mm) steel mullion tube. 1/8" wall thickness.
- Size: Standard for openings 8'0" high, field sizeable for openings less than 8'0". 9', 10', 11' & 12' also available and are field sizeable.
- Mullion is pre-prepped for QED300 Series Exit Devices.
- Fire Rating 8' 0" high max.
- Available Finishes: Primer (600), Aluminum (689) and Dark Bronze (695)



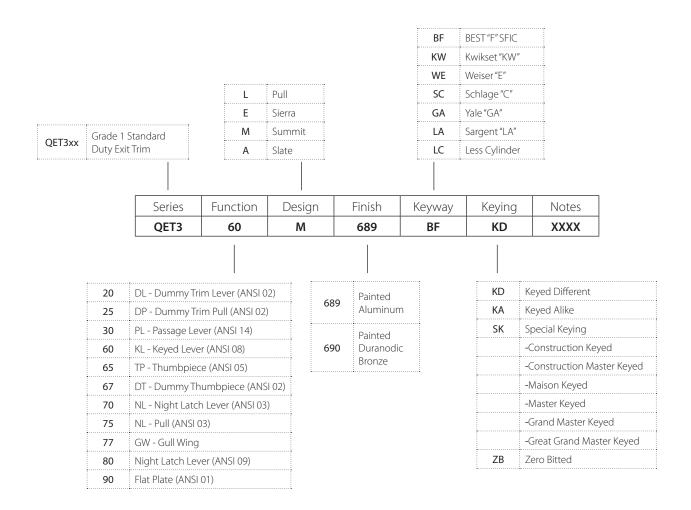
KEYED REMOVABLE MULLIONS (CONSULT FACTORY FOR LEAD TIMES)

Order#	Description	List Price		
	Description	600	689,695	
	Mullions include: Mullion Tube, Cap, Base, Fasteners. Cylinder not included. Keyed Removable Mullions utilize Standard Rim Cylinders. Reference Cylinders, Keys & Keying section for more details.			
QRM311 KR*	Keyed Removable Mullion	969.00	1087.00	
QRM313 KR	Fire Rated, Keyed Removable Mullion	1165.00	1248.00	
*NOTE: For heights greater than 8', add \$17 for each additional 12".				

REMOVABLE MULLIONS (CONSULT FACTORY FOR LEAD TIMES)

Order#	Description	List Price		
Order#	Description	600	689,695	
	Mullions include: Mullion Tube, Cap, Base, Fasteners.			
QRM311 *	Removable Mullion	564.00	642.00	
QRM313	QRM313 Fire Rated, Removable Mullion		805.00	
*NOTE: For heights greater than 8', add \$17 for each additional 12".				

QET300 Series | Grade 1 | Standard Duty Exit Trims



Example

If you ordered: QET360 M 689 BF KD

You would get: Grade 1 Escutcheon Trim Lever, Summit design, Aluminum Finish SFIC "F" Keyway, Keyed Different. This Trim Matches to the QED300 Series Exit Devices

QET300 Series | Grade 1 | Standard Duty Exit Trims



Escutcheon Trims Sierra (E)

Available in: 689, 690



Escutcheon Trims Summit (M)

Available in: 689, 690

Model/Series	Functions	Style	Calling day Town	Qty	List Price
Model/Series			Cylinder Type		689, 690
QET320	Dummy Escutcheon Lever - ANSI 02	E/M/A	-	12	165.00
QET330	Passage Escutcheon Lever - ANSI 14	E/M/A	-	12	165.00
QET360	Keyed Escutcheon Lever (Classroom) - ANSI 08	E/M/A	Mortise	12	214.00
QET370*	Night Latch Escutcheon Latch (Storeroom) - ANSI 03	E/M/A	Mortise	12	214.00
QET380	Night Latch Escutcheon Latch (Storeroom) - ANSI 09	E/M/A	Mortise	12	214.00

NOTES:

Escutcheon Trims Pull & Flat Plates

Available in: 689, 690



Dummy Pull QET325



Thumb Piece QET365



Dummy Thumb Piece QET367



Night Latch Pull QET375



Gull Wing Pull QET377



Flat Plate QET390

Escutcheon Trims Pull & Flat Plates							
	Escutcheon Trims Pull & Flat Plates						
Model/Series	Functions	Style	Cylinder Type	Qty	689, 690		
QET325	Dummy Escutcheon Pull - ANSI 02	L		12	77.00		
QET365*	Thumb Piece Escutcheon Pull - ANSI 05	L	Mortise	12	231.00		
QET367	Dummy Thumb Piece Escutcheon Pull - ANSI 02	L		12	77.00		
QET375*	Night Latch Escutcheon Pull - ANSI 03	L	Rim	12	125.00		
QET377	Gull Wing Escutcheon Pull	L	Rim	12	79.00		
QET390	Flat Escutcheon Plate - ANSI 01	L		12	42.00		

NOTES:

^{*} Not recommended for use on exit devices with vertical rods.

	Less Cylinder	List Price
LC	Less Cylinder	Deduct 47.00

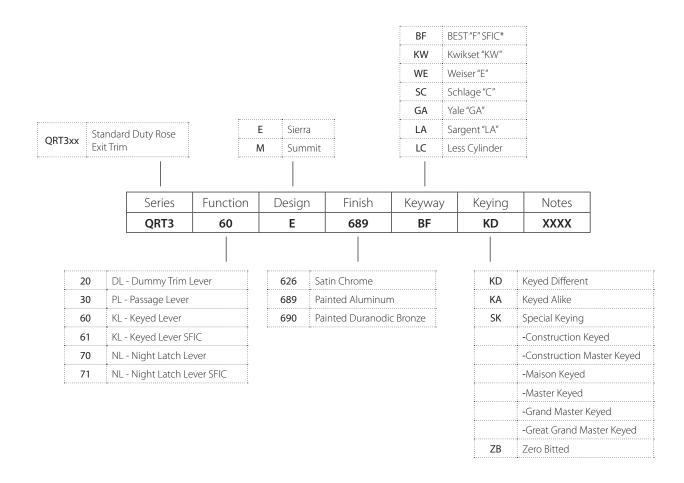
^{*} Not recommended for use on exit devices with vertical rods.

QET300 Series | Grade 1 | Standard Duty Exit Trims

OTHER PARTS & SCREW PACKS

	Description	Service Part #	Qty	List Price
9	QET300 Series Screw Pack for Pull Plates - QET325 & QET375	8Q00134	1	1.10
	QET300 Series Cylinder Lock and Screw Pack for Thumb Piece Pulls - QET365	8Q00136	1	5.20
	QET300 Series Screw Pack, Cylinder Mounting Hardware & Square Pin for Escutcheon Trims - QET360, QET370, QET380	8Q00137	1	8.40
•	QET300 Series Screw Pack & Square Pin for Escutcheon Trims - QET320 & QET330	8Q00206	1	4.20
	QET300 Series Cylinder Collar (Specify finish)	8Q00138	1	22.00
	QET300 Series Sex Nuts for Flat Plate - QET390 (Qty 2) (Specify finish)	8Q00139	1	5.20
	Rim Cylinder Tailpiece	8Q00140	1	2.30
Zmm	Rim Cylinder Tailpiece – Thick Door (Measures 2-3/8")	8Q00480	1	2.30
(9)	Standard Cam for Mortise Cylinder	8Q00119	1	4.20
	Cam Mounting Screws for Mortise Cylinders (Qty 2)	8Q00118	1	1.30
NO IMAGE	Rim Cylinder Retaining Cup	8Q00529	1	5.20

QRT300 Series | Grade 1 | Standard Duty Round Rose Exit Trims



^{*} BEST "F" SFIC only on QRT 361 and QRT 371.

Example

If you ordered: QRT361 E 689 BF KD

You would get: Standard Duty Keyed Lever Round Rose Trim, Sierra Lever, Painted Aluminum Finish, SFIC "F" Keyway, Keyed Different. This Trim Matches to the QED300 Series Exit Devices

QRT300 Series | Grade 1 | Standard Duty Round Rose Exit Trims

Round Rose Trims Summit (M)

Available in: 689, 690







Model / Series	Functions	Chulo	Casa Oty	List Price	List Price
		Style	Case Qty	626	689, 690
QRT320	Dummy Lever	E/M	12	136.00	107.00
QRT330	Passage Lever	E/M	12	136.00	107.00
QRT360	Keyed Lever (Classroom)	E/M	12	172.00	144.00
QRT361	Keyed Lever SFIC (Classroom)	E/M	12	193.00	165.00
QRT370	Night Latch Lever (Storeroom)	E/M	12	172.00	144.00
QRT371	Night Latch Lever SFIC (Storeroom)	E/M	12	193.00	165.00

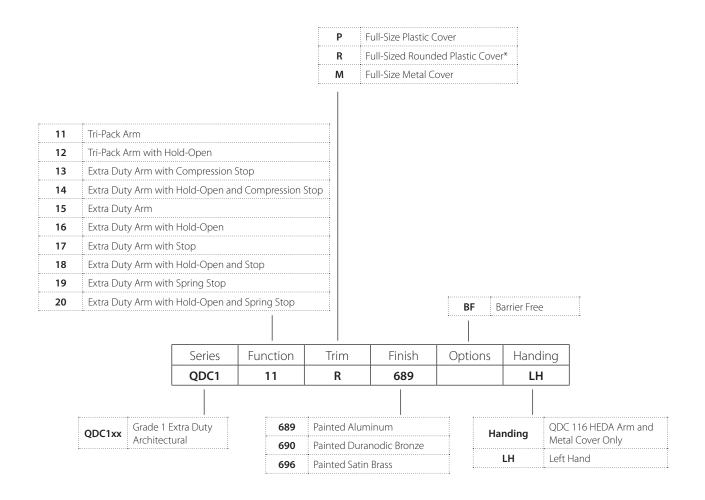
QRT300 Series | Grade 1 | Standard Duty Round Rose Exit Trims

OTHER PARTS & SCREW PACKS

	Description	Service Part #	Qty	List Price
	Tailpiece QRT300 Series	8Q00073	1	2.30
	Screw pack for QRT300 series trims (Specify finish)	8Q00219	1	2.10
	Strike shim kit for rim devices- 1 piece (2 3/8" Backset for QED300 series)	8Q00285	1	6.30
6-6-6-6-	Strike shim kit for rim devices - 4 piece (2 3/4" Backset for QED300 series)	8Q00286	1	19.00

	Less Cylinder	
1.0	Less Cylinder	Deduct 21.00
LC	Less SFIC Cylinder	Deduct 43.00

QDC100 Series | Grade 1 | Extra Duty Door Closers



* R - Ships standard

NOTES:

Sex nuts and self tapping screws come standard with QDC100 series door closers.

Example

If you ordered: QDC111 R 689

You would get: Grade 1 Extra Duty Closer - Full Adjustable (Sized 1-6), Tri-pack Arm with Both Delayed Action & Back Check Standard, Metal Cover, Sex Nuts, Self Tapping Screws, Painted Aluminum finish

QDC100 Series | Grade 1 | Extra Duty Door Closers

Tri-Pack Arm

Available in: 689, 690 & 696



Model/Series	Formations	Othy	List Price
Model/Series	Functions	Qty	689, 690 & 696
QDC111	Tri-Pack Arm	3	326.00
QDC112	Tri-Pack Arm with Hold-Open	1	368.00
QDC113	Extra Duty Arm with Compression Stop	1	382.00
QDC114	Extra Duty Arm with Hold-Open and Compression Stop	1	403.00
QDC115	Extra Duty Arm	1	353.00
QDC116	Extra Duty Arm with Hold-Open	1	373.00
QDC117	Extra Duty Arm with Stop	1	364.00
QDC118	Extra Duty Arm with Hold-Open and Stop	1	384.00
QDC119	Extra Duty Arm with Spring Stop	1	448.00
QDC120	Extra Duty Arm with Hold Open and Spring Stop	1	468.00

	Order With Closer	Description	With Closer	Service Part #	List Price
	SN	Sex Nuts (Qty 4) (Specify finish)	Add 5.70	8Q00097	5.70
	S/TAP	Self Tapping Screws (Specify Finish)	Add 13.00	8Q00436	13.00
	М	QDC100 Series Metal Cover - RH	Add 51.00	8Q01140	51.00
	М	QDC100 Series Metal Cover - LH	Add 51.00	8Q01141	51.00
		Rounded Plastic Cover 689		8Q00540	
NO IMAGE	R	Rounded Plastic Cover 690	N/C	8Q00541	25.00
		Rounded Plastic Cover 696		8Q00542	

NOTES:

Consult factory for lead times on Barrier Free (BF) closers and on 696 finish.

QDC100 Series | Grade 1 | Extra Duty Door Closers

OTHER PARTS & SCREW PACKS (SPECIFY FINISH)

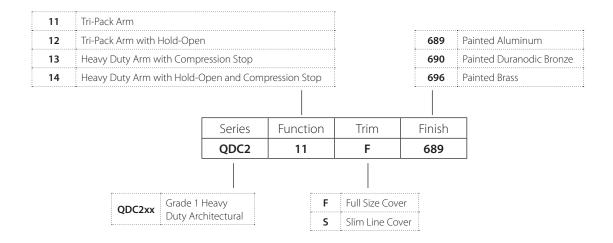
	Description	Service Part#	Qty	List Price
	Tri-Pack Arm (requires screw pack 8Q00457)	8Q00462	1	58.00
	Tri-Pack Arm with Hold-Open (requires screw pack 8Q00458)	8Q00463	1	112.00
	Extra Duty Arm with Compression Stop (requires screw pack 8Q00459)	8Q00464	1	125.00
	Extra Duty Arm with Hold-Open and Compression Stop (requires screw pack 8Q00459)	8Q00465	1	139.00
0 0	Extra Duty Arm (requires screw pack 8Q00460)	8Q00466	1	116.00
	Extra Duty Arm with Hold-Open - Right Hand (requires screw pack 8Q00460)	8Q00467	1	128.00
	Extra Duty Arm with Hold-Open - Left Hand (requires screw pack 8Q00460)	8Q00468	1	128.00
2	Extra Duty Arm with Stop (requires screw pack 8Q00459)	8Q01142	1	119.00
	Extra Duty Arm with Hold-Open and Stop (requires screw pack 8Q00459)	8Q01143	1	132.00
	QDC100 Series Plastic Cover	8Q00461	1	28.00
0 0 0 0 0 0 0 0 0 0 0 0 0 0 0 0 0 0 0 0	Mounting Screw Pack for QDC100 Series	8Q00456	1	23.00
44444 O	Screw Pack for QDC111 Tri-Pack Arm	8Q00587	1	13.00
	Screw Pack for QDC112 Tri-Pack Arm with Hold-Open	8Q00458	1	12.00
	Screw Pack for QDC113 Extra Duty Arm with Hold-Open & QDC114 Extra Duty Arm with Hold-Open and Compression Stop	8Q00459	1	12.00
	Screw Pack for QDC115 Extra Duty Arm & QDC116 Extra Duty Arm with Hold-Open	8Q00460	1	12.00
	QDC100 Drop Plate Kit - Pull Side, Regular Arm (requires screw pack 8Q00473)	8Q00469	1	43.00
000000000000000000000000000000000000000	QDC100 Drop Plate Kit - Push Side, Top Jamb (requires screw pack 8Q00473)	8Q00470	1	43.00
	QDC100 Drop Plate Kit - Push Side, Parallel Arm (requires screw pack 8Q00473)	8Q00471	1	43.00
	QDC100 Drop Plate Kit - Push Side, Top Jamb (requires screw pack 8Q00473)	8Q00472	1	43.00
	Screw Pack for QDC100 Drop Plates	8Q00473	1	2.50

QDC100 Series | Grade 1 | Extra Duty Door Closers

OTHER PARTS & SCREW PACKS (SPECIFY FINISH)

	Description	Service Part #	Qty	List Price
NO IMAGE	Spring Stop Only for Retrofit on QDC113, 114, 117, 118 in Finish 689	8Q00584	1	99.00
NO IMAGE	Spring Stop Only for Retrofit on QDC113, 114, 117, 118 in Finish 690	8Q00585	1	99.00
NO IMAGE	Spring Stop Only for Retrofit on QDC113, 114, 117, 118 in Finish 696	8Q00586	1	66.00
NO IMAGE	Extra Duty Arm with Spring Stop in Finish 689	8Q00534	1	203.00
NO IMAGE	Extra Duty Arm with Spring Stop in Finish 690	8Q00535	1	203.00
NO IMAGE	Extra Duty Arm with Spring Stop in Finish 696	8Q00536	1	203.00
NO IMAGE	Extra Duty Arm with Hold-Open and Spring Stop in Finish 689	8Q00537	1	216.00
NO IMAGE	Extra Duty Arm with Hold-Open and Spring Stop in Finish 690	8Q00538	1	216.00
NO IMAGE	Extra Duty Arm with Hold-Open and Spring Stop in Finish 696	8Q00539	1	216.00

QDC200 Series | Grade 1 | Heavy Duty Door Closers



NOTES:

Sex nuts and self tapping screws come standard with QDC200 series door closers.

Example

If you ordered: QDC211 F 689

You would get: Grade 1 Heavy Duty Slim line Non-Hold Open Door Closer - Full Adjustable (Sized 1-6), Tri-packed Arms with Both Delayed Action & Back Check Standard, Full Sized cover, Painted Aluminum finish, Sex Nuts and Self Tapping Screws

QDC200 Series | Grade 1 | Heavy Duty Door Closers

Tri-Pack Arm

Available in: 689, 690 & 696

Tri-Pack Arm with Hold-Open

Available in: 689, 690 & 696

Heavy Duty Arm with Compression Stop

Available in: 689, 690 & 696

Heavy Duty Arm with Hold-Open and Compression Stop

Available in: 689, 690 & 696









Model / Series	Functions		List Price
	runctions	Qty	689, 690 & 696
QDC211	Tri-Pack Arm	6	231.00
QDC212	Tri-Pack Arm with Hold-Open	6	269.00
QDC213	Heavy Duty Arm with Compression Stop	3	335.00
QDC214	Heavy Duty Arm with Hold-Open and Compression Stop	3	354.00

Order with Closer	Description	With Closer 689, 690 & 696	Service Part #	List Price 689, 690 & 696
F	Full Size Cover (Specify Finish)	NC	8Q00094	20.00
S	Slim Cover (Specify Finish)	NC	8Q00096	20.00
SN	Sex Nuts (Qty 4) (Specify Finish)	Add 5.70	8Q00097	5.70
S/TAP	Self Tapping Screws (Qty 8) (Specify Finish)	Add 13.00	8Q00436	13.00

NOTES:

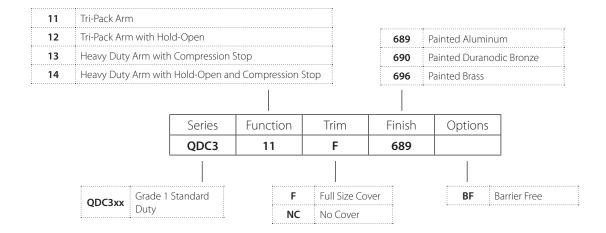
Consult factory for lead times on 696 finish.

QDC200 Series | Grade 1 | Heavy Duty Door Closers

OTHER PARTS & SCREW PACKS (SPECIFY FINISH)

	Description	Service Part #	Qty	List Price
	QDC200 Series Plastic Installation Template	8Q00454	1	37.00
	Tri-Pack Arm (requires screw pack 8Q00100)	8Q00087	1	40.00
	Tri-Pack Arm with Hold-Open (requires screw pack 8Q00099)	8Q00088	1	77.00
	Heavy Duty Arm with Compression Stop (requires screw pack 8Q00098)	8Q00089	1	90.00
	Heavy Duty Arm with Hold-Open and Compression Stop (requires screw pack 8Q00098)	8Q00090	1	99.00
	Pinion Cap - QDC200 Series	8Q00092	1	5.70
	Parallel Arm Bracket (requires screw pack 8Q00102)	8Q00093	1	8.10
4////	Screw Pack for QDC213 Heavy Duty Arm with Compression Stop & QDC214 Heavy Duty Arm with Hold-Open and Compression Stop	8Q00098	1	2.40
	Screw Pack for QDC212 Tri-Pack Arm with Hold Open	8Q00099	1	2.40
	Mounting Screw Pack for QDC200 Series	8Q00100	1	2.40
	Screw Pack for Parallel Arm Bracket	8Q00102	1	2.40
	Self Tapping Screw Pack (Qty 8)	8Q00436	1	13.00
	Small Drop Plate Kit for QDC200 Series, Pull & Push (2.44" x 12.97") Top Jamb & Regular Arm	8Q00105	1	37.00
	Large Drop Plate Kit for QDC200 Series, Pull & Push (3.47" x 12.97") Top Jamb & Regular Arm	8Q00106	1	37.00
	Small Drop Plate Kit for QDC200 Series, Push (2.94" x 12.97") Parallel Arm	8Q00107	1	37.00
•	Large Drop Plate Kit for QDC200 Series, Push Parallel Arm	8Q00108	1	37.00

QDC300 Series | Grade 1 | Standard Duty Door Closers



NOTES:

Sex nuts and self tapping screws come standard with QDC300 series door closers.

Example

If you ordered: QDC311 F 689

You would get: Grade 1 Standard Duty Non-Hold Open Door Closer - Full Adjustable (Sized 1-6), Tri-packed Arms with Both Delayed Action & Back Check Standard, Full Sized cover, Painted Aluminum finish, Sex Nuts and Self Tapping Screws

Price List 65CH

QDC300 Series | Grade 1 | Standard Duty Door Closers

Tri-Pack Arm

Available in: 689, 690 & 696

Tri-Pack Arm with Open Arm

Available in: 689, 690 & 696

Heavy Duty Arm with CompressionStop

Available in: 689, 690 & 696

Heavy Duty Arm with Hold Open and Compression Stop

Available in: 689, 690 & 696









Model / Series	Functions	Qty	List Price
			689, 690 & 696
QDC311	Tri-Pack Arm	6	186.00
QDC312	Tri-Pack Arm with Hold-Open	6	221.00
QDC313	Heavy Duty Arm with Compression Stop	3	286.00
QDC314	Heavy Duty Arm with Hold-Open and Compression Stop	3	303.00

Order With Closer		Description	With Closer	Service Part #	List Price	
	F	Full Size Cover (Specify finish)	Add 20.00	8Q00095	20.00	
	SN	Sex Nuts (Qty 4) (Specify finish)	Add 5.70	8Q00097	5.70	
	S/TAP	Self Tapping Screws (Qty 8)	Add 13.00	8Q00436	13.00	

NOTES:

Consult factory for lead times on Barrier Free (BF) closers and on 696 finish.

QDC300 Series | Grade 1 | Standard Duty Door Closers

OTHER PARTS & SCREW PACKS (SPECIFY FINISH)

	Description	Service Part #	Qty	List Price
The state of the s	QDC300 Series Plastic Installation Template	8Q00455	1	35.00
61 J	Tri-Pack Arm (requires screw pack 8Q00100)	8Q00087	1	40.00
	Tri-Pack Arm with Hold-Open (requires screw pack 8Q00099)	8Q00088	1	77.00
9	Heavy Duty Arm with Compression Stop (requires screw pack 8Q00098)	8Q00089	1	90.00
	Heavy Duty Arm with Hold-Open and Compression Stop (requires screw pack 8Q00098)	8Q00090	1	99.00
	Pinion Cap - QDC300 Series	8Q00092	1	5.70
	Parallel Arm Bracket (requires screw pack 8Q00102)	8Q00093	1	8.10
	Screw Pack for QDC313 Dead Stop (Cush) Arm & QDC314 Dead Stop (Cush) Arm Hold-Open	8Q00098	1	2.40
\$ 91111 111111	Screw Pack for QDC312 Hold-Open Arm	8Q00099	1	2.40
	Mounting Screw Pack for QDC300 Series	8Q00100	1	2.40
	Screw Pack for Parallel Arm Bracket	8Q00102	1	2.40
	Self tapping screw pack (Qty 8)	8Q00436	1	13.00
0	Small Drop Plate Kit for QDC300 Series, (2.38" x 9.76")	8Q00103	1	35.00
	Large Drop Plate Kit for QDC300 Series, (3.27" x 9.76")	8Q00104	1	35.00

Weights & Measurements

						Case Box			Unit Box	
Product	Function	Unit Weight	Case Qty	Pallet Qty	Length	Width	Height	Length	Width	Height
QMS/QME/QM	L SERIES - GRADE 1 MORTISE LOCKS									
			Section	al Trims						
QMS120	Single Dummy Sectional	1.23	4	96	17	14.25	10	13.38	8.63	4
QMS122	Full Dummy Sectional	1.8	4	96	17	14.25	10	13.38	8.63	4
QMS130	Passage Sectional	4.83	4	96	17	14.25	10	13.38	8.63	4
QMS140	Privacy Sectional	5.75	4	96	17	14.25	10	13.38	8.63	4
QMS145	Privacy w/ Deadbolt Sectional	6	4	96	17	14.25	10	13.38	8.63	4
QMS150	Entry Sectional	5.85	4	96	17	14.25	10	13.38	8.63	4
QMS152	Exit Sectional	6.50	4	96	17	14.25	10	13.38	8.63	4
QMS154	Corridor Sectional	6.56	4	96	17	14.25	10	13.38	8.63	4
QMS158	Dormitory Sectional	6.64	4	96	17	14.25	10	13.38	8.63	4
QMS160	Classroom Sectional	5.79	4	96	17	14.25	10	13.38	8.63	4
QMS162	Classroom Security Sectional	6.42	4	96	17	14.25	10	13.38	8.63	4
QMS164	Apartment Sectional	6.42	4	96	17	14.25	10	13.38	8.63	4
QMS170	Storeroom Sectional	5.61	4	96	17	14.25	10	13.38	8.63	4
QMS172	Institutional Sectional	6.20	4	96	17	14.25	10	13.38	8.63	4
QMS174	Store Door Sectional	6.53	4	96	17	14.25	10	13.38	8.63	4
			Escutche	on Trims						
QME120	Single Dummy Escutcheon	2.30	4	96	17	14.25	10	13.38	8.63	4
QME122	Full Dummy Escutcheon	3.80	4	96	17	14.25	10	13.38	8.63	4
QME130	Passage Escutcheon	6.04	4	96	17	14.25	10	13.38	8.63	4
QME140	Privacy Escutcheon	6.44	4	96	17	14.25	10	13.38	8.63	4
QME145	Privacy w/ Deadbolt Escutcheon	6.68	4	96	17	14.25	10	13.38	8.63	4
QME150	Entry Escutcheon	6.93	4	96	17	14.25	10	13.38	8.63	4
QME152	Exit Escutcheon	7.45	4	96	17	14.25	10	13.38	8.63	4
QME154	Corridor Escutcheon	7.51	4	96	17	14.25	10	13.38	8.63	4
QME158	Dormitory Escutcheon	7.65	4	96	17	14.25	10	13.38	8.63	4
QME160	Classroom Escutcheon	6.78	4	96	17	14.25	10	13.38	8.63	4
QME162	Classroom Security Escutcheon	7.41	4	96	17	14.25	10	13.38	8.63	4
QME164	Apartment Escutcheon	7.41	4	96	17	14.25	10	13.38	8.63	4
QME170	Storeroom Escutcheon	6.58	4	96	17	14.25	10	13.38	8.63	4
QME172	Institutional Escutcheon	7.18	4	96	17	14.25	10	13.38	8.63	4
QME174	Store Door Escutcheon	7.52	4	96	17	14.25	10	13.38	8.63	4
			Dead	locks						
QML180	Single Cylinder Deadlock	2.68	10	300	20.87	13.39	7.09	10	5.9	2.36
QML182	Double Cylinder Deadlock	2.95	10	300	20.87	13.39	7.09	10	5.9	2.36
QML184	Single Sided Deadlock	2.28	10	300	20.87	13.39	7.09	10	5.9	2.36
QML186	Classroom Deadlock	2.68	10	300	20.87	13.39	7.09	10	5.9	2.36

Weights & Measurements

						Case Box			Unit Box	
Product	Function	Unit Weight	Case Qty	Pallet Qty	Length	Width	Height	Length	Width	Height
QCL100 SERIES -	GRADE 1 CYLINDRICAL LOCKS									
QCL120	Dummy	1.55	12	432	14	11.75	7.5	6.75	3.75	3.25
QCL130	Passage	4.7	6	192	15.5	12.5	10.25	7.5	9.75	4
QCL135	Communicating	4.8	6	192	15.5	12.5	10.25	7.5	9.75	4
QCL140	Privacy	4.8	6	192	15.5	12.5	10.25	7.5	9.75	4
QCL150	Entry	5	6	192	15.5	12.5	10.25	7.5	9.75	4
QCL151	Entry SFIC	5	6	192	15.5	12.5	10.25	7.5	9.75	4
QCL160	Classroom	5	6	192	15.5	12.5	10.25	7.5	9.75	4
QCL161	Classroom SFIC	5	6	192	15.5	12.5	10.25	7.5	9.75	4
QCL170	Storeroom	5	6	192	15.5	12.5	10.25	7.5	9.75	4
QCL171	Storeroom SFIC	5	6	192	15.5	12.5	10.25	7.5	9.75	4
QCL200 SERIES -	GRADE 2 CYLINDRICAL LOCKS									
QCL220	Dummy	1.2	12	432	14	11.75	7.5	6.75	3.75	3.25
QCL230	Passage	4	6	192	15.5	12.5	10.25	7.5	9.75	4
QCL235	Communicating	4	6	192	15.5	12.5	10.25	7.5	9.75	4
QCL240	Privacy	4.75	6	192	15.5	12.5	10.25	7.5	9.75	4
QCL250	Entry	4.5	6	192	15.5	12.5	10.25	7.5	9.75	4
QCL251	Entry SFIC	4.5	6	192	15.5	12.5	10.25	7.5	9.75	4
QCL260	Classroom	4.5	6	192	15.5	12.5	10.25	7.5	9.75	4
QCL261	Classroom SFIC	4.5	6	192	15.5	12.5	10.25	7.5	9.75	4
QCL270	Storeroom	4.5	6	192	15.5	12.5	10.25	7.5	9.75	4
QCL271	Storeroom SFIC	4.5	6	192	15.5	12.5	10.25	7.5	9.75	4
QCI200 SERIES -	GRADE 2 INTERCONNECT LOCKS									
QCI230	Single Locking	5.5	6	192	15.5	12.25	10.63	9.63	7.5	4
QCI231	Single Locking SFIC	5.5	6	192	15.5	12.25	10.63	9.63	7.5	4
QCI250	Double Locking	5.5	6	192	15.5	12.25	10.63	9.63	7.5	4
QCI251	Double Locking SFIC	5.5	6	192	15.5	12.25	10.63	9.63	7.5	4
QTL200 SERIES -	GRADE 2 TUBULAR LOCKS									
QTL220	Dummy	1.2	12	432	13.75	12.5	7	6	3.75	3.25
QTL230	Passage	2.3	10	320	17	13.25	8.75	8	6	3.25
QTL235	Communicating	2.5	10	320	17	13.25	8.75	8	6	3.25
QTL240	Privacy	2.8	10	320	17	13.25	8.75	8	6	3.25
QTL250	Entry	2.8	10	320	17	13.25	8.75	8	6	3.25
QTL251	Entry SFIC	2.8	10	320	17	13.25	8.75	8	6	3.25
QTL260	Classroom	2.8	10	320	17	13.25	8.75	8	6	3.25
QTL261	Classroom SFIC	2.8	10	320	17	13.25	8.75	8	6	3.25
QTL270	Storeroom	2.8	10	320	17	13.25	8.75	8	6	3.25
QTL271	Storeroom SFIC	2.8	10	320	17	13.25	8.75	8	6	3.25
QDB100 SERIES -	- GRADE 1 DEADBOLTS									
QDB180	Single Cylinder	2.5	12	384	15.75	13.5	6.5	3	4	5
QDB181	Single Cylinder SFIC	2.5	12	384	15.75	13.5	6.5	3	4	5
QDB182	Double Cylinder	2.8	12	384	15.75	13.5	6.5	3	4	5
QDB183	Double Cylinder SFIC	2.8	12	384	15.75	13.5	6.5	3	4	5
QDB186	Classroom	2.5	12	384	15.75	13.5	6.5	3	4	5
QDB187	Classroom SFIC	2.5	12	384	15.75	13.5	6.5	3	4	5

Weights & Measurements

						Case Box			Unit Box	
Product	Function	Unit Weight	Case Qty	Pallet Qty	Length	Width	Height	Length	Width	Height
QDB200 SERIES -	GRADE 2 DEADBOLTS									
QDB280	Single Cylinder	2.3	12	384	15.75	13.5	6.5	3	4	5
QDB281	Single Cylinder SFIC	2.3	12	384	15.75	13.5	6.5	3	4	5
QDB282	Double Cylinder	2.7	12	384	15.75	13.5	6.5	3	4	5
QDB283	Double Cylinder SFIC	2.7	12	384	15.75	13.5	6.5	3	4	5
QDB284	Inside Turnbolt	2	12	384	15.75	13.5	6.5	3	4	5
QDB285	Indicator	1.27	12	384	15.75	13.5	6.5	3	4	5
QDB286	Classroom	2.3	12	384	15.75	13.5	6.5	3	4	5
QDB287	Classroom SFIC	2.3	12	384	15.75	13.5	6.5	3	4	5
QDB288	Key Control	2.25	12	384	15.75	13.5	6.5	3	4	5
QED100 SERIES -	GRADE 1 HEAVY DUTY EXIT DEVICES & TRIMS									
QED111 36"	Rim Hex Dogging	11.7	1	40	36	10.25	5	36	10.25	5
QED112 36"	Rim Cylinder Dogging	11.7	1	40	36	10.25	5	36	10.25	5
QED113 36"	Rim Fire Rated	11.5	1	40	36	10.25	5	36	10.25	5
QED11436"7'	Surface Vertical Rod - Hex Dogging	14.7	1	40	36	10.25	5	36	10.25	5
QED11436"8'	Surface Vertical Rod - Hex Dogging	14.9	1	40	48	10.25	5	48	10.25	5
QED115 36"7'	Surface Vertical Rod - Cylinder Dogging	14.7	1	40	36	10.25	5	36	10.25	5
QED115 36"8'	Surface Vertical Rod - Cylinder Dogging	14.9	1	40	48	10.25	5	48	10.25	5
QED116 36"7'	Surface Vertical Rod - Fire Rated	14.5	1	40	36	10.25	5	36	10.25	5
QED116 36"8'	Surface Vertical Rod - Fire Rated	14.7	1	40	48	10.25	5	48	10.25	5
QED117 36"7'	SVR - Less Bottom Rod - Hex Dogging	14.2	1	40	36	10.25	5	36	10.25	5
QED117 36"8'	SVR - Less Bottom Rod - Hex Dogging	14.4	1	40	48	10.25	5	48	10.25	5
QED118 36"7'	SVR - Less Bottom Rod - Cylinder Dogging	14.2	1	40	36	10.25	5	36	10.25	5
QED118 36"8'	SVR - Less Bottom Rod - Cylinder Dogging	14.4	1	40	48	10.25	5	48	10.25	5
QED119 36"7'	SVR - Less Bottom Rod - Fire Rated	14.7	1	40	36	10.25	5	36	10.25	5
QED119 36"8'	SVR - Less Bottom Rod - Fire Rated	14.9	1	40	48	10.25	5	48	10.25	5
QED124 36"7'	Concealed Vertical Rod - Hex Dogging	14.7	1	40	36	10.25	5	36	10.25	5
QED124 36"8'	Concealed Vertical Rod - Hex Dogging	14.9	1	40	48	10.25	5	48	10.25	5
QED125 36"7'	Concealed Vertical Rod - Cylinder Dogging	14.7	1	40	36	10.25	5	36	10.25	5
QED125 36"8'	Concealed Vertical Rod - Cylinder Dogging	14.9	1	40	48	10.25	5	48	10.25	5
QED126 36"7'	Concealed Vertical Rod - Fire Rated	14.5	1	40	36	10.25	5	36	10.25	5
QED126 36"8'	Concealed Vertical Rod - Fire Rated	14.7	1	40	48	10.25	5	48	10.25	5
QED127 36"7'	CVR - Less Bottom Rod - Hex Dogging	14.2	1	40	36	10.25	5	36	10.25	5
QED127 36"8'	CVR - Less Bottom Rod - Hex Dogging	14.4	1	40	48	10.25	5	48	10.25	5
QED128 36"7'	CVR - Less Bottom Rod - Cylinder Dogging	14.2	1	40	36	10.25	5	36	10.25	5
QED128 36"8'	CVR - Less Bottom Rod - Cylinder Dogging	14.4	1	40	48	10.25	5	48	10.25	5
QED129 36"7'	CVR - Less Bottom Rod - Fire Rated	14.7	1	40	36	10.25	5	36	10.25	5
QED129 36"8'	CVR - Less Bottom Rod - Fire Rated	14.9	1	40	48	10.25	5	48	10.25	5
QED111 48"	Rim Hex Dogging	11.9	1	40	48	10.25	5	48	10.25	5
QED112 48"	Rim Cylinder Dogging	11.9	1	40	48	10.25	5	48	10.25	5
QED113 48"	Rim Fire Rated	11.7	1	40	48	10.25	5	48	10.25	5
QED114 48"7'	Surface Vertical Rod - Hex Dogging	14.9	1	40	48	10.25	5	48	10.25	5
QED114 48"8'	Surface Vertical Rod - Hex Dogging	15.1	1	40	48	10.25	5	48	10.25	5
QED115 48"7'	Surface Vertical Rod - Cylinder Dogging	14.9	1	40	48	10.25	5	48	10.25	5
QED115 48"8'	Surface Vertical Rod - Cylinder Dogging	15.1	1	40	48	10.25	5	48	10.25	5

Weights & Measurements

						Case Box			Unit Box	
Product	Function	Unit Weight	Case Qty	Pallet Qty	Length	Width	Height	Length	Width	Height
QED116 48"7'	Surface Vertical Rod - Fire Rated	14.7	1	40	48	10.25	5	48	10.25	5
QED116 48"8'	Surface Vertical Rod - Fire Rated	14.9	1	40	48	10.25	5	48	10.25	5
QED117 48"7'	SVR - Less Bottom Rod - Hex Dogging	14.4	1	40	48	10.25	5	48	10.25	5
QED117 48"8'	SVR - Less Bottom Rod - Hex Dogging	14.6	1	40	48	10.25	5	48	10.25	5
QED118 48"7'	SVR - Less Bottom Rod - Cylinder Dogging	14.4	1	40	48	10.25	5	48	10.25	5
QED118 48"8'	SVR - Less Bottom Rod - Cylinder Dogging	14.6	1	40	48	10.25	5	48	10.25	5
QED119 48"7'	SVR - Less Bottom Rod - Fire Rated	14.9	1	40	48	10.25	5	48	10.25	5
QED119 48"8'	SVR - Less Bottom Rod - Fire Rated	15.1	1	40	48	10.25	5	48	10.25	5
QED124 48"7'	Concealed Vertical Rod - Hex Dogging	14.9	1	40	48	10.25	5	48	10.25	5
QED124 48"8'	Concealed Vertical Rod - Hex Dogging	15.1	1	40	48	10.25	5	48	10.25	5
QED125 48"7'	Concealed Vertical Rod - Cylinder Dogging	14.9	1	40	48	10.25	5	48	10.25	5
QED125 48"8'	Concealed Vertical Rod - Cylinder Dogging	15.1	1	40	48	10.25	5	48	10.25	5
QED126 48"7'	Concealed Vertical Rod - Fire Rated	14.7	1	40	48	10.25	5	48	10.25	5
QED126 48"8'	Concealed Vertical Rod - Fire Rated	14.9	1	40	48	10.25	5	48	10.25	5
QED127 48"7'	CVR - Less Bottom Rod - Hex Dogging	14.4	1	40	48	10.25	5	48	10.25	5
QED127 48"8'	CVR - Less Bottom Rod - Hex Dogging	14.6	1	40	48	10.25	5	48	10.25	5
QED128 48"7'	CVR - Less Bottom Rod - Cylinder Dogging	14.4	1	40	48	10.25	5	48	10.25	5
QED128 48"8'	CVR - Less Bottom Rod - Cylinder Dogging	14.4	1	40	48	10.25	5	48	10.25	5
QED129 48"7'	CVR - Less Bottom Rod - Fire Rated	14.9	1	40	48	10.25	5	48	10.25	5
QED129 48"8'	CVR - Less Bottom Rod - Fire Rated	15.1	1	40	48	10.25	5	48	10.25	5
QET100 Series - He	eavy Duty Escutcheon Exit Trim									
QET120	Dummy Escutcheon Lever	2.2	6	288	16.81	14.25	9.13	8.27	5.34	3.34
QET125	Dummy Escutcheon Pull	1.9	6	162	14.9	10.35	8.7	14.37	3.15	3.86
QET130	Passage Escutcheon Lever	2.2	6	288	16.81	14.25	9.13	8.27	5.34	3.34
QET160	Keyed Escutcheon Lever (Classroom)	2.9	6	288	16.81	14.25	9.13	8.27	5.34	3.34
QET165	Thumbpiece Escutcheon Pull	3.1	6	162	14.9	10.35	8.7	14.37	3.15	3.86
QET167	Thumbpiece Dummy Escutcheon Pull	1.9	6	162	14.9	10.35	8.7	14.37	3.15	3.86
QET170	Night Latch Escutcheon Lever (Storeroom)	2.8	6	288	16.81	14.25	9.13	8.27	5.34	3.34
QET175	Night Latch Pull (Storeroom)	1.9	6	162	14.9	10.35	8.7	14.37	3.15	3.86
QET190	Flat/Blank Escutcheon Plate	1.4	6	162	14.9	10.35	8.7	14.37	3.15	3.86
QED300 SERIES - G	GRADE 1 STANDARD DUTY EXIT DEVICES & TRIM:	S								
QED311 36"	Rim Hex Dogging	6.2	4	48	36.5	16	8.2	36.5	7.25	3.75
QED312 36"	Rim Cylinder Dogging	6.2	4	48	36.5	16	8.2	36.5	7.25	3.75
QED313 36"	Rim Fire Rated	6	4	48	36.5	16	8.2	36.5	7.25	3.75
QED314 36"7'	Surface Vertical Rod - Hex Dogging	8.2	4	48	36.5	16	8.2	36.5	7.25	3.75
QED314 36"8'	Surface Vertical Rod - Hex Dogging	8.4	4	48	36.5	16	8.2	36.5	7.25	3.75
QED315 36"7'	Surface Vertical Rod - Cylinder Dogging	8.2	4	48	36.5	16	8.2	36.5	7.25	3.75
QED315 36"8'	Surface Vertical Rod - Cylinder Dogging	8.4	4	48	36.5	16	8.2	36.5	7.25	3.75
QED316 36"7'	C C V C ID I F D I I	8	4	48	36.5	16	8.2	36.5	7.25	3.75
OFD244.24"01	Surface Vertical Rod - Fire Rated						-	i e		
QED316 36"8'	Surface Vertical Rod - Fire Rated	8.2	4	48	36.5	16	8.2	36.5	7.25	3.75
QED316 36"8' QED317 36"7'					36.5 36.5	16 16	8.2 8.2	36.5 36.5	7.25 7.25	3.75 3.75
	Surface Vertical Rod - Fire Rated	8.2	4	48					<u> </u>	
QED317 36"7'	Surface Vertical Rod - Fire Rated SVR - Less Bottom Rod - Hex Dogging	8.2	4	48 48	36.5	16	8.2	36.5	7.25	3.75
QED317 36"7' QED317 36"8'	Surface Vertical Rod - Fire Rated SVR - Less Bottom Rod - Hex Dogging SVR - Less Bottom Rod - Hex Dogging	8.2 8 8.2	4 4 4	48 48 48	36.5 36.5	16 16	8.2 8.2	36.5 36.5	7.25 7.25	3.75 3.75

Weights & Measurements

rreigines	& Medsulements					Case Box			Unit Box	
Product	Function	Unit Weight	Case Qty	Pallet Qty	Length	Width	Height	Length	Width	Height
0ED319 36"8'	SVR - Less Bottom Rod - Fire Rated	8.4	4	48	36.5	16	8.2	36.5	7.25	3.75
QED311 48"	Rim Hex Dogging	6.4	4	48	48.5	16	8.2	48.5	7.25	3.75
QED312 48"	Rim Cylinder Dogging	6.4	4	48	48.5	16	8.2	48.5	7.25	3.75
QED313 48"	Rim Fire Rated	6.2	4	48	48.5	16	8.2	48.5	7.25	3.75
QED314 48"7'	Surface Vertical Rod - Hex Dogging	8.4	4	48	48.5	16	8.2	48.5	7.25	3.75
QED314 48"8'	Surface Vertical Rod - Hex Dogging	8.6	4	48	48.5	16	8.2	48.5	7.25	3.75
QED315 48"7'	Surface Vertical Rod - Cylinder Dogging	8.4	4	48	48.5	16	8.2	48.5	7.25	3.75
QED315 48"8'	Surface Vertical Rod - Cylinder Dogging	8.6	4	48	48.5	16	8.2	48.5	7.25	3.75
QED316 48"7'	Surface Vertical Rod - Fire Rated	8.2	4	48	48.5	16	8.2	48.5	7.25	3.75
QED316 48"8'	Surface Vertical Rod - Fire Rated	8.4	4	48	48.5	16	8.2	48.5	7.25	3.75
QED317 48"7'	SVR - Less Bottom Rod - Hex Dogging	8.2	4	48	48.5	16	8.2	48.5	7.25	3.75
QED317 48"8'	SVR - Less Bottom Rod - Hex Dogging	8.4	4	48	48.5	16	8.2	48.5	7.25	3.75
QED318 48"7'	SVR - Less Bottom Rod - Cylinder Dogging	8.2	4	48	48.5	16	8.2	48.5	7.25	3.75
QED318 48"8'	SVR - Less Bottom Rod - Cylinder Dogging	8.4	4	48	48.5	16	8.2	48.5	7.25	3.75
QED319 48"7'	SVR - Less Bottom Rod - Fire Rated	8.4	4	48	48.5	16	8.2	48.5	7.25	3.75
QED319 48"8'	SVR - Less Bottom Rod - Fire Rated	8.6	4	48	48.5	16	8.2	48.5	7.25	3.75
-	andard Duty Escutcheon Exit Trim	0.0		10	10.5		0.2	10.5	7.25	3.73
QET320	Dummy Escutcheon Lever	2.25	12	324	16.81	14.25	9.13	8.27	5.34	3.34
QET325	Dummy Escutcheon Pull	1.9	6	162	14.9	10.35	8.7	14.37	3.15	3.86
QET330	Passage Escutcheon Lever	2.8	12	324	16.81	14.25	9.13	8.27	5.34	3.34
QET360	Keyed Escutcheon Lever (Classroom)	2.8	12	324	16.81	14.25	9.13	8.27	5.34	3.34
QET365	Thumbpiece Escutcheon Pull	3.1	6	162	14.9	10.35	8.7	14.37	3.15	3.86
QET367	Thumbpiece Dummy Escutcheon Pull	1.9	6	162	14.9	10.35	8.7	14.37	3.15	3.86
QET370	Night Latch Escutcheon Lever (Storeroom)	2.8	12	324	16.81	14.25	9.13	8.27	5.34	3.34
QET375	Night Latch Pull (Storeroom)	1.9	6	162	14.9	10.35	8.7	14.37	3.15	3.86
QET377	Gull Wing Trim (Storeroom)	1.7	12	324	16.81	14.25	9.13	8.27	5.34	3.34
QET390	Flat/Blank Escutcheon Plate	1.4	6	162	14.9	10.35	8.7	14.37	3.15	3.86
	andard Duty Round Rose Trim	11		102	17.7	10.55	0.7	17.57	3.13	3.00
QRT320	Dummy Round Rose	2.07	12	432	14	11.75	7.5	7.5	6.75	3.75
QRT330	Passage Round Rose	2.07	12	432	14	11.75	7.5	7.5	6.75	3.75
QRT360	Entry Round Rose (Classroom)	2.8	12	432	14	11.75	7.5	7.5	6.75	3.75
QRT361	Entry Round Rose SFIC (Classroom)	2.8	12	432	14	11.75	7.5	7.5	6.75	3.75
QRT370	Night Latch Round Rose (Storeroom)	2.8	12	432	14	11.75	7.5	7.5	6.75	3.75
QRT371	Night Latch Round Rose SFIC (Storeroom)	2.8	12	432	14	11.75	7.5	7.5	6.75	3.75
DOOR CLOSERS	Night Later Hound hose Sine (Storefoom)	2.0	12	752	1-1	11.75	7.5	7.5	0.75	3.73
DOON CLOSENS			Extra Di	ıtv						
QDC111	Tri-pack	12.3	3	126	14.25	16.5	6	14.25	5.5	6
QDC112	Tri-pack with Hold Open	13.3	1	138	14.25	5.5	7	14.25	5.5	7
QDC112	Extra Duty Arm with Compression Stop	14	<u>'</u> 1	138	14.25	5.5	7	14.25	5.5	7
	Extra Duty Arm with Hold Open and							17.23		
QDC114	Compression Stop	14	1	115	14.25	5.5	8	14.25	5.5	8
QDC115	Extra Duty Arm	13.6	1	138	14.25	5.5	7	14.25	5.5	7
QDC116	Extra Duty Arm with Hold Open	13.8	1	138	14.25	5.5	7	14.25	5.5	7
			Heavy D							
QDC211	Tri-pack	6.6	6	180	14.25	15.75	7.5	13.5	4.875	3.25
QDC212	Tri-pack with Hold Open	8	6	180	14.25	15.75	7.5	13.5	4.875	3.25
QDC213	Heavy Duty Arm with Compression Stop	8.5	3	216	14.25	15.75	7.5	13.375	7.875	3.25
	Heavy Duty Arm with Hold Open and									
QDC214	Compression Stop	8.7	3	216	14.25	15.75	7.5	13.375	7.875	3.25
	Ι		Standard		1					
000011	Tri-pack	6.3	6	180	14.25	15.75	7.5	13.5	4.875	3.25
QDC311		7.7	6	180	14.25	15.75	7.5	13.5	4.875	3.25
QDC312	Tri-pack with Hold Open			 	<u> </u>	1		1		
	Tri-pack with Hold Open Heavy Duty Arm with Compression Stop Heavy Duty Arm with Hold Open and	8.2	3	216	14.25	15.75	7.5	13.375	7.875	3.25

Quoting & Ordering

QUOTING: Price quotations are based on one (1) shipment to one (1) location, and are valid as identified in the quote but in no case longer than one year from the date of the quote. All exceptions will be evaluated on an individual basis.

All quotation requests will be provided by the Stanley Representative where the project is located.

QUOTING PROCESS AND PROCEDURES: The following information is necessary to secure a price quotation from Stanley.

- Distributor Name
- Distributor Location
- Distributor Contact Name & Phone Number
- · Distributor e-mail contact
- Project Name
- Project Location
- Bid Date
- Architects Name, Phone Number, and Architects Location
- Specification Writer Name, Phone Number and Location
- Competitive Influence / Specification
- List of materials to be guoted

Every attempt will be made by Stanley to provide the price quotation in a timely manner. Upon completion, you will receive a copy of the quotation which will also include a valid quotation number. Once the project is secured, a copy of the quotation must accompany your purchase order and be forwarded to Stanley Customer Service Department in Indianapolis for processing.

NON-STANDARD PRODUCT REQUEST: Please contact your Stanley Representative to complete a Non-Standard Product Request Form. All requests should be submitted to the following email address:

Email: product_request@sbdinc.com

Upon receipt of a special order request, Stanley will review the configuration and determine if Stanley is capable of making the special order product and will provide a response to the customer. If Stanley is able to make the special order product, Stanley will provide a specific sku/configuration to the customer for the special order product. This sku/configuration must be identified on all Purchase Orders. In addition, the Purchase Order must be marked as a "Special Order".

ORDERING: The following information is required for Stanley to successfully process any order:

- Itemized Purchase Order (PO)
- Stanley Approved Quote

Please send all orders to SSSCHOrderEntry@sbdinc.com or by fax to 877-835-1030

NOTE: for detailed information on how to place an order for Stanley Best products as well as Stanley masterkey services please see the detailed section regarding "Stanley Best Ordering".

ADD ON ORDERS FOR QUOTED PROJECTS: To place an addon order from a quoted project the Distributor must include the original quote, PO number and/or Stanley's original order number. Add-On orders will be accepted for a period one (1) year from the original order date. Add-On orders received that are outside of the aforementioned period will be forwarded to the Stanley Representative for re-quote.

STOCKING ORDERS: All orders for stock replenishment should be marked as "Stock" and indicate a "Ship To" address that coincides with the stocking Distributor warehouse location.

INCOMPLETE ORDER PROCESS: All orders are screened upon receipt for complete information. If an order is received incomplete, Stanley Customer Service will make one (1) attempt to contact a Distributor directly for the missing requirements. If the information is not made available to Stanley at that time the order will be referred to the local Stanley Representative for resolution. All incomplete orders will be cancelled if not resolved after sixty (60) calendar days.

PRICE DISCREPANCY PROCESS: All entered orders are reviewed by Stanley Customer Service for accuracy and pricing consistency between the Distributor and Stanley. Any order determined by Stanley, in its sole and absolute discretion, to have a value greater than the Total Price shown on the Distributor purchase order will be held by Stanley for a Price Discrepancy. Stanley quotes are also reviewed to ensure that they are complete, approved, and match the PO. Due to pricing sensitivity, all price discrepancies must be resolved exclusively by your Stanley Representative.

ORDER CANCELLATION/CHANGES: All requests for Order Cancellations and Changes (Quantity, Shipping, Finish, Function, etc) should be sent directly to Stanley Customer Service. Requests via phone will be accepted, but must be accompanied by a written request. Factory Order Number, PO Number, Account Info, and Detailed Changes must be clearly indicated. Change requests can be submitted via the following methods:

Email: SSS-CSHelp@sbdinc.com

Fax: 1-877-835-1030

All order cancellations or changes will be subject to a cancellation fee as defined in Stanley's Terms and Conditions of Sale.

PRODUCTION SCHEDULING AND "DO NOT SHIP BEFORE"

REQUESTS: All orders are scheduled for production and shipping based on current production lead times and availability. Scheduling is completed only when an order is released from both credit and pricing review.

Exceptions to this policy are made only when the PO is clearly marked: "Do Not Ship Before" followed by the date. (Required Date, Expected Date, etc. do not apply) These orders will be scheduled to ship on or after the date listed.

Changes to "Do Not Ship Before" dates are required in writing and should be sent to: SSS-CSHelp@sbdinc.com.

Be advised orders not clearly marked with a "Do Not Ship Before" designation will be payable within normal terms from the actual shipment date.

Quoting & Ordering

EXPEDITE REQUESTS:

- Expedite requests will be reviewed and accommodated by Stanley based on production lead times and availability.
- See the then current Stanley Quick Ship Program for details.

WHOLESALE PURCHASE: Distributors are also free to utilize Stanley's Authorized Wholesalers to purchase product. Stanley does not make any guarantee of availability or pricing for purchases from an Authorized Wholesaler and the discounts afforded to Distributor by STANLEY shall not apply to purchases from an Authorized Wholesaler. The terms and conditions and price of product shall be mutually agreed between Distributor and Wholesaler.

Return Order Request ☐ Return for Replacement ☐ Return for Credit Date of Request:_____ **NATURE OF PROBLEM** Original Order: Date of Request:_____ Original P.O.: _____ ■ Manufacturing Defect Invoice #: ■ Warranty Evaluation Customer Name:_____ ■ Missing Parts ■ Wrong Matterials Received Account Number: _____ Wrong Matterials Ordered Address: City: _____ **☐** Wrong Quantity □ Return Inventory Contact Name: _____ ☐ Other: **Note:** All returns shall be subject to Stanley's current Terms Phone: of Sale and Warranty as outlined in Stanley's price catalog. ☐ Ship Replacement Material to Address Above ☐ Ship Replacement Material to Address on Order **DETAILED DESCRIPTION OF DEFECT OR REASON FOR RETURN RETURN MATERIAL Product Nomenclature** Line Item # Quantity **Product Description**

Please e-mail completed form to RGACreditGrp@sbdinc.com or Fax to 1-888-214-1918

RETURNED AUTHORIZATION (RA)

RA REQUESTS: A Return Authorization Form must be utilized to return defective products still under warranty or products deemed repairable by Stanley. All products returned to Stanley must have a correct Return Authorization (RA) number applied to the outside of the shipping carton. All products must be returned within sixty (60) calendar days of RA issue date. This process can take up to seven (7) days after product is received at Stanley's factory. If a defective product presents a security risk, an advance replacement may be requested.

RA PROCESS: Requests for warranty related returns can be initiated by submitting an email to **RGACreditGRP@sbdinc.com**.

The RA Request Form must be completed entirely to process an RA. The following information will be needed:

• End User Name

Sales Order Number

Account Number

• Item Number

• Contact Name

Item Quantity

Phone Number

• Description of the Problem

Purchaser Order Number

- Upon review and approval of the submitted RA request, a claim number is logged and provided back to the requestor by a Stanley Team member.
- Once a claim number is issued, this number should be noted on all references and communications regarding the applicable situation to ensure a claim is easily identified.
- Defective product should be returned to the address below. The shipment must be marked with the approved RA claim number to ensure prompt processing and attention. All shipping charges prepaid by customer.

Stanley Security Solutions, Inc. Attn: Returns Department 6161 East 75th Street Indianapolis, IN 46250

- 4. When material is received at Stanley's factory, Stanley will assess and determine the nature of the defect.
- 5. Defective goods are replaced upon Stanley's determination.
- Credit for material and freight is issued only if deemed appropriate by Stanley. If approved, credit is initiated and a credit memo is mailed to the Distributor within fifteen (15) business days.

PURCHASE ORDERS:

A Purchase Order (PO) will be required if the Product is:

- 1. Defective and not under warranty, or
- An advance replacement is required without verification of whether the product is defective and under warranty.

Please send Purchase Orders to the following:

- Preferred Method Email: RGACreditGRP@sbdinc.com
- Fax: 1-877-835-1030

October 2015

RETURNED AUTHORIZATION (RA) NON-WARRANTY

RA POLICY: A Return Authorization Form must be utilized to return products that are not defective and otherwise in a resalable condition. Only goods with an invoice date of less than one (1) year will be considered for a non-warranty related return. All materials returned to Stanley for any reason (other than warranty), must have a correct Return Authorization (RA) number applied to the outside of the shipping carton. A thirty percent (30%) re-stocking charge (of the purchase price) will be applied to the Distributor's account for orders returned, including orders that were placed by customer in error. Transportation charges of returned goods must be prepaid by the Distributor. All goods must be returned within sixty (60) calendar days of RA issue date. All goods must be returned in original packaging and be in resalable condition. Product not returned in saleable condition is subject to disposal by Stanley with no credit issued. Commercial Hardware items that are special made to order items will not be returned under any circumstances.

RA PROCESS: Requests for non-warranty related returns can be initiated by submitting an email to **RGACreditGRP@sbdinc.com**.

The RA Request Form must be completed entirely to process an RA. The following information will be needed:

End User Name

• Sales Order Number

Account Number

• Item Number

• Contact Name

Item Quantity

• Phone Number

• Description of the Problem

• Purchaser Order Number

- 1. Upon review and approval of the submitted RA request, a claim number is logged and provided back to the requestor by a Stanley Team member:
- Once a claim number is issued, this number should be noted on all references and communications concerning said RA.
- Product should be returned to the address below. The shipment must be marked with the approved RA claim number to ensure prompt processing and attention. All shipping charges prepaid by customer.

Stanley Security Solutions, Inc. Attn: Returns Department 6161 East 75th Street Indianapolis, IN 46250

- The RA will be processed once material is received at Stanley's factory provided it is received in its original packaging and is in saleable condition.
- Credit is issued to the Distributor account and a credit memo is mailed to the Distributor.

FULFILLMENT ISSUES

Any quality issues (missing parts, wrong parts, handing, finish, etc) should be submitted electronically to: RGACreditGRP@sbdinc.com or your Local Stanley Representative.

Please reference your original Purchase Order (PO) Number, Factory Order Number, Distributor Account, Contact Information (E-mail/Fax), and include a detailed description of the issue.

1) ITEMS MISSING FROM A SHIPMENT: If you have signed your shipment short, Stanley Customer Service will promptly issue a No Charge replacement order for the missing products.

If the shipment was not signed short but after review, Stanley Customer Service determines (based on shipping weights, packing lists, etc) that the order was indeed shipped short, a No Charge replacement will be issued.

If Stanley Customer Service cannot verify a shipping error, an advance replacement order will be entered, charged, and expedited to the Distributor. The quality issue will be forwarded to the Return Authorization Credit Group for resolution.

If it is determined that the item was omitted from the order due to a Stanley order entry error, a change order will be entered and expedited for the missing products.

Please see Stanley's price book for further detail.

2) WRONG ITEMS RECEIVED (parts, handing, function, finish, etc):

Advanced replacements will be issued for any wrong items received. Such orders will becharged based on pricing/ discounts from the original order. The issue will be forwarded to Stanley's Return Authorization Credit Group for resolution.

Any quality issue that is determined to be either a Stanley order entry and/or manufacturing error will have an advanced replacement order entered and will be expedited. An RA will be issued to return the incorrect products. No re-stock fee will apply for Stanley order entry and/or manufacturing errors.

October 2015 October 2015

			PU	PURCHASE	H	SE	0 8	ORDER			(ATTAC	H KEY SYS	(ATTACH KEY SYSTEM SUMMARY)
		CUS	TOMER	CUSTOMER SERVICE:	<u></u>	FOR ADD	ITIONAL INF	FOR ADDITIONAL INFORMATION, CONTACT:	NTACT:		STANLEY	BLACK & DE	STANLEY BLACK & DECKER HHI USE ONLY
		8)	(855) 365-2407	5-2407		NAME:				SALES ORDER #:	DER #:		
		FA	FAX ORDERS TO:	ERS TO:		PHONE:				RED'D/EDITED BY:	ITED BY:		DATE:
		8)	(877) 835-1030	5-1030	<u> </u>	E-MAIL:				ENTERED BY:	BY:		DATE:
BILL TO CI	BILL TO CUSTOMER ID:	DATE WRITTEN:	TEN:	REQUESTED SHIP DATE:	HIP DATE:	PURCHASE ORDER #:	ORDER #:	QUOTE #:		VERIFIED BY:	BY:		DATE:
										ORDER TYPE:	PE:		PCR/BID#:
SOLD	SOLD TO: Customer Name & Address	ne & Address			SHIP TO:	SHIP TO: Customer Name & Address	ıme & Addre	SS			SPECIAL INST	SPECIAL INSTRUCTIONS/JOB NAME ETC.:) NAME ETC.:
				• • REO	UIRED	INFOR	MATION	REQUIRED INFORMATION FOR ORDERING PROCESSING	DERING	PROCES	SING		
	PROL	PRODUCT DESCRIPTION CODES	IPTION C	ODES				KEYING CONFIGURATION	GURATION		MULTIPLIER		DETAILED NOTES & INFORMATION
Line Qty	Series/ Function (Part #)	Style	Finish	Latch	Strike	Кеуwау	Keying	Door/Unit Markings or Key Groups	Key Symbol(s)	MK Symbol(s)	List Price (Required)	Net Price (Auto Fill)	Additional Details to Complete Order
			\uparrow										
		<u> </u>	\top		\uparrow								
			\top										
					1								
			\dashv										

			_	 	_	_	_	_		 								
	DETAILED NOTES & INFORMATION	Additional Details to Complete Order																JOB NAME:
		Net Price (Auto Fill)																
•	MULTIPLIER	List Price (Required)																
PROCES		MK Symbol(s)																RITTEN:
ERING	GURATION	Key Symbol(s)																DATE WRITTEN:
REQUIRED INFORMATION FOR ORDERING PROCESSING	KEYING CONFIGURATION	Door/Unit Markings or Key Groups																PURCHASE ORDER #:
MATION		Keying																PURCHAS
O INFOR		Кеумау																CUSTOMER NAME:
QUIREI		Strike																CUSTOM
•• RE	CODES	Latch																ER ID:
•	PRODUCT DESCRIPTION CODES	Finish																BILL TO CUSTOMER ID:
	OUCT DES	Style																BILLTO
	PROL	Series/ Function (Part #)																
		Qty																
		Line Item																

Keying System Summar	ry I			
SHEET	DATE:	PURCHASE ORD	ER #:	SALES ORDER #:
1 of 2				
SOLD	то:		SHIP TO	:
1. JOB NAME	& ADDRESS		5. KEY QUAN	
		MASTER LEVEL	STAMP	P QTY
		☐ GGM	•	
		☐ GM	•••••	
2. SYSTEM	N STATUS		•••••	
☐ NEW	EXISTING	MK/GROUP	•••••••••••••••••••••••••••••••••••••••	
2.676	- M TVDF			
3. SYSTE	_	OTHER		
SKD L	Maison (Cross Keying)	OTHER		
MK	CK (Construction Keying)	OTHER		
☐ GMK				
GGMK		CHANGE KEYS*		QTY
4. KI	EYS	PER CYLINDER/L		
KEYWAY SELECTION		PER KEYED ALIKE	: GKOUP nge keys are standard p	 per lockset/cylinder.
KWIKSET	YALE - GA	Key blan	ks cannot be substitute	ed for cut keys
WEISER	SARGENT - LA		6. CROSS KE	YING
SCHLAGE - C	SFIC - F (IC CORE)	KEY SYMBOL	TO BE OPER	RATED BY (OBY)
KEY & CYL STAMPING			•••••	
VKCO No Bitting or Key Set Stamping on Keys	CKC2 Concealed Key Control Cylinders & VKC Keys		•••••	
VKC1 Visual Key Stamping (Keys Only)	CKC3 Concealed Key Control Cylinders Only		•••••	
VKC2 Special Stamping (other than standard	DND Do Not Duplicate (Keys Stamped)		•••••	
symbols)	- Keys: up to 6 characters		•••••	
VKC3 Visual Key Control (Cylinder face only - levers & deadbolts)	- Cylinder face: Up to 4 characters - Cylinder side: Up to 6 characters		•••••	
VKC4 Visual Key Control (Keys & Cylinder face)	Cymruci siue. Op to o characters		•	

Keying System Summary SHEET DATE: **PURCHASE ORDER #: SALES ORDER #:** 2 of 2 **SOLD TO: 10. BITTING LIST** PROVIDE BITTING LIST FOR THIS ORDER: YES I NO LETTER OF AUTHORIZATION: 7. PACKAGING & MARKINGS I ATTACHED PACK CHANGE KEYS WITH LOCKS/CYLINDERS (STANDARD) MAIL BITTING LIST TO: PACK CHANGE KEYS SEPARATELY LABEL ENVELOPES: KEY SYMBOL DOOR NUMBER ATTENTION: JOB NAME OTHER* *MARKINGS FOR OTHER: 11. CONTACT SHIP CHANGE KEYS TO: NAME OF INDIVIDUAL IN YOUR ORGANIZATION WHO IS KNOWLEDGEABLE ABOUT THIS PROJECT, SHOULD ANY CLARIFICATION BY NECESSARY (Please Print): NAME: ATTENTION: FAX #: PHONE #: 8. SHIPPING INSTRUCTIONS FOR MASTER KEYS SHIP MASTER KEYS TO: THIS FORM HAS BEEN COMPLETED BY (Please Print): ATTENTION: **ADDITIONAL INFORMATION (ATTACH)** 9. SHIPPING INSTRUCTIONS FOR CONSTRUCTION KEYS SHIP CONSTRUCTION KEYS TO: ATTENTION:



STANLEY Security, a business division of Stanley Black & Decker, is a provider of integrated access control and security solutions for institutional, commercial and industrial businesses and organizations. STANLEY Security delivers a comprehensive suite of security products, software and integrated systems with a strong emphasis on service. STANLEY Security is committed to extending its position as a leading comprehensive resource for a broad and extensive array of solutions that span the entire security spectrum.