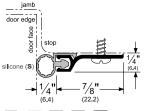
Standard Perimeter Gasketing

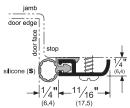
- Rigid jamb weatherstrip shown mounted on openings with $1/1_6$ " gaps; however, each weatherstrip can seal gaps up to the depth of its seal. Seal depth provided on each illustration (example: the 303 has a 1/4" seal; therefore, it can seal up to a 1/4" gap)
- Punched on 6" centers with slotted holes for adjustment. Models 294, 303, and 306 are available with self-adhesive two-sided tape (TST) and tek screws (3 slotted holes per part) for easy installation. To obtain this option, add "TST" to the end of the part when ordering (example: 303AVTST)

303_S AVAILABLE FINISHES: A, BDG, C, D, G, PW, SN REPLACEMENT INSERT: S3 (BL, GR, W) ANSI: R3E164, R3E165



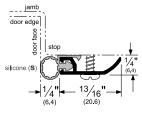


316_S AVAILABLE FINISHES: A, BDG, D, G REPLACEMENT INSERT: 53 (BL, GR, W) ANSI: R3E164, R3E165



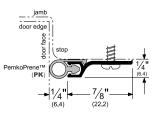


297_S AVAILABLE FINISHES: A, BDG, D, G, PW, SN REPLACEMENT INSERT: S3 (BL, GR, W) ANSI: R3E164, R3E165



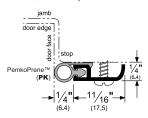


303_PK
AVAILABLE FINISHES:
A, BDG, C, D, G, PW, SN
REPLACEMENT INSERT: PK47 (BL, GR, W)
ANSI: R3G164



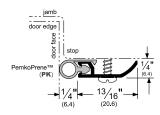


316_PK
AVAILABLE FINISHES: A, BDG, D, G
REPLACEMENT INSERT: PK47 (BL, GR, W)
ANSI: R3G164. R3G165



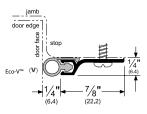


297_PK
AVAILABLE FINISHES: A, BDG, D, G, PW, SN
REPLACEMENT INSERT: PK47 (BL, GR, W)
ANSI: R3G164, R3G165



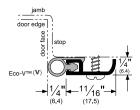


303_V AVAILABLE FINISHES: A, BDG, C, D, G, PW, SN REPLACEMENT INSERT: EV47 (BL, GR, W)



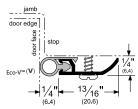


316_V AVAILABLE FINISHES: A, BDG, D, G REPLACEMENT INSERT: EV47 (BL, GR, W)





297_V AVAILABLE FINISHES: A, BDG, D, G, PW, SN REPLACEMENT INSERT: EV47 (BL, GR, W)







NOTE: Products shown in this section may not be drawn to scale.

AVAILABLE FINISHES FOR PRODUCTS SHOWN ON THIS PAGE (see General Information section for finish chart)

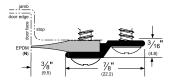
A (Mill Finish Aluminum) BDG (Bright Dip Gold Anodized) C (Clear Anodized) D (Dark Bronze Anodized)

G (Gold Anodized) PW (Painted White) SN (Satin Nickel Anodized)

PEMKO

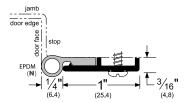
Standard Perimeter Gasketing (Cont.)

305_N AVAILABLE FINISHES: B, C, D, G REPLACEMENT INSERT: E2 (BL, GR) ANSI (alum): R3G164, R3G165 ANSI (brass): R1G164, R1G165



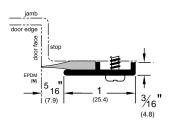


319 N AVAILABLE FINISHES: C. D. G REPLACEMENT INSERT: E11 (BL) ANSI: R3G164, R3G165





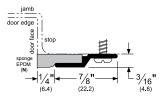
329_N AVAILABLE FINISHES **A, BDG, D, G, PW, SN** REPLACEMENT INSERT: **E2 (BL, GR)** ANSI: R3G164, R3G165





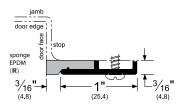
305_R

AVAILABLE FINISHES: **B, C, D, G** REPLACEMENT INSERT: ER1 (BL) ANSI (alum): R3G164, R3G165 ANSI (brass): R1G164, R1G165



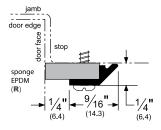


319 R AVAILABLE FINISHES: C. D. G REPLACEMENT INSERT: ER1 (BL) ANSI: R3G164, R3G165



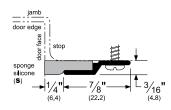


332_R AVAILABLE FINISHES: C, D, G REPLACEMENT INSERT: ER1 (BL) ANSI: **R3G164, R3G165**



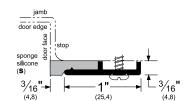


305_S AVAILABLE FINISHES: **B, C, D, G** REPLACEMENT INSERT: SR1 (BL) ANSI: **R3E164, R3E165**



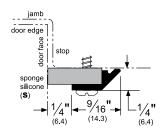


319 S AVAILABLE FINISHES: C. D. G REPLACEMENT INSERT: SR1 (BL) ANSI: **R3E165**





332_S AVAILABLE FINISHES: C, D, G REPLACEMENT INSERT: SR1 (BL) ANSI: R3E164, R3E165





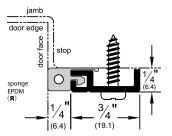
NOTE: Products shown in this section may not be drawn to scale.

191

Standard Perimeter Gasketing (Cont.)

312_R AVAILABLE FINISHES: **B, C, D, G** REPLACEMENT INSERT: ER9BL (BL) ANSI (alum): **R3G164, R3G165**

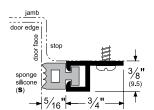
• 312BR is being redesigned. Consult website for current profile.





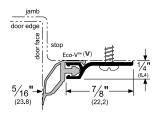
296_S AVAILABLE FINISHES: C. D. G REPLACEMENT INSERT: SR6 (BL)

ANSI (alum): R3E164, R3E165





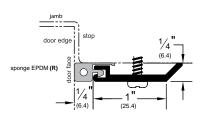
330 V AVAILABLE FINISHES: A, BDG, D, G, PW, SN REPLACEMENT INSERT: EV61 (BL, GR)





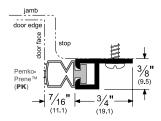
315_R AVAILABLE FINISHES: B, C, D, G REPLACEMENT INSERT: ER9BL (BL) ANSI (alum): R3G164, R3G165

• 315BR is being redesigned. Consult website for current profile.



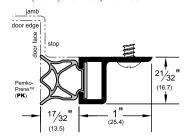


296_PK AVAILABLE FINISHES: C, D, G REPLACEMENT INSERT: PK4132 (BL) ANSI (alum): R3G164, R3G165



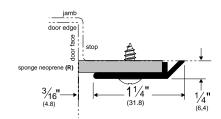


285_PK AVAILABLE FINISHES: C, D, G REPLACEMENT INSERT: PK4304 (BL) ANSI (alum): R3G164, R3G165



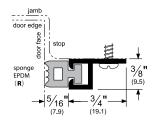


3151_R AVAILABLE FINISHES: **C, D, G** REPLACEMENT INSERT: ER2 (BL) ANSI (alum): R3G164



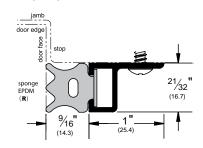


296_R AVAILABLE FINISHES: C, D, G REPLACEMENT INSERT: E7 (BL) ANSI (alum): R3G164, R3G165





285 R AVAILABLE FINISHES: C, D, G REPLACEMENT INSERT: E4303 (BL) ANSI (alum): R3G166







NOTE: Products shown in this section may not be drawn to scale.

Standard Perimeter Gasketing (Cont.)

306_Q AVAILABLE FINISHES: A, D, PW REPLACEMENT INSERT: Q103 (D, W)

- Minimum space between the door face and the stop is 3/16"; maximum space is 5/16"
- Note insert color when ordering: Dark Brown (D) or White (W)

306_V

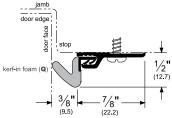
AVAILABLE FINISHES: A, BDG, D, G, PW, SN REPLACEMENT INSERT: EV59 (BL, GR, W)

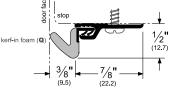
309 P

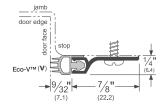
AVAILABLE FINISHES: **A, BDG, D, G, PW, SN** REPLACEMENT INSERT: P3 (BL, GR)

PEMKO

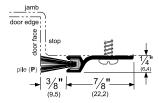
• Minimum space between the door face and the stop is 3/16"; maximum space is 5/16"









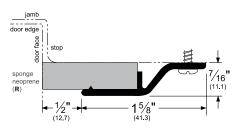


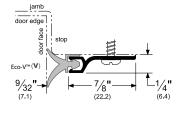


375_R AVAILABLE FINISHES: B, C, D, G REPLACEMENT INSERT: R4 (BL)

ANSI (alum): R3C164, R3C165











NOTE: Products shown in this section may not be drawn to scale.

Reproduction in whole or in part without the express written permission of Pemko Manufacturing Co. is prohibited.

Copyright © 2015, Pemko Manufacturing Co., an ASSA ABLOY Group company. All rights reserved.

193