

Marketing bulletin

Brand/Product	Glynn-Johnson
Date	December 21, 2015
Subject	January 2016 Updates to Glynn-Johnson Price Book

The following changes were made to the Glynn-Johnson Price Book for Quarter 1:

- Page 17
 - Under Push-Pull Mortise Lock Combination, added HL6-9092EL/EU and HL6-9095EL/E and updated the note at the bottom of the table
 - o Under Options, removed EL/EU suffix and updated the description the RX suffix
 - o Under Push/Pull Latches How to Order Example, updated the Options line.



GLYNN	JOHNSC	ON.			
	D D D P				0
	•				
	The angle	2,	,		

This price list supersedes and cancels all previous price lists. Prices shown are subject to change without notice.

Administrative Offices

Allegion Administrative Office 11819 N. Pennsylvania St. Carmel, IN 46032 allegion.com/us

Placing orders

You can place orders with Allegion via the fax number or email listed below:

Fax#:1-877-424-8494 Email: Order_Ives@allegion.com

Customer Care

Our Customer Care Representatives are available for questions or assistance. You can reach them at **877-671-7011** (Press 1 for Sales Support | Press 2 for Product Support | Press 3 for SSC) or through the email addresses listed below:

Sales Support

Carolinas

(North Carolina, South Carolina, Virginia) Carolinas_Sales_Support@allegion.com

Centra

(Arkansas, Illinois, Iowa, Kansas, Missouri, Nebraska, Oklahoma) Central_Sales_Support@allegion.com

Chicago

(Illinois-Northern, Wisconsin)
Chicago_Sales_Support@allegion.com

Florida

Florida_Sales_Support@allegion.com

Great Lakes

(New York, Pennsylvania) Great_Lakes_Sales_Support@allegion.com

Metro New York

Metro_New_York_Sales_Support@allegion.com

Michigan

Michigan_Sales_Support@allegion.com

Mid Atlantic

(Delaware, Maryland, New Jersey) Mid_Atlantic_Sales_Support@allegion.com

Midwest

(Indiana, Kentucky, Ohio, West Virginia) Midwest_Sales_Support@allegion.com

Mountain States

(Colorado, Idaho, Montana, Nevada, Utah, Wyoming) Mountain_States_Sales_Support@allegion.com

New England

(Connecticut, Main, Massachusetts, New Hampshire, Rhode Island, Vermont)
New_England_Sales_Support@allegion.com

North Central

(Minnesota, North Dakota, South Dakota) North_Central_Sales_Support@allegion.com

Northern California

Northern_California_Sales_Support@allegion.com

Northwest

(Alaska, Oregon, Washington) Northwest Sales Support@allegion.com

South

(Alabama, Georgia, Louisiana, Mississippi, Tennessee) South_Sales_Support@allegion.com

Southern California

(California-Southern, Hawaii)
Southern_California_Sales_Support@allegion.com

Southwest

(Arizona, New Mexico)
Southwest_Sales_Support@allegion.com

Texas

 $Texas_Sales_Support@allegion.com$

Technical Product Support

Hinges, O/H Stops, Accessories

Accessories_TechProdSupport@allegion.com

Request for Quote

Carolinas

(North Carolina, South Carolina, Virginia) Carolinas.Quotes@allegion.com

Central

(Arkansas, Illinois, Iowa, Kansas, Missouri, Nebraska, Oklahoma) Central.Quotes@allegion.com

Chicago

(Illinois-Northern, Wisconsin) Chicago.Quotes@allegion.com

Florida

Florida.Quotes@allegion.com

Great Lakes

(New York, Pennsylvania) GreatLakes.Quotes@allegion.com

Metro New York

Metro.Quotes@allegion.com

Michigan

Michigan.Quotes@allegion.com

Mid Atlantic

(Delaware, Maryland, New Jersey) MidAtlantic.Quotes@allegion.com

Midwest

(Indiana, Kentucky, Ohio, West Virginia) Midwest.Quotes@allegion.com

Mountain States

(Colorado, Idaho, Montana, Nevada, Utah, Wyoming) Mtn.States.Quotes@allegion.com

New England

(Connecticut, Main, Massachusetts, New Hampshire, Rhode Island, Vermont)
NewEngland.Quotes@allegion.com

North Central

(Minnesota, North Dakota, South Dakota) NorthCentral.Quotes@allegion.com

Northern California

NoCal.Quotes@allegion.com

Northwest

(Alaska, Oregon, Washington) Northwest.Quotes@allegion.com

South

(Alabama, Georgia, Louisiana, Mississippi, Tennessee) South.Quotes@allegion.com

Southern California

(California-Southern, Hawaii) SoCal.Quotes@allegion.com

Southwest

(Arizona, New Mexico) Southwest.Quotes@allegion.com

Texas

Texas.Quotes@allegion.com

PLEASE NOTE: For authorized *FASTTRACK*(((() customers, please refer to *FASTTRACK*(((() Price Book for products available in 24-hour or 5-days.

Table of Contents and Finish List

Customer Service Telephone and Fax Numbers	2
Finish List	see below
Terms and Conditions	4 - 7

PRODUCTS

Overhead Holders & Stops	
Function & Option Guide	8
How to Order	8
70/79 Series Surface	9
81 Series Surface	10
90 Series Surface	11
100 Series Concealed	12
410 Series Concealed	13
450 Series Surface	14
280 Series (Sensaguard)	15
Push/Pull (Hospital) Latches	
HL6 Push/Pull Latches	16
PL7 & PL8 Privacy Latches	16
HL6 with Mortise Locks	17
Ordering Guide for Engraved Latches	18

PARTS

Parts for 70 and 79 Series Overhead Holders & Stops	20-22
Parts for 80/81 Series Overhead Holders & Stops	22-23
Parts for 90 Series Overhead Holders & Stops	24-25
Parts for 100 Series Overhead Holders & Stops	26-27
Parts for 410/450 Series Overhead Holders & Stops	28-30
Parts for 280 Sensaguard Overhead Holder	30
Parts for HL6/PL7/PL8 Series Push/Pull Latches	31-36

Finish List (Nearest US and BHMA Equivalents)

U.S.#	BHMA#	Description
US3	605	Brass, Bright
US4	606	Brass, Satin
US10	612	Bronze, Satin
US10B	613	Bronze, Dark Oxidized Satin, Oil Rubbed
US26	625	Chromium Plated, Bright
US26D	626	Chromium Plated, Satin
US28	628	Aluminum, Clear Anodized, Satin
US32	629	Stainless Steel, Bright
US32D	630	Stainless Steel, Satin
313AN	710	Aluminum, Dark Bronze Anodized

Glynn- Johnson Finish #	ВНМА#	The following are powder-coat painted finishes:
SP10	691	Bronze
SP4	706	Brass
SP28	689	Aluminum
SPBLK	622	Black
SP313	695	Dark Bronze
652	652	Chrome-Like Coating on Steel

For a list of available BAA/ARRA compliant products please contact your local SSC or sales representative to see the Allegion BAA/ARRA catalog.

Allegion General Terms and Conditions of Sale and Service

1. GENERAL/ACCEPTANCE. (a) This Agreement contains the only terms and conditions by which Company will quote and sell Deliverables to Customer; (b) The terms "purchase order" or "order" for the purposes of this Agreement include the term "request for quotation," as appropriate; (c) This Agreement supersedes all pre-printed or boilerplate terms and conditions set forth in any purchase order issued by Customer; (d) No reference herein to Customer's purchase order will in any way incorporate different or additional terms and conditions, all of which Company hereby expressly objects to; (e) ANY ACCEPTANCE BY COMPANY OF CUSTOMER'S PURCHASE ORDER IS EXPRESSLY CONDITIONED ON THE CUSTOMER'S ASSENT TO AND ACCEPTANCE OF THE TERMS AND CONDITIONS CONTAINED IN THIS AGREEMENT; (f) Company reserves the right to decline any order, in whole or in part, for any reason.

2. ORDERS.

a. <u>Order Processing.</u> When Customer wishes to place an order for Deliverables, it will deliver to Company a purchase order. All such purchase orders must (i) be in a written format acceptable to Company, (ii) be legible, (iii) include a purchase order number, (iv) include Customer's account number, invoice address, ship to address, shipping method, shipper's letter of instruction for international shipments, part number, pricing, and designated contact information, (v) include, if applicable, any special configuration ID numbers, necessary programming information, special factory instructions, and requested specifications regarding a particular finish, handing, design, backset, or strike, and (vi) reference any applicable pricing discounts under an ongoing buying program number or quotation number.

b. <u>Minimum Orders</u>. In the event the order value does not meet any required minimum net Deliverable value, Company may, at its sole discretion, (i) increase the quantity of items in the order to meet the minimum net Deliverable value requirement; (ii) apply a minimum order charge; (iii) reject the order, or (iv) waive the requirement, provided that the waiver of a requirement for one order shall not constitute a waiver of the requirement for any future

c. Acceptance of Purchase Orders. Company will endeavor to (i) acknowledge receipt of each purchase order issued in accordance with this Agreement, and (ii) notify Customer whether Company accepts or rejects the purchase order. If Company fails to accept or reject a purchase order within a reasonable time period, such failure to respond will be deemed a rejection of the entire order.

rejection of the entire order.

d. Changes to Order/ Cancellation of Orders.
Additional terms and conditions regarding order changes and cancellations are available on the Allegion customer website, WHICH TERMS ARE EXPRESSLY INCORPORATED HEREIN BY REFERENCE. Unless otherwise provided herein, Customer acknowledges that (i) requesting a Change Order may cause a delay in the scheduled shipment date, a longer lead time or result in a new scheduled shipment date; (ii) Orders may not be changed after 48 hours of Company's order acknowledgment; (iii) After 48 hours of Company's order acknowledgment, all changes to an accepted purchase order will be subject to a Change Order charge of 25% of the net Deliverable value, plus the cost of labor and fabrication or raw material that Company incurred prior to the receipt of the Change Order from Customer, or that may be required due to the Change Order; (iv) the requested change may result in additional charges for labor, fabrication, and raw material, and (v) if Customer cancels an order or portion of an order that includes Deliverables that have been manufactured and prepped for shipping, a 45% restocking fee will apply. Notwithstanding the foregoing, Customer cannot change or cancel credential orders, reader orders, biometrics orders or any non-cataloged, special, Custom or nonstandard items once they have been placed. All cancelled orders for a Non Recurring Expense (NRE), credential orders, reader orders, biometrics orders, and/or Custom orders will be subject to a cancellation charge of 100% of the acknowledged price.

e. Add-ons. Add-on orders will not be accepted. Additions to orders will be entered as separate stand-alone orders and must qualify for all terms of sale, including discounts, on an individual basis.

f. <u>Fast-Track Orders</u>. No changes or cancellations will be accepted on the 24-Hour Fast Track Program. For 3-day Fast Track orders, changes and cancellations may only be requested by Customer within 24 hours of Company's order acknowledgment if the order has not shipped. For 5-Day Fast Track orders, changes and cancellations may only be requested by Customer if the order has not shipped and if the request is made to Company within 48 hours of Company's order acknowledgment. Return Material Authorization (RMA) for Deliverables must be processed through Fast Track Customer Service.

g. <u>Steelcraft Orders</u>. For all Steelcraft orders, changes or cancellations are allowed without

g. Steelcraft Orders. For all Steelcraft orders, changes or cancellations are allowed without penalty only if made within 48 hours of Company's order acknowledgment, and provided that the order has not shipped. Some exceptions do apply – please consult the factory. Changes are not allowed on Rapid Program orders after the order has been entered and acknowledged. After 48 hours of Company's order acknowledgment, all changes or cancellations are subject to a charge of 25% of the order. Unless otherwise specified by Company in writing, any changes to orders acknowledged by Company that affect the delivery date will be deemed a new order and will require acknowledgement by Company as provided in this Section. Additional products, features, terms and conditions regarding the Rapid Program are available on the Allegion customer website, WHICH TERMS ARE EXPRESSLY INCORPORATED HEREIN BY REFERENCE.

3. PRICES, INVOICES AND PAYMENT.

a. Prices. The prices in Company's Price Book are subject to change at any time, without notice to Customer. Company may charge Customer additional amounts if Customer requests special packing, marking, shipment, product modification, or engineering services. Oral prices specified by Company are null and void. Quote numbers must be referenced on Customer's purchase order in order for the Company's quoted pricing to apply. Orders that do not reference a quote number will receive buy program pricing or book net pricing. Quoted prices are for those specific products quoted for a specified job, and are subject to the Price Book in effect at the time the quote was issued by Company.

b. <u>Taxes</u>. Prices do not include any present or future federal, state or local property, license, privilege, sales, use, excise, gross receipts or other like taxes or assessments which may result from transactions or any services performed in connection therewith. Any taxes, charges, or duties imposed by any governmental authority on the sale of Deliverables will be paid by Customer, in addition to the selling price specified by Company.

c. <u>Payment Terms</u>. Company will deliver to Customer an invoice with each shipment of Deliverables hereunder. Customer will pay all invoiced amounts within 35 days of the invoice date, provided that Customer may take a 2% discount if Customer pays in cash and Company receives said payment within 20 days of the invoice date. For the avoidance of doubt, cash discounts do not apply to credit card payments. Customer will make all payments in United States dollars. Past due invoices will be subject to a late payment service charge of 1.5% per month on any overdue unpaid balance, equivalent to 18% per annum, or the maximum rate permitted by law, whichever is less. Customer shall reimburse Company for all costs of

collection, including, without limitation, reasonable attorneys' fees, for any overdue amount owed by Customer to Company, and such collection costs shall also be subject to interest charges.

4. QUOTATIONS.

a. <u>Project Quotations</u>. Project or new construction quotes are restricted to the specific project quoted for the quantities, finishes, and series of Deliverables referenced on the quote. Company reserves the right to require proof of sale of Company products for any quoted project.

b. Stock Quotations. Deliverables fulfilling stock quotations may only be used for the following: i) Stocking of the Customer's shelves for small, quick-turn, discretionary projects, or ii) Sale to a general contractor or installer for new construction. Stock quotations may not be used for any project containing any Company no-substitution, specified products. Deliverables purchased under Stock Quotations cannot be redistributed to other Customer branch locations or re-sold to other resellers or used for aftermarket sales, end-user annual contracts or sold over the counter to any walk in trade.

c. General. All quotes are subject to this Agreement, unless otherwise specified by

c. <u>General</u>. All quotes are subject to this Agreement, unless otherwise specified by Company, and are subject to change at any time prior to Company's acceptance of a purchase order referencing the applicable quote number. Company, its representatives and employees reserve the right, in their sole discretion and for any reason, to refuse a Customer's request to quote a price other than the standard list price, regardless of whether Company or its representatives or employees have previously quoted discounted prices to the Customer on some or all of its orders. Customer's failure to comply with this Section 4 will be considered a material breach of this Agreement, and will entitle Company to immediately terminate any purchase orders and/or Customer's ability to distribute Company's products.

5. SECURITY INTEREST. Customer grants Company, and Company retains, a purchase money security interest and lien on any and all of Customer's rights, title and interest in each Deliverable sold by Company to Customer, wherever located, until the invoice for the applicable Deliverable(s) is paid in full, including any late charges and costs of collection. Customer authorizes Company to, and will assist Company in, taking all necessary steps to perfect and maintain Company's interest in such Deliverables.

6. CREDIT TERMS. Unless Customer pre-pays all of its purchase orders in advance, its purchase orders will be subject to the credit limit and other terms of credit ("Credit Terms") set forth in Company's credit application, which Credit Terms Customer acknowledges are subject to change by Company at any time. Company reserves the right to request payment in advance of shipment or any order or to request adequate assurances for Customer's payment of an order and may withhold or stop shipment, without any liability to Company, until Customer submits payment or adequate assurance of payment.

7. RESALE OF DELIVERABLES. Customer agrees and warrants that it will offer Company products in support of Company-written specifications and will maintain sufficient inventory to adequately support End Users, installers, and/or general contractors' needs. Company may implement an MSRP or a resale pricing programs at any time in its sole discretion. Failure to comply with such programs(s) will be considered a material breach of this Agreement, and will entitle Company to immediately terminate any purchase order and/or Customer's ability to distribute Company's products. Customer shall, at its own expense, gain and maintain sufficient knowledge of the industry and products competitive with Deliverables so as to be able to (a) explain in detail to End Users, installers, and/or general contractors the differences between the Deliverables and competing products, (b) ensure that an adequate number of trained, capable and qualified technical personnel with sufficient knowledge of the Deliverables and who have obtained all necessary licenses and permits are available to assist End Users, installers, and/or general contractors with respect to the general operation and use of the Deliverables including, but not limited to, (1) acting as a liaison between the End Users, installers and/or general contractors and Company in matters requiring Company participation, (2) providing general product information and configuration support on standard protocols and features, (3) collecting relevant technical problem identification information, and (4) posting and distributing any warranty information concerning the Products in accordance with Company's instructions. Customer is responsible for all service and support resulting from the re-sale of any Deliverable to End-Users, installers and/or general contractors, examples of which may include, but are not limited to, support activities such as installation, initialization, software set-up, training, trouble-shooting, technical support and field service. In the event Customer is unw

8. DEFAULT. If Customer is in default of payment or otherwise with respect to any purchase order or other contract with Company, Company shall have the right, in addition to all other legal remedies and without prejudice to any of its right hereunder, to defer further shipments under that or any other purchase order until such default is corrected and to declare all outstanding bills of Customer to be immediately due and payable.

9. INSPECTION AND DELIVERY.

a. Inspection. Customer will inspect all Deliverables immediately after receiving them.
Customer will be deemed to have accepted the Deliverables unless Customer notifies
Company in writing of any nonconformance within 10 days of delivery and provides Company
written evidence reasonably documenting that nonconformance. Inspection of Deliverables at
Company's facility is not permitted.

b. <u>Delivery.</u> Delivery schedules for Deliverables are based upon current production capacities, material or component availability, and inventory, and may be changed by Company as conditions require. Delivery schedules for services are based upon Company's prompt receipt of, and prompt access to, Customer's equipment and all information necessary to complete the services. In no event will any delivery date be construed as falling within the meaning of "time is of the essence." Partial delivery shall be accepted by Customer and paid for at the price and on the terms stated herein. Any partial delivery shall constitute a separate sale, and payment shall be separately made when due. If any part of a delivery hereunder is not delivered by Company in accordance with Customer's purchase order, this Agreement shall not be affected thereby.

10. TITLE & RISK OF LOSS. Unless otherwise specified by Company, (i) where the Customer is located in the United States, all Deliverables will be sold "Uniform Commercial Code, <u>FOB Origin</u>, Company's factory"; and (ii) where the Customer is located outside of the United



States, all Products will be sold "Ex-works, Company's factory (Incoterms 2010)." In either instance, title and risk of loss will pass to Customer upon delivery to the carrier at Company's factory, provided, however, as set forth herein, company shall retain a security interest in the Deliverables until full payment has been made therefore, and Customer agrees, upon request, to do all things and acts necessary to protect Company's interest by adequately insuring the Deliverables against loss or damage from any cause and to have Company named as an additional insured. Customer will promptly provide Company with a copy of the relevant certificate of insurance upon Company's request.

a. Freight Charges. Company will ship all Deliverables in accordance with Company's freight shipment guidelines, which are set forth on the My Allegion Portal ("Freight Shipping Guidelines"), WHICH TERMS ARE EXPRESSLY INCORPORATED HEREIN.

b. Rush Charges. Expedited order options are available as set forth in Company's freight

shipping guidelines

- c. <u>Packing and Marking.</u> Company will pack, mark, and ship Deliverables according to its standard procedures for shipment, unless the parties agree, in writing, that Company will comply with any special instructions provided by Customer. Special instructions may result
- in an increased price.
 d. International Shipments. For all international orders, a Shipper's letter of instruction must be submitted in writing with the order. Failure to do so will result in the order being rejected. Complete adherence to this order requirement will be strictly enforced. Company will not be held liable for any charges resulting from delays due to lack of complete required information being supplied.
- e. Once received by the Company, a Customer purchase order can only be combined with any other order or combined with Company brands (to qualify for freight allowances) in accordance with the Company's freight shipment guidelines, which are set forth on the My Allegion Portal ("Freight Shipping Guidelines").
- 12. CLAIMS. All claims must be submitted in writing to Company as follows: (i) All claims for prices must be submitted within thirty (30) days from the date of invoice; (ii) All claims regarding Deliverable quantity or incorrect orders must be submitted within ten (10) days from the date of delivery; (iii) All claims for damage to Deliverables (while in the care, custody, and control of Company) must be submitted within thirty (30) days from the date of invoice; (iv) All claims for loss or damage to Deliverables while in the care, custody, and/ or control of a carrier will be the responsibility of Customer, unless otherwise agreed by the
- 13. PRODUCT CHANGES. Company's product policy is one of ongoing update and revision, and accordingly, Company reserves the right to change, without notice, the design of, or the process of manufacturing, the Deliverables covered by this Agreement.
- **14. PRODUCT USAGE LIMITATION.** Customer agrees: (i) not to sell or use a Deliverable in any manner contrary to the manner in which the Deliverable is intended to be used; and/or (ii) not to modify the design of any Deliverable for use with another product without the prior written consent of Company.
- **15. PRODUCT RETURNS.** Unless otherwise agreed by the parties in writing, Deliverables that are correctly furnished by Company per the purchase order may not be returned unless Customer receives written authorization from Company. If returns are authorized by Company, a return merchandise authorization ("RMA") number must be provided by Company. Deliverables identified under such RMA must be returned to Company within 90 days of issuance of the RMA. Such RMA number and any accompanying RMA documents, the original invoice number, and a written explanation for the return must be included with the returned Deliverables in order for Company to inspect and approve a credit for the returned Deliverables in order for Company to inspect and approve a credit for the return. For warranty returns, a credit in the amount of the original purchase price will only be issued if, after Company's receipt and inspection of the returned Deliverables, Company confirms, in its sole discretion, the defect is valid and approves the return. For non-warranty returns/convenience returns, in the event Company approves such a return, in its sole discretion, the following shall apply: (a) the total amount of Deliverables requested to be returned shall be a minimum of \$250.00; (b) a credit will be made to Customer's account in the amount of the original purchase price less freight and a handling charge of 45% of the net material on the original invoice; and (c) only Deliverables that are new, current, standard, non-obsolete, non-specially manufactured, unused, in their original conditions as at that time of sale by Company to Customer's in their original packaging and in condition as at the time of sale by Company to Customer, in their original packaging and in Customer's inventory less than 180 days from the date of shipment by the Company, and not ordered as part of a master key solution may be considered by Company for return. Such credit will only be issued if, after Company's receipt and inspection of Deliverables, Company approves the return. The amount of final credit will be determined upon receipt at the factory and following Company's inspection and analysis of the condition of the returned material. Company retains the right to deny credit to anyone for any reason.

16. CONFIDENTIAL INFORMATION.

a. Non-Use And Non-Disclosure. Customer shall not use the Confidential Information of the Company except for the purpose of performing its obligations under this Agreement or exercising the rights granted herein (the "Purpose"). Customer shall protect Confidential Information of the Company from disclosure and unauthorized use in the same manner that it protects its own Confidential Information, but in no event shall such standard of care be less than reasonable care. Customer may disclose Confidential Information of the Company only to its employees who require such information for the Purpose and who are

subject to confidentiality obligations at least as protective as those set forth herein.

b. Proprietary Information and Advice. (a) All designs, data, and specifications provided by Company are proprietary and may not be disclosed or reused by Customer without the prior written consent of Company; (b) Company assumes no obligation or liability for any advice given by Company, the results obtained, or damages incurred as a result of such advice, and all such advice is given and accepted at Customer's risk.

c. Return. Upon the termination or expiration of a purchase order or this Agreement or upon the request of the Company, the Customer agrees to end all further use of, to immediately return to the Company the original version of, and to delete or destroy all copies of, any and all Confidential Information of the Company.

17. TRADEMARKS. Except as agreed to by Company in writing, Customer agrees not to (a) use Company's name in any form of publicity; or (b) use, create, register or market, directly or indirectly, in whole or in part, Company's names, logos, brands, or any other trademarks, or names that are now or may hereafter be owned by Company, as part of Customer's corporate or business name, as part of an internet domain name, uniform resource locator (URL), or in any way connected with Customer's business, trade address or other designations. Upon termination of this Agreement or upon the request of company for any reason, any use of Company's trademarks or names will be immediately discontinued.

18. LIMITED WARRANTY.

18. LIMITED WARRANTY.
COMPANY MAKES NO OTHER WARRANTIES EXCEPT THOSE STATED IN
COMPANY'S LIMITED WARRANTY IN EFFECT ON THE DATE COMPANY
ACCEPTS EACH APPLICABLE PURCHASE ORDER ("LIMITED WARRANTY").
THE LIMITED WARRANTY MAY BE FOUND IN THE APPLICABLE PRICE BOOK
AND ON THE ALLEGION CUSTOMER WEBSITE, WHICH TERMS ARE EXPRESSLY
INCORPORATED HEREIN BY REFERENCE. COMPANY WILL MAIL CUSTOMER A
HARD COPY OF THIS WARRANTY UPON CUSTOMER'S WRITTEN REQUEST. IN
THE EVENT THAT CERTAIN DELIVERABLE WARRANTIES ARE NOT FURNISHED
BY THE COMPANY TO CUSTOMER, COMPANY WARRANTS ONLY TO CUSTOMER
THAT THE DELIVERABLES WILL BE FREE FROM DEFECTS IN MATERIAL
AND WORKMANSHIP FOR A PERIOD OF 12 MONTHS FROM THE DATE OF
SHIPMENT OF THE DELIVERABLES. COMPANY'S SOLE OBLIGATION UNDER
THIS WARRANTY IS LIMITED TO REPAIRING OR REPLACING, AT COMPANY'S
OPTION, THE DEFECTIVE DELIVERABLE, PROVIDED BY CUSTOMER WITHIN 30 DAYS
OF DISCOVERY OF THE DEFECT OR NONCONFORMANCE. COMPANY'S COMPANY'S OPTION, THE DEFECT OR NONCONFORMANCE IS PROVIDED BY CUSTOMER WITHIN 30 DAYS
OF DISCOVERY OF THE DEFECT OR NONCONFORMANCE. COMPANY DISCLAIMS OF DISCOVERY OF THE DEFECT OR NONCONFORMANCE. COMPANY DISCLAIMS ALL OTHER WARRANTIES, EXPRESS OR IMPLIED, WITH RESPECT TO THE DELIVERABLES, INCLUDING BUT NOT LIMITED TO, ANY IMPLIED WARRANTIES OF NON-INFRINGEMENT, MERCHANTABILITY, OR FITNESS FOR A PARTICULAR PURPOSE.

a. Exclusions. The provisions of this Limited Warranty do not apply to Deliverables that: (A) are not the proper size for the application; (B) are not installed in accordance with Company's published installation instructions; (C) are installed with improper or incorrect parts and/or are used for purposes for which they are not designed or intended; (D) have been repaired or altered without the Company's prior written consent; (E) have been subjected to misuse, abuse, negligence or accident; (F) have been improperly stored, installed, maintained or operated; (G) have been used in violation of written instructions provided by Company to Customer; (H) have been subjected to improper temperature, humidity, or other environmental conditions, or (1) have been affected by normal wear and tear. In addition, the provisions of this Limited Warranty do not apply to any defects or issues with the design or performance of equipment or products not manufactured by Company, nor does it apply to any code compliance or permit requirements for the assembly, installation, erection or construction of any goods. Company is not responsible for loss or damage resulting from use of Deliverables in conjunction with parts or systems not manufactured by Company. Accessories or products furnished by the Company, but

manufactured by others, shall carry whatever warranty the manufacturers have conveyed to the Company and which can be passed to Customer.

b. <u>Services</u>. Company warrants that its services will be free from defects in material and workmanship for a period of 12 months from the date of completion of the particular items of service. Company's sole obligation under this service warranty is limited to repair to report of the particular in the particular is the property of the particular property of the par or reperformance, at its option of the service, provided however, if repair or reperformance is either impractical or impossible, the Company will refund to Customer that portion of the price paid to Company for any defective service, provided written notice of the defect or nonconformance is provided by Customer within 30 days of discovery of the nonconformance.

c. Notification. Customer agrees to immediately notify Company in writing if any claim is made against Customer for any damages caused by any modules, parts, products, service or other Deliverables which may be the direct result of any defect in the manufacture of such aforementioned products. Customer agrees to cooperate with Company and its counsel in the defense of such claim and Customer agrees not to settle such claim without Company's written consent. If Customer fails to notify Company of such claim or fails to cooperate in such defense as aforesaid, then Company shall be discharged from any obligations under this Section and shall have no further liability to Customer.

d. Exceptions. The following costs and expenses are not covered by the provisions of these limited warranties: (i) labor costs for the removal and reinstallation of Deliverables or other manufacturer's products; (ii) shipping and freight expenses required to return Deliverables to Company; (iii) normal maintenance; and (iv) economic losses. In addition, the provisions of this warranty are not applicable to anything other than defects in Company's material (products only) or workmanship.

19. <u>LIMITATION OF REMEDIES.</u>
CUSTOMER'S EXCLUSIVE AND SOLE REMEDY ON ACCOUNT OF, OR IN RESPECT OF, THE FURNISHING OF NON-CONFORMING DELIVERABLES, SHALL BE TO (A)
SECURE REPAIR OR REPLACEMENT OF THE PRODUCTS; OR (B) SECURE REPAIR
OR RE-PERFORMANCE OF THE SERVICES OR TO OBTAIN A REFUND OF THE PRICE
PAID FOR THE DEFECTIVE SERVICE, ALL AT COMPANY'S OPTION. IN NO EVENT
WILL THE COMPANY'S MAXIMUM LIABILITY EXCEED THE SELLING PRICE FOR THE
DELIVERABLE. THE WARRANTY, OBLIGATIONS AND LIABILITIES OF COMPANY
(INCLINIBING ITS SUDDIEDES) AND THE DIGHTS AND DEMEDIES OF CISTOMED DELIVERABLE. THE WARRANTY, OBLIGATIONS AND LIABILITIES OF COMPANY (INCLUDING ITS SUPPLIERS) AND THE RIGHTS AND REMEDIES OF CUSTOMER ARE EXCLUSIVE AND ARE IN LIEU OF AND CUSTOMER HEREBY WAIVES AND RELEASES ALL OTHER WARRANTIES, OBLIGATIONS, REPRESENTATIONS OR LIABILITIES EXPRESS OR IMPLIED ARISING BY LAW, IN CONTRACT, TORT (INCLUDING NEGLIGENCE OR STRICT LIABILITY) OR OTHERWISE, INCLUDING BUT NOT LIMITED TO (I) ANY IMPLIED WARRANTY OF MERCHANTABILITY OR FITNESS FOR A PARTICULAR PURPOSE OR ANY WARRANTY IMPLIED THROUGH COURSE OF PERFORMANCE, COURSE OF DEALING, OR USAGE OF TRADE OR (II) CLAIMS ARISING OUT OF THE NEGLIGENCE OF COMPANY OR COMPANY'S SUPPLIERS OR (III) ANY OTHER CLAIM ARISING OUT OF CONNECTED WITH OR SUPPLIERS OR (III) ANY OTHER CLAIM ARISING OUT OF, CONNECTED WITH, OR RESULTING FROM THE PERFORMANCE OF COMPANY OR FROM THE DESIGN, MANUFACTURE, SALE, REPAIR, LEASE OR USE OF THE DELIVERABLE, OR ANY COMPONENT THEREOF, DELIVERED OR RENDERED HEREUNDER OR OTHERWISE.

20. INDEMNIFICATION AND LIMITATION OF LIABILITY. a. Customer shall indemnify, defend and hold Company, and its officers, directors, employees, customers, Affiliates, suppliers, users and agents, (collectively the "Indemnitees") harmless from and against any and all damages, claims, losses, expenses, costs, obligations, liabilities, including without limiting the generality of the foregoing, liabilities for court costs and attorneys' fees,



suffered directly or indirectly by an Indemnitee by reason of, or arising out of any injury, death or loss to any person, or injury to any property (collectively, "Damages"), received or sustained by any person(s) or property, arising out of, occasioned by, attributable or related to i) any breach of any representation or warranty made by Customer, its officers, directors, employees, affiliates, users, agents, representatives or customers to Company or any third party, (ii) any failure by Customer to perform or fulfill any of its covenants, acts and/or omissions to Company or to any third party, or (iii) any litigation, proceeding or claim by any third party relating in any way to the obligations of Customer and/or the Deliverables sold by Company to Customer hereunder. Customer shall not consummate any settlement of any indemnified claim without the Indemnitees' prior written consent. Customer's obligation to indemnify Indemnitees will continue in full force and effect notwithstanding the termination or expiration of any order under this Agreement. In any claim against an Indemnitee by an employee of Customer or any subcontractor or anyone directly or indirectly employed by any of them or anyone for whose acts they may be liable, the indemnification obligations set forth in this Section shall not be limited in any way by or for Customer or any employed by any of them or anyone for whose acts they may be liable, the indemnification obligations set forth in this Section shall not be limited in any way by or for Customer or any subcontractor under any applicable worker's compensation act, disability or other employee benefit act, or insurance coverage. This provision shall survive termination of any order or Agreement. IN NO EVENT WILL COMPANY, ITS OFFICERS, DIRECTORS, EMPLOYEES, CUSTOMERS, AFFILIATES, USERS AND AGENTS, (NOR COMPANY'S SUPPLIERS) BE LIABLE FOR ANY INCIDENTAL, CONSEQUENTIAL, INDIRECT, SPECIAL, OR PUNITIVE DAMAGES OF ANY KIND OR NATURE UNDER ANY CIRCUMSTANCES INCLUDING, BUT NOT LIMITED TO, LOSS OF USE OF THE PRODUCTS, SERVICE INTERRUPTION, LOSS OF PROFITS, LOSS OF REVENUE, LOSS OF INTEREST, LOST GOODWILL, LOSS OF DATA, WORK STOPPAGE, IMPAIRMENT OF OTHER GOODS, LOSS BY REASON OF SHUTDOWN OR NON-OPERATION, INCREASED EXPENSES OF OPERATION, OR CLAIMS OF CUSTOMER'S CUSTOMERS, OR ANY OTHER LOSSES OR DAMAGES ARISING OUT OF ANY LACK OR LOSS OF USE OF THE DELIVERABLES WHETHER BASED ON CONTRACT, WARRANTY, TORT (INCLUDING, BUT NOT LIMITED TO, STRICT LIABILITY OR NEGLIGENCE), PATENT INFRINGEMENT, OR OTHERWISE, EVEN IF ADVISED OF THE POSSIBILITY OF SUCH DAMAGES.

b) INTELLECTUAL PROPERTY INDEMNITY. Company makes no representation or warranty to the Customer that the Deliverables shall not infringe any intellectual property rights including, without limitations, claims arising from patent, copyright, trademark, trade secret, or other intellectual property infringement. Customer agrees to hold Company harmless from and defend the Company against any such claim of intellectual property infringement, including any Damages resulting from that claim, the cost of complying with any preliminary or permanent injunction, and all other costs of defense (including the attorneys' fees and costs), in connection with the foregoing.

c) To the extent that applicable law does not permit any limitations set out in this Agreement, such limitation shall not be applied or

- Agreement, such minimum shall not be applied of invoked, nothing in this Agreement with be interpreted to disclaim liability of Company or the Indemnitees for gross negligence or willful misconduct. The limitations of remedy and liability herein shall not be interpreted to affect Company's obligations, if any, for claims for (i) property damage, (ii) personal injury, or (iii) wrongful death asserted by persons who are not parties to or beneficiaries of this Agreement. Further, the limitations of remedy and liability herein shall not be interpreted to limit Company's or Customer's right, if permitted by applicable law, to assert a claim for contribution among joint tortfeasors in connection with a claim by a person who is not a party to this Agreement.
- 21. **CERTIFICATIONS.** Certification of Deliverables for compliance with UL and ANSI standards are tested and performed by third-party independent laboratories. Any field modification or alteration of certified Deliverables will void certification and Company is not liable to Customer to certify any modified or altered Deliverable.
- 22. TERM FOR CLAIMS. NO ACTION ARISING OUT OF ANY CLAIMED BREACH OF THIS AGREEMENT BY COMPANY MAY BE BROUGHT BY CUSTOMER MORE THAN ONE (1) YEAR AFTER THE CAUSE OF ACTION HAS ARISEN.

23. CONSUMER PRODUCTS WITH RESPECT TO "CONSUMER PRODUCTS" AS DEFINED UNDER THE MAGNUSONMOSS WARRANTY ACT ("MMWA"), THE FOLLOWING STATEMENTS ARE MADE. (A) SOME STATES OR LOCAL LAWS DO NOT ALLOW LIMITATIONS ON HOW LONG AN IMPLIED WARRANTY LASTS, SO THE ABOVE LIMITATION MAY NOT APPLY TO YOU; (B) IF ANY IMPLIED WARRANTY IS PROVIDED UNDER THE MMWA, IT IS LIMITED TO THE DURATION OF THE WARRANTY PROVIDED IN SECTION 18 ABOVE. (C) SOME STATES OR LOCAL LAWS DO NOT ALLOW THE EXCLUSION OR LIMITATION OF INCIDENTAL OR CONSEQUENTIAL DAMAGES, SO THE ABOVE LIMITATION OR EXCLUSION MAY NOT APPLY TO YOU; AND (D) THIS WARRANTY GIVES YOU SPECIFIC LEGAL RIGHTS AND YOU MAY ALSO HAVE OTHER RIGHTS WHICH VARY FROM STATE TO STATE OR LOCATION TO LOCATION.

24. FORCE MAJEURE/EXCUSABLE DELAY. Any delay or failure of Company to perform its obligations hereunder will be excused to the extent that it is caused by an event or occurrence beyond Company's control such as, by way of example and not by way of imitation, acts of God, acts by any governmental authority (whether valid or invalid), governmental laws and regulations not presently in effect, fires, floods, windstorms, explosions, riots, natural disasters, wars, sabotage, accidents, labor problems (including, without limitation, lockouts, strikes, and slowdowns) at Company's facility, its source plant or their suppliers, inability to obtain power, material, labor equipment, or transportation, or court injunction or order. The delivery date will be extended for a time equal to that of the delay and the schedule for Company's performance will be deemed adjusted to that effect.

FROM STATE TO STATE OR LOCATION TO LOCATION.

- **25. ENTIRE AGREEMENT AND AMENDMENT.** This Agreement, together with the attachments, exhibits, webpages, or supplements specifically referenced and incorporated herein, constitute the entire agreement between Company and Customer with respect to the matters contained herein and supersede all previous communications, representations, or agreements, either oral or written between Company and Customer. No agreement or understanding varying or expanding this Agreement will be binding upon either party unless it is in writing and signed by a duly authorized representative of each party hereto
- **26. CONFLICTS.** In the event of any conflict or inconsistency between the terms of any agreement, or any part of an agreement or the various documents (including, but not limited to, electronic documents) between Company and Customer, unless the parties agree otherwise in writing, the various components of the agreements shall be given the following precedence (in descending order of precedence): a) any master agreement or long term agreement between Company and Customer; b) any specific terms, conditions and/or warranties of the individual products or Deliverables; c) the terms and conditions of this Agreement, and d) any purchase order.

27. UNSATISFACTORY CREDIT/TERMINATION FOR INSOLVENCY OR DEFAULT.Customer shall furnish Company with statements evidencing Customer's financial condition as Company may, from time to time, reasonably request, and shall notify Company immediately of any and all events that may have a material adverse effect on Customer's business or financial condition. If Company determines, in its sole discretion, that Customer's financial condition or creditworthiness is inadequate or unsatisfactory, then in addition to Company's other rights, Company may without liability or penalty, take any of the following actions: (i) modify the payment terms for any outstanding and/or future purchases; (ii) cancel any previously accepted orders; (iii) délay any further shipment of Deliverables to Customer; or (iv) any combination of the above.

Company may immediately terminate an order from Customer by giving written notice to Customer in the event of the happening of any of the following or any other comparable event: (i) insolvency of the Customer; (ii) filing of a petition in bankruptcy by or against the Customer; (iii) appointment of a receiver or trustee for the Customer; (iv) execution of an assignment for the benefit of creditors by the Customer, all of which will allow Company to demand reclamation of all affected orders; (v) Customer ceases or threatens to cease to trade; (vi) Company determines that Customer does not meet or no longer meets the credit requirements of Company or Customer's credit account is closed; (vii) any Customer violation of law, specifically including, without limitation, those laws set forth in this Agreement.

In the event of termination in accordance with this section, Company will not be obligated to accept any existing or additional orders from Customer and Company will be released from its obligation to deliver under orders accepted prior to such termination. The rejection or termination of any order by Company will not entitle Customer to any termination or severance compensation, or to any payment in respect to any goodwill established by Customer, or render Company liable for damages on account of the loss of prospective profits, or on account of any loss, expenditure, investment or obligation incurred or made by Customer

No action taken under this Section 27 by Company (nor any failure of Company to act under this Section 27) will constitute a waiver by Company of any of its rights to enforce Customer's obligations, including the obligation of Customer to make payments as required under this Agreement. Upon termination of any order, all amounts owed by Customer to Company will become immediately due and payable, whether or not otherwise then due or payable

- 28. CREDIT RISK ON RESALE OF DELIVERABLES. Customer is responsible for all credit risks with respect to, and for collecting payment for, all Deliverables sold to third parties (including End Users, installers, and/or general contractors) whether or not Customer has made full payment to Company for such Deliverables. The inability of Customer to collect payment for any Deliverable shall not affect Customer's obligation to pay Company for any
- **29. GOVERNING LAW; VENUE; AND EXPENSES.** Any dispute or claim relating to this Agreement shall be governed by and construed according to the laws of the State of Indiana (excluding its conflict of laws principles); and not by the provisions of the 1980 United Nations Convention on the International Sale of Goods. Any disputes or claims shall be instituted and maintained in the courts of the State of Indiana. Customer consents to the exercise of jurisdiction over it by such courts and agrees that Indiana is not an inconvenient forum for any action arising from or relating to this Agreement. Customer agrees to pay for all expenses (including, but not limited to, collection costs, court costs and attorneys' fees) incurred by Company in enforcing the obligations of Customer under this Agreement.
- **30. RELATIONSHIP OF THE PARTIES.** Nothing in this Agreement or any other document creates an employment, partnership, joint venture, or agency relationship between Company and Customer, including that of franchisee/franchisor. No party will have any power or authority to enter into any commitment on behalf of or otherwise bind the any other party on any matter. No employee of Customer will be deemed to be an employee of Company. If any provision of this Agreement is deemed to create a franchise relationship or business opportunity between the Parties, then Company may terminate any purchase order or this Agreement or the Parties shall negotiate in good faith to modify this Agreement so as to effect the original intent of the Parties as closely as possible in a mutually acceptable manner in order that the transactions contemplated hereby are consummated as a reseller agreement and not a franchise or business opportunity agreement.
- **31. SETOFF.** Customer does not have the right to setoff or to back charge against any amounts which become payable to Company under this Agreement or otherwise. Company will not accept responsibility for backcharges for the cost of material or labor by Customer or any third party.
- 32. **ELECTRONIC COMMUNICATIONS AND ELECTRONIC SIGNATURES.** Both parties expressly agree to electronic transactions and acknowledge that documents they sign electronically will bind them to the same extent as a paper signature. Customer represents and warrants to Company that only employees authorized to bind Customer legally shall electronically sign any document under this Agreement. Customer shall comply with any method of electronic communication/payment processing specified by Company, including electronic funds transfer, pay-on-receipt processes/systems, order transmission, releases, electronic signature, and electronic communication systems, including, without limitation, the use of electronic data interchange ("EDI") portals. Notwithstanding the foregoing, e-mails, even those containing a signature block of one of Company's representatives, shall not constitute a signed writing

33. COMPLIANCE WITH APPLICABLE LAWS.

a. <u>General.</u> Company and Customer will comply with all applicable federal, state and municipal laws, regulations, codes, ordinances and orders that pertain to the Deliverables. including but not limited to full compliance with any applicable provisions of The Health Insurance Portability and Accountability Act. Where the Customer is located outside the United States, or where the customer intends to ship the product outside the United States, the Customer shall be responsible for compliance with all U.S. export laws, and for filing all

U.S. Electronic Export Information, as applicable.

b. The Customer acknowledges and agrees that: (i) it shall not violate applicable laws and regulations in performing its duties under this Agreement; (ii) it does not and shall not engage in any conduct that shall violate any applicable anti-bribery or anti-corruption laws or regulations; (iii) it (and its owners, officers, directors, employees and agents) shall not pay, offer, promise or authorize the payment of, either directly or indirectly, anything of value (including but not limited to cash, gifts and entertainment) to (a) any government official or employee of any government; (b) any official or employee of any department, agency, or



instrumentality of a government; (c) any employee of any corporation or entity owned or controlled by a government; (d) any family member of such officials or employees; (e) any political party, party official, or political candidate; or (f) any other persons, owners, officers, directors, employees and agents of any corporation or entity; to improperly or illegally assist in obtaining or retaining business (including but not limited to any contracts, avoidance of duties or reduction of tariffs, reduction of taxes or to obtain money owed, or to obtain regulatory approval) or for the purpose of causing, soliciting or inducing the sale and purchase of the Deliverables by any party, and (iv) it has full knowledge of and will comply with the Company's Code of Conduct for Business Partners as set forth on the Allegion customer website, WHICH IS HEREBY INCORPORATED BY REFERENCE.

c. The Customer shall indemnify and hold the Company harmless from any claim, demand, expense or cost arising from any breach of this Article.
d. The Customer shall permit the Company to conduct an audit or review of the Customer's

financial books and records and business operations at such other times that the Company considers it necessary to confirm compliance with this provision. Such audit may be conducted by representatives of the Company or, at the Company's sole discretion, by a certified public accounting firm selected by the Company. The Customer shall cooperate with any inquiries from the Company's Ethics & Compliance Group.
e. A violation of this provision constitutes a material breach of this Agreement and the

Company may terminate any purchase order or this Agreement immediately, with no opportunity to cure, in accordance with Section 27 of this Agreement.

f. Notwithstanding the foregoing provisions of this Section 33, (i) Company is not responsible for obtaining or maintaining any permits for the performance of services or the verification or compliance with any code requirements relative to the performance of services, (ii) to the extent any sale of Deliverables pursuant to this Agreement may require approval of the U.S. Government, Company's obligations under this Agreement are conditioned upon the grant of such approval and upon compliance by Customer with any restrictions imposed by the U.S. Government in connection with such approval, and (iii) in the event the Deliverables are to be used in a nuclear facility, the Customer shall, prior to such use, arrange for insurance or governmental indemnity protecting Company against liability. The Customer hereby releases and agrees to indemnify Company and its suppliers for any nuclear damage including, but not limited to, loss of use, in any manner arising out of the nuclear incident, whether alleged to be due, in whole or in part by Company or its suppliers.
g. No Inducements. Each party represents to each other that neither it nor any person

acting on its behalf has, in contravention of any applicable law, given or offered to give or will give or offer to give, any sum of money or other material consideration to any person, directly or indirectly, as an inducement to obtain business hereunder or to influence the granting of licenses or other governmental permissions to enter into this Agreement or perform

obligations hereunder.

h. Equal Employment Opportunity, Company is a U.S. federal contractor that complies with Executive Order 11246, as amended, and applicable regulations in 41 CFR Parts 60-1 through 60-60, 29 U.S.C. § 793 and applicable regulations in 41 CFR § 60-74]; and 38 U.S.C. § 4212 and applicable regulations in 41 CFR Part 60-250 and 60-300. **THE FOLLOWING** PROVISIONS ARE INCORPORATED HEREIN BY REFERENCE: Executive Order 11246, as amended by Executive Order 13672, and 41 CFR § 60-4.3(a); Executive Order 11701 and 41 CFR § 60-250.5(a), 60-300.5; Executive Order 11758 and 41 CFR § 60-741.5(a); U.S. immigration laws, including the L-1 Visa Reform Act of 2004 and the H-1B Visa Reform Act of 2004; and Executive Order 13496.

i. <u>Ethical Business Conduct.</u> Customer shall adopt and comply with Company's Business Partner Code of Conduct which is **EXPRESSLY INCORPORATED HEREIN BY REFERENCE.**

- 34. REPRESENTATIONS AND WARRANTIES. Customer represents, warrants and 54. REPRESENTATIONS AND WARRANTIES, COSTOTIED Represents, wand its and covenants to Company that: (a) it has the right, power, and authority to enter into this Agreement and fully perform its obligations hereunder; (b) it has all necessary rights in and to its respective Content and Marks for use within the scope of this Agreement, including the licenses granted herein; and (c) it complies, and at all times shall comply, with all laws, rules, and regulations in effect that are applicable to its performance under this Agreement, including obtaining all such approvals and/or permits as may be required hereunder.
- **35. NO THIRD-PARTY BENEFICIARY.** Each party is entering into this Agreement solely based on the representations contained herein for its own purposes and not for the benefit of any third party.
- **36.** NOTICES AND CHANGE OF ADDRESS. All notices or other communications under this Agreement shall be in writing and delivered in person, or sent by receipted courier, express mail, e-mail, or postage prepaid certified or registered mail, addressed to the party for whom it is intended, at the addresses set forth in this Agreement. Either party may change its address for notice by giving written notice to the other party. Any notice or other communication shall be deemed given no later than the date actually received. Notice by courier, express mail, certified mail, or registered mail shall be deemed given on the date it is officially recorded as delivered and, in the absence of such record of delivery, it shall be rebuttably presumed to have been delivered on the third Business Day after it was deposited. Notices sent by e-mail require tangible confirmation of receipt from addressee
- 37. ASSIGNMENT. Customer may not assign this Agreement without the prior written consent of Company. Company may assign its rights and delegate its duties under this Agreement, without the prior consent of Customer, to an Affiliate, or to a third party in the event of a spin-off, merger, business combination, consolidation or sale of all, or substantially all, of its assets or business that are related to this Agreement. The rights and duties in this Agreement shall bind and inure to the benefit of any such assignee.
- 38. SEVERABILITY. If any provision of this Agreement is held to be invalid, illegal, or unenforceable under any statute, regulation, ordinance, executive order, or other rule of law, that provision will be deemed severed to the extent necessary to comply with such statute, regulation, ordinance, order, or rule. In the event such provision is deemed severed, the parties will negotiate in good faith to arrive at an alternative arrangement approximating the original business objective of the parties. The remaining terms and conditions of this Agreement will remain in effect.
- **39. NO IMPLIED WAIVER.** The failure of either party at any time to require performance by the other party of any provision of this Agreement will in no way affect the right to require such performance at any time thereafter, nor will the waiver of either party of a breach of any provision of this Agreement constitute a waiver of any succeeding breach of the same or any other provision.
- 40. MISCELLANEOUS. (a) This Agreement does not make either party the agent or legal representative of the other party. Neither party is authorized to create any obligation on behalf of the other party including, but not limited to, the obligation for payment of any

service or warranty obligation hereunder; (b) The rights and remedies herein reserved to Company are cumulative and additional to any other rights and remedies provided at law or equity: (c) The official text of this Agreement is in the English language. If this Agreement is translated into another language, the English text will govern any question with respect to interpretation; (d) The headings in this Agreement are for convenience of reference only and do not affect the meaning of this Agreement in any manner.

Capitalized terms have the meanings set forth in this Section, or in the Section in which they first appear in this Agreement.

"Agreement" means these Allegion Terms and Conditions of Sale and Service, together with any applicable Country Supplement or Region Supplement provided by Company, and all of the documents referenced herein or therein.

"Affiliate" means any Person that directly or indirectly, through one or more intermediaries, controls, is controlled by, or is under common control with, the Company. The term "control" (including the terms "controlled by" and "under common control with") means the possession, directly or indirectly, of the power to direct or cause the direction of the management and policies of a Person, whether through the ownership of voting securities, by contract or otherwise.

"Business Day" means any day except Saturday, Sunday or any other day on which commercial banks located in the United States are authorized or required by Law to be closed for business

"Company" means Schlage Lock Company, LLC or any subsidiary or affiliate thereof selling products that are part of the Allegion product portfolio. Schlage Lock Company and/or its subsidiary or affiliates will be severally but not jointly liable under the Agreement.

Company Marks" refers to the Marks of Company

"Confidential Information" shall mean any and all information provided by either party to the other party pertaining to the disclosing party's business. Confidential Information shall include, but not be limited to, any bitting lists, formulae for products, manufacturing processes, production techniques, packaging processes, methods, research materials, ideas, marketing plans and related materials, quality standards, test results and data, apparatus, engineering drawings, contract documents, computer software, hardware, or firmware, business activities information such as financial information, reports, projections, books and records, customer and supplier information, and operations, customer and supplier lists and data, specifications, know how, and other Proprietary Information or Trade Secrets (as defined herein) that either party may furnish to the other party. Confidential Information shall not include information that: (a) is or becomes publicly known if such public knowledge or disclosure is not the result of any act or failure to act on the part of the receiving party; (b) is, at the time of disclosure, already known to the Receiving Party without utilizing the (c) is, at the time of disclosel, alleady known to the Receiving Party which to dullaring the Confidential Information; (c) is information disclosed to the Receiving Party by a third party which is not to the Receiving Party's knowledge, after inquiry of the third party, under a duty of confidentiality to the Disclosing Party; or (d) is independently developed by the Receiving Party without the use of Confidential Information. The Receiving Party shall have the burden of proof as to prior knowledge and absence of breach. Confidential Information may be furnished in any tangible or intangible form including, but not limited to, writings, drawings, computer and other electronic media, logic diagrams, component specifications, graphs, prototypes, samples, or verbal communications and regardless of whether such information is marked or designated as "confidential." For the avoidance of doubt, all information, knowledge or data disclosed by Company to Customer, regardless of whether disclosed in written, tangible, oral, visual or other form, including, without limitation, sample products, equipment, software, or other objects or material, provided by Company to Customer, and all information, knowledge or data which was obtained by Customer from visits to Company's facilities, shall be considered "Confidential Information" under this Agreement.

"Content" means all information (including without limitation any text, music, sound,

photographs, video, graphics, data or software), in any medium, on a particular Company Web page or Website or in Marketing Materials.

"Customer" means the purchaser of Deliverables from Company.

"Deliverables" means any good or service or both purchased by Customer from Company under these General Terms and Conditions of Sale and Service.

"End Users" means the purchaser that (a) has acquired a Deliverable from Customer for (i) its own and its Affiliates' internal use and not for resale, remarketing or distribution or (ii) incorporation into its own products and (b) is an individual or entity, other than any federal, state or local agency, office or division.

"IP" means all intellectual property and industrial property rights comprising or relating to/ of the following: (a) Patents; (b) Trademarks; (c) internet domain names, whether or not Trademarks, registered by any authorized private registrar or Governmental Authority, web addresses, web pages, website and URLs; (d) works of authorship, expressions, designs and design registrations, whether or not copyrightable, including copyrights and copyrightable works, software and firmware, application programming interfaces, architecture, files, records, schematics, data, data files, and databases and other specifications and documentation; (e) Trade Secrets; and (f) all other intellectual property and industrial property rights, and all rights, interests and protections that are associated with, equivalent or similar to, or required for the exercise of, any of the foregoing, however arising, in each case whether registered or unregistered and including all registrations and applications for, and renewals or extensions of, such rights or forms of protection pursuant to the Laws of any jurisdiction throughout in any part of the world.

"Marketing Materials" means all marketing brochures, buckslips, pamphlets, emails, text, call scripts or other material, whether in printed format, audio or audiovisual format, or in any other format, that contain any (i) Content relating to the Company Deliverables or (ii)

Company Marks.

"Marks" means collectively the domain names, trademarks, trade names, service marks, trade dress, logos, and the like used or provided by either party for use in connection with this

"Patents" means all patents (including all reissues, divisionals, provisionals, continuations and continuations-in-part, re-examinations, renewals, substitutions and extensions thereof), patent applications, and other patent rights and any other Governmental Authority-issued indicia of invention ownership (including inventor's certificates, petty patents and patent utility models).

'Person" means a person or entity.

"Price Books" mean Company's current Price Book in effect for the applicable Deliverable being purchased by Customer.

"Trade Secrets" means and includes business or technical information of either party, including processes, formulas, devices, techniques, compilations and other material that a party attempts to maintain in secret and that derive commercial value for such party from not being generally known to the public or readily ascertainable through independent development or reverse engineering.

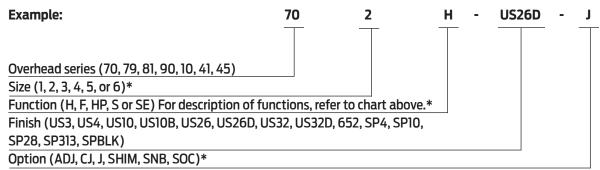


Function & Option Guide Series 70, 79, 81, 90, 100, 410 & 450

POP Functions HOLD OPEN & STOP — The hold open function may be turned on or off on all models except the 410's and 450's. The tension on the hold open is adjustable so that one	70	79	81	90	100	/10	
turned on or off on all models except the 410's and 450's.					IUU	410	450
can adjust the amount of force required to pull the door out of hold open on all except the 81 Series. All holders include the STOP function.	✓	√	✓	1	1	\	1
FRICTION HOLD OPEN — Multi-point hold open mechanism. Tension on hold open is adjustable.				1	1	√	1
INTERNAL HOLD OPEN & STOP — The hold open mechanism is contained completely within the channel. The hold open is automatic and is not field selectable or adjustable.					1		
unctions							
STOP-ONLY — A shock-absorbing spring stops the door.	1	1	1	1	1	1	1
STOP-ONLY with Single Point Hold-Open ELECTRONIC Closer — The shock-absorbing spring ground in the standard Stop-Only holders is replaced by an adjustable fixed stop block.				1	1	√	✓
ADJUSTABLE JAMB BRACKET — This option provides for manual setting of the degree of opening, from 85 to 110 degrees. The standard jamb bracket is replaced by a 12" track.					1		
CLOSER JAMB BRACKET — For use with LCN 5030 Closers. Specify Handing (LH or RH).					1		
ANGLE JAMB BRACKET — An angle jamb bracket is provided to convert standard unit to hinge side or flush transom mounting.	✓	1	✓	1			✓
	FRICTION HOLD OPEN — Multi-point hold open mechanism. Tension on hold open is adjustable. INTERNAL HOLD OPEN & STOP — The hold open mechanism is contained completely within the channel. The hold open is automatic and is not field selectable or adjustable. JINCTIONS STOP-ONLY — A shock-absorbing spring stops the door. STOP-ONLY with Single Point Hold-Open ELECTRONIC Closer — The shock-absorbing spring ground in the standard Stop-Only holders is replaced by an adjustable fixed stop block. ADJUSTABLE JAMB BRACKET — This option provides for manual setting of the degree of opening, from 85 to 110 degrees. The standard jamb bracket is replaced by a 12" track. CLOSER JAMB BRACKET — For use with LCN 5030 Closers. Specify Handing (LH or RH). ANGLE JAMB BRACKET — An angle jamb bracket is provided to convert standard unit to hinge side or flush transom mounting.	FRICTION HOLD OPEN — Multi-point hold open mechanism. Tension on hold open is adjustable. INTERNAL HOLD OPEN & STOP — The hold open mechanism is contained completely within the channel. The hold open is automatic and is not field selectable or adjustable. JINCTIONS STOP-ONLY — A shock-absorbing spring stops the door. STOP-ONLY with Single Point Hold-Open ELECTRONIC Closer — The shock-absorbing spring ground in the standard Stop-Only holders is replaced by an adjustable fixed stop block. ADJUSTABLE JAMB BRACKET — This option provides for manual setting of the degree of opening, from 85 to 110 degrees. The standard jamb bracket is replaced by a 12" track. CLOSER JAMB BRACKET — For use with LCN 5030 Closers. Specify Handing (LH or RH). ANGLE JAMB BRACKET — An angle jamb bracket is provided to convert standard unit to hinge side or flush transom mounting.	FRICTION HOLD OPEN — Multi-point hold open mechanism. Tension on hold open is adjustable. INTERNAL HOLD OPEN & STOP — The hold open mechanism is contained completely within the channel. The hold open is automatic and is not field selectable or adjustable. JINCTIONS STOP-ONLY — A shock-absorbing spring stops the door. STOP-ONLY with Single Point Hold-Open ELECTRONIC Closer — The shock-absorbing spring ground in the standard Stop-Only holders is replaced by an adjustable fixed stop block. ADJUSTABLE JAMB BRACKET — This option provides for manual setting of the degree of opening, from 85 to 110 degrees. The standard jamb bracket is replaced by a 12" track. CLOSER JAMB BRACKET — For use with LCN 5030 Closers. Specify Handing (LH or RH). ANGLE JAMB BRACKET — An angle jamb bracket is provided to convert standard unit to hinge side or flush transom mounting.	FRICTION HOLD OPEN — Multi-point hold open mechanism. Tension on hold open is adjustable. INTERNAL HOLD OPEN & STOP — The hold open mechanism is contained completely within the channel. The hold open is automatic and is not field selectable or adjustable. Jinctions STOP-ONLY — A shock-absorbing spring stops the door. STOP-ONLY with Single Point Hold-Open ELECTRONIC Closer — The shock-absorbing spring ground in the standard Stop-Only holders is replaced by an adjustable fixed stop block. ADJUSTABLE JAMB BRACKET — This option provides for manual setting of the degree of opening, from 85 to 110 degrees. The standard jamb bracket is replaced by a 12" track. CLOSER JAMB BRACKET — For use with LCN 5030 Closers. Specify Handing (LH or RH). ANGLE JAMB BRACKET — An angle jamb bracket is provided to convert standard unit to hinge side or flush transom mounting.	FRICTION HOLD OPEN — Multi-point hold open mechanism. Tension on hold open is adjustable. INTERNAL HOLD OPEN & STOP — The hold open mechanism is contained completely within the channel. The hold open is automatic and is not field selectable or adjustable. JINCTIONS STOP-ONLY — A shock-absorbing spring stops the door. STOP-ONLY with Single Point Hold-Open ELECTRONIC Closer — The shock-absorbing spring ground in the standard Stop-Only holders is replaced by an adjustable fixed stop block. ADJUSTABLE JAMB BRACKET — This option provides for manual setting of the degree of opening, from 85 to 110 degrees. The standard jamb bracket is replaced by a 12" track. CLOSER JAMB BRACKET — For use with LCN 5030 Closers. Specify Handing (LH or RH). ANGLE JAMB BRACKET — An angle jamb bracket is provided to convert standard unit to hinge side or flush transom mounting.	FRICTION HOLD OPEN — Multi-point hold open mechanism. Tension on hold open is adjustable. INTERNAL HOLD OPEN & STOP — The hold open mechanism is contained completely within the channel. The hold open is automatic and is not field selectable or adjustable. JINCTIONS STOP-ONLY — A shock-absorbing spring stops the door. STOP-ONLY with Single Point Hold-Open ELECTRONIC Closer — The shock-absorbing spring ground in the standard Stop-Only holders is replaced by an adjustable fixed stop block. ADJUSTABLE JAMB BRACKET — This option provides for manual setting of the degree of opening, from 85 to 110 degrees. The standard jamb bracket is replaced by a 12" track. CLOSER JAMB BRACKET — For use with LCN 5030 Closers. Specify Handing (LH or RH). ANGLE JAMB BRACKET — An angle jamb bracket is provided to convert standard unit to hinge side or flush transom mounting.	FRICTION HOLD OPEN — Multi-point hold open mechanism. Tension on hold open is adjustable. INTERNAL HOLD OPEN & STOP — The hold open mechanism is contained completely within the channel. The hold open is automatic and is not field selectable or adjustable. JINCTIONS STOP-ONLY — A shock-absorbing spring stops the door. STOP-ONLY with Single Point Hold-Open ELECTRONIC Closer — The shock-absorbing spring ground in the standard Stop-Only holders is replaced by an adjustable fixed stop block. ADJUSTABLE JAMB BRACKET — This option provides for manual setting of the degree of opening, from 85 to 110 degrees. The standard jamb bracket is replaced by a 12" track. CLOSER JAMB BRACKET — For use with LCN 5030 Closers. Specify Handing (LH or RH). ANGLE JAMB BRACKET — An angle jamb bracket is provided to convert standard unit to hinge side or flush transom mounting.

Surface Overheads are furnished for standard 1-3/4" thick doors. For doors over 1-3/4" up to 2-1/4", please specify when ordering - no additional charge. Other thicknesses available, please specify when ordering - additional charge.

Overhead Holders and Stops - How to Order



^{*}Please refer to individual Overhead Series price book pages for availability of finish, size, function and options.

70 Series Heavy-Duty 79 Series Extra Heavy-Duty Surface Overhead Holders & Stops



item*	Description	US10, US26D	US3, US4, US10B, US26	SP4, SP10, SP313, SPBLK
702H	70 Series, Size 2, Hold-Open	\$191	\$204	\$181
703H	70 Series, Size 3, Hold-Open	191	204	181
704H	70 Series, Size 4, Hold-Open	191	204	181
705H	70 Series, Size 5, Hold-Open	191	204	181
706H	70 Series, Size 6, Hold-Open	191	204	181
702S	70 Series, Size 2, Stop-Only	191	204	181
703S	70 Series, Size 3, Stop-Only	191	204	181
704S	70 Series, Size 4, Stop-Only	191	204	181
705S	70 Series, Size 5, Stop-Only	191	204	181
706S	70 Series, Size 6, Stop-Only	191	204	181
792H	79 Series, Size 2, Hold-Open	536	542	399
793H	79 Series, Size 3, Hold-Open	536	542	399
794H	79 Series, Size 4, Hold-Open	536	542	399
795H	79 Series, Size 5, Hold-Open	536	542	399
796H	79 Series, Size 6, Hold-Open	536	542	399
792S	79 Series, Size 2, Stop-Only	536	542	399
793S	79 Series, Size 3, Stop-Only	536	542	399
794S	79 Series, Size 4, Stop-Only	536	542	399
795S	79 Series, Size 5, Stop-Only	536	542	399
796S	79 Series, Size 6, Stop-Only	536	542	399

^{*}For help in determining the size, please see chart below.

Options and Accessories				SP28.	
Item	Description	US32D	US10, US26D	US3, US4, US10B, US26	SP4, SP10, SP313, SPBLK
J suffix (70 series)*	Angle Jamb Bracket	•	\$49	\$49	\$49
J suffix (79 series)*	Angle Jamb Bracket	-	111	111	111
SNB-1 suffix (70)	Sex bolt (set) Doors up to 2" thick	-	30	30	30
SNB-2 suffix (70)	Sex bolt (set) Doors up to 3" thick	-	37	37	37
SNB-1 suffix (79)	Sex bolt (set) Doors up to 2" thick	-	60	60	60
SNB-2 suffix (79)	Sex bolt (set) Doors up to 3" thick	-	69	69	69
SOC suffix (70)	Pin-in-Socket Security Screws	\$29	-		-
SOC suffix (79)	Pin-in-Socket Security Screws	27	-	-	-
AJK 70*	70 Series Angle Jamb Bracket Kit	-	62	62	62
AJK 79*	79 Series Angle Jamb Bracket Kit	-	139	139	139
For Door thicknesses	Over 3"		80	80	80

^{*} Note: Angle Jamb Brackets affix to Standard Jamb Brackets to allow for flush transom. Conversion Kits are sold separately in the Parts Price List.

Optional Finishes – RAL Powder-Coat Finish (For information on available colors, consult factory)

Item	Description	List Add
1-10 Units	List Add to Stainless Steel (US32D) price	\$86
11 - 25 Units	List Add to Stainless Steel (US32D) price	60
26 or more Units	List Add to Stainless Steel (US32D) price	43

70 & 79 Series Sizing Chart — This chart illustrates the most common types of hinging & door opening sizes. For unusual door or hinge details, consult Glynn-Johnson's Technical Support.

Opening size with doors hung with:

Series & Size	Butts / Offset Pivots	Center Pivots
702 & 792	23-1/16″-27″	27-1/16″-33″
703 & 793	27-1/16 <i>″-</i> 33 <i>″</i>	33-1/16 <i>"</i> -39 <i>"</i>
704 & 794	33-1/16 <i>"</i> -39 <i>"</i>	39-1/16″-45″
705 & 795	39-1/16 <i>"</i> -45 <i>"</i>	45-1/16 <i>″-</i> 51 <i>″</i>
706 & 796	45-1/16 <i>"-</i> 54 <i>"</i>	51-1/16″-59″



81 Series Heavy-Duty Surface Overhead Holders & Stops

(Formerly 80 Series)



			US4, US10,	US3,	
Item*	Description	US32D	US10B	US32	652
813H	81 Series, Size 3, Hold-Open	\$292	\$333	\$347	\$248
814H	81 Series, Size 4, Hold-Open	292	333	347	248
815H	81 Series, Size 5, Hold-Open	292	333	347	248
816H	81 Series, Size 6, Hold-Open	292	333	347	248
813S	81 Series, Size 3, Stop-Only	255	293	308	214
814S	81 Series, Size 4, Stop-Only	255	293	308	214
815S	81 Series, Size 5, Stop-Only	255	293	308	214
816S	81 Series, Size 6, Stop-Only	255	293	308	214

^{*} For help in determining size, please see chart below.

Options and Accessories

Item*	Description	List Add All Finishes
J suffix	Angle Jamb Bracket	\$40
SHIM-1 suffix	1/4″ Shim for Blade Stop Mounting	21
SHIM-2 suffix	1/2″ Shim for Blade Stop Mounting	28
SHIM-3 suffix	3/4″ Shim for Blade Stop Mounting	42
SOC suffix	Pin-in-Socket Security Screws	23
AJK 81*	Angle Jamb Bracket Kit	49
SHK 81-1	1/4" Shim Kit for Blade Stop Mounting	21
SHK 81-2	1/2″ Shim Kit for Blade Stop Mounting	28
SHK 81-3	3/4″ Shim Kit for Blade Stop Mounting	42
For Door Thickness over 2	21/4″	74

^{*} Note: Angle Jamb Brackets affix to Standard Jamb Brackets to allow for flush transom or hinge side mounting (stop-only models).

Conversion Kits are sold separately in the Parts Price List.

81 Series Sizing Chart – This chart illustrates the most common types of hinging & door opening sizes. For unusual door or hinge details, consult Glynn-Johnson's Technical Support.

Opening size	ze with doors	hung with:

Series & Size	Butts / Offset Pivots	Center Pivots
813	27-1/16"-33"	33-1/16"-39"
814	33-1/16"-39"	39-1/16"-45"
815	39-1/16"-45"	45-1/16"-51"
816	45-1/16"-54"	51-1/16"-59"



90 Series Heavy-Duty Surface Overhead Holders & Stops



Item*	Description	US32D	US4, US10	US3, US32	US10B	652	SP10, SP313, SPBLK
902H	90 Series, Size 2, Hold-Open	\$288	\$304	\$334	\$321	\$212	\$178
903H	90 Series, Size 3, Hold-Open	288	304	334	321	212	178
904H	90 Series, Size 4, Hold-Open	288	304	334	321	212	178
905H	90 Series, Size 5, Hold-Open	288	304	334	321	212	178
906H	90 Series, Size 6, Hold-Open	288	304	334	321	212	178
902S	90 Series, Size 2, Stop-Only	288	304	334	321	212	178
903S	90 Series, Size 3, Stop-Only	288	304	334	321	212	178
904S	90 Series, Size 4, Stop-Only	288	304	334	321	212	178
905S	90 Series, Size 5, Stop-Only	288	304	334	321	212	178
906S	90 Series, Size 6, Stop-Only	288	304	334	321	212	178
902F	90 Series, Size 2, Friction Hold-Open	288	304	334	321	212	178
903F	90 Series, Size 3, Friction Hold-Open	288	304	334	321	212	178
904F	90 Series, Size 4, Friction Hold-Open	288	304	334	321	212	178
905F	90 Series, Size 5, Friction Hold-Open	288	304	334	321	212	178
906F	90 Series, Size 6, Friction Hold-Open	288	304	334	321	212	178

^{*} For help in determining size, please see chart below.

Options and Accessories

Options and Accesso	List Add	
Item*	Description	All Finishes
SE suffix	Stop-Only function for use with Single Point Hold-Open Electronic Closers	\$41
J suffix*	Angle Jamb Bracket	40
SHIM-1 suffix	1/4" Shim for Blade Stop Mounting	26
SHIM-2 suffix	1/2" Shim for Blade Stop Mounting	34
SHIM-3 suffix	3/4" Shim for Blade Stop Mounting	52
SOC suffix	Pin-in-Socket Security Screws	23
AJK90*	Angle Jamb Bracket Kit	49
SHK 90-1	1/4" Shim Kit for Blade Stop Mounting	26
SHK 90-2	1/2" Shim Kit for Blade Stop Mounting	34
SHK 90-3	3/4" Shim Kit for Blade Stop Mounting	52
For Door thickness over 21/4	и	78

^{*} Note: Angle Jamb Brackets affix to Standard Jamb Brackets to allow for flush transom or hinge side mounting. Conversion Kits are sold separately in the Parts Price List.

Optional Finishes – RAL Powder-Coat Finish (For information on available colors, consult factory)

Item	Description	List Add
1-10 Units	List Add to Stainless Steel (US32D) price	\$86
11 - 25 Units	List Add to Stainless Steel (US32D) price	60
26 or more Units	List Add to Stainless Steel (US32D) price	43

90 Series Sizing Chart – This chart illustrates the most common types of hinging & door opening sizes. For unusual door or hinge details, consult Glynn-Johnson's Technical Support.

Opening size with doors hung with:

Series & Size	Butts / Offset Pivots	Center Pivots
902	23-1/16"-27"	27-1/16"-33"
903	27-1/16"-33"	33-1/16"-39"
904	33-1/16"-39"	39-1/16"-45"
905	39-1/16"-45"	45-1/16"-51"
906	45-1/16"-54"	51-1/16"-59"



100 Series Heavy-Duty Surface Concealed Overhead Holders & Stops



						,
Item*	Description	US32D	US10	US4, US10B	US3, US32	SP313, SPBLK
101H, 102H	100 Series, Size 1 or 2, Hold-Open	\$278	\$291	\$294	\$311	\$277
103H, 104H	100 Series, Size 3 or 4, Hold-Open	278	291	294	311	277
105H, 106H	100 Series, Size 5 or 6, Hold-Open	278	291	294	311	277
1015, 1025	100 Series, Size 1 or 2, Stop-Only	278	291	294	311	277
103S,104S	100 Series, Size 3 or 4, Stop-Only	278	291	294	311	277
105S, 106S	100 Series, Size 5 or 6, Stop-Only	278	291	294	311	277
101F, 102F	100 Series, Size 1 or 2, Friction Hold-Open	278	291	294	311	277
103F, 104F	100 Series, Size 3 or 4, Friction Hold-Open	278	291	294	311	277
105F, 106F	100 Series, Size 5 or 6, Friction Hold-Open	278	291	294	311	277
101HP, 102HP	100 Series, Size 1 or 2, Internal Hold-Open	278	291	294	311	277
103HP, 104HP	100 Series, Size 3 or 4, Internal Hold-Open	278	291	294	311	277
105HP, 106HP	100 Series, Size 5 or 6, Internal Hold-Open	278	291	294	311	277

^{*} For help in determining size, please see chart below.

SE suffix

ADJ suffix

CJ suffix

SOC suffix

SOC suffix (ADJ)

List Add

SP28,

C	ptions and Accessorie	S
	Item	Description

Description	US32D	US10	US4, US10B	US3, US32	SP4, SP10, SP313, SPBLK
Stop-Only function for use with Single Point Hold- Open Electronic Closers.	\$24	\$24	\$24	\$24	\$24
Adjustable Jamb Bracket Available on models 103-106 (Allows for field adjustment of Hold-Open 85-110 degrees)	56	56	56	56	56
Special Jamb Bracket for use with LCN 5030 Closers. Specify Handing.	45	45	45	45	45
Pin-in-Socket Security Screws	10	10	10	10	10
Pin-in-Socket Security Screws	10	10	10	10	10

Conversion Kits sold separately See Parts section.

Optional Finishes – RAL Powder-Coat Finish (For information on available colors, consult factory).

Item	Description	List Add
1-10 Units	List Add to Stainless Steel (US32D) price	\$88
11 - 25 Units	List Add to Stainless Steel (US32D) price	60
26 or more Units	List Add to Stainless Steel (US32D) price	43

100 Series Sizing Chart - This chart illustrates the most common types of hinging & door opening sizes. For unusual door or hinge details, consult Glynn-Johnson's Technical Support.

Opening size with doors hung with:

Opening size with doors hong with.		
Series & Size	Butts / Offset Pivots	Center Pivots
101	18"-23"	Not Available
102	23-1/16"-27"	Not Available
103	27-1/16"-33"	33-1/16"-39"
104	33-1/16"-39"	39-1/16"-45"
105	39-1/16"-45"	45-1/16"-51"
106	45-1/16"-54"	51-1/16"-59"



410 Series Medium-Duty Concealed Overhead Holders & Stops



Item*	Description	US32D	US4, US10	US3, US32	US10B	652	SP10, SP313, SPBLK
411H	410 Series, Size 1, Hold-Open	\$104	\$114	\$123	\$115	\$87	\$80
412H	410 Series, Size 2, Hold-Open	104	114	123	115	87	80
413H	410 Series, Size 3, Hold-Open	104	114	123	115	87	80
414H	410 Series, Size 4, Hold-Open	104	114	123	115	87	80
415H	410 Series, Size 5, Hold-Open	104	114	123	115	87	80
411S	410 Series, Size 1, Stop-Only	104	114	123	115	87	80
412S	410 Series, Size 2, Stop-Only	104	114	123	115	87	80
413S	410 Series, Size 3, Stop-Only	104	114	123	115	87	80
414S	410 Series, Size 4, Stop-Only	104	114	123	115	87	80
415S	410 Series, Size 5, Stop-Only	104	114	123	115	87	80
411F	410 Series, Size 1, Friction Hold-Open	104	114	123	115	87	80
412F	410 Series, Size 2, Friction Hold-Open	104	114	123	115	87	80
413F	410 Series, Size 3, Friction Hold-Open	104	114	123	115	87	80
414F	410 Series, Size 4, Friction Hold-Open	104	114	123	115	87	80
415F	410 Series, Size 5, Friction Hold-Open	104	114	123	115	87	80

^{*} For help in determining size, please see chart below.

Options and Accessories

Item	Description	List Add All Finishes
SE suffix	Stop-Only function for use with Single Point Hold-Open Electronic Closers	\$20
SOC suffix	Pin-in-Socket Security Screws	15

Conversion Kits sold separately See Parts section.

Optional Finishes – RAL Powder-Coat Finish (For information on available colors, consult factory)

Item	Description	List Add
1-10 Units	List Add to Stainless Steel (US32D) price	\$86
11 - 25 Units	List Add to Stainless Steel (US32D) price	60
26 or more Units	List Add to Stainless Steel (US32D) price	43

410 Series Sizing Chart – This chart illustrates the most common types of hinging & door opening sizes. For unusual door or hinge details, consult Glynn-Johnson's Technical Support.

Series & Size	Butts / Offset Pivots	Center Pivots
411	18"-23"	Not Available
412	23-1/16"-27"	Not Available
413	27-1/16"-33"	33-1/16"-39"
414	33-1/16"-39"	39-1/16"-45"
415	39-1/16"-45"	45-1/16"-51"



450 Series Medium-Duty Surface Overhead Holders & Stops



ltem*	Description	US32D	US4, US10	US3, US32	US10B	652	SP313, SPBLK
451H	450 Series, Size 1, Hold-Open	\$128	\$137	\$155	\$141	\$98	\$84
452H	450 Series, Size 2, Hold-Open	128	137	155	141	98	84
453H	450 Series, Size 3, Hold-Open	128	137	155	141	98	84
454H	450 Series, Size 4, Hold-Open	128	137	155	141	98	84
455H	450 Series, Size 5, Hold-Open	128	137	155	141	98	84
451S	450 Series, Size 1, Stop-Only	128	137	155	141	98	84
452S	450 Series, Size 2, Stop-Only	128	137	155	141	98	84
453S	450 Series, Size 3, Stop-Only	128	137	155	141	98	84
454S	450 Series, Size 4, Stop-Only	128	137	155	141	98	84
455S	450 Series, Size 5, Stop-Only	128	137	155	141	98	84
451F	450 Series, Size 1, Friction Hold-Open	128	137	155	141	98	84
452F	450 Series, Size 2, Friction Hold-Open	128	137	155	141	98	84
453F	450 Series, Size 3, Friction Hold-Open	128	137	155	141	98	84
454F	450 Series, Size 4, Friction Hold-Open	128	137	155	141	98	84
455F	450 Series, Size 5, Friction Hold-Open	128	137	155	141	98	84

^{*} For help in determining size, please see chart below.

Options and Accessories

options and Accessor	ies	List ∆dd
Item	Description	All Finishes
SE suffix	Stop-Only function for use with Single Point Hold-Open Electronic Closers	\$20
J suffix*	Angle Jamb Bracket	35
SHIM-1 suffix	3/16" Shim Kit for Blade Stop Mounting	15
SHIM-2 suffix	3/8″ Shim Kit for Blade Stop Mounting	25
SHIM-3 suffix	9/16" Shim Kit for Blade Stop Mounting	32
SOC suffix	Pin-in-Socket Security Screws	23
1-3/8" Dr Thickness	Mounting Package for 1-3/8" Door	34
2-1/4" Dr Thickness	Mounting Package for up to 2-1/4" Door	20
For Door Thickness over 21	/4"	80
AJK 450*	450 Series Angle Jamb Bracket Kit	44
SHK 450-1	3/16" Shim Kit for Blade Stop Mounting	15
SHK 450-2	3/8" Shim Kit for Blade Stop Mounting	25
SHK 450-3	9/16" Shim Kit for Blade Stop Mounting	32

^{*} Note: Angle Jamb Brackets affix to Standard Jamb Brackets to allow for flush transom or hinge side mounting. **Conversion Kits sold separately See Parts section.**

Optional Finishes – RAL Powder-Coat Finish (For information on available colors, consult factory)

Item	Description	List Add
1-10 Units	List Add to Stainless Steel (US32D) price	\$86
11 - 25 Units	List Add to Stainless Steel (US32D) price	60
26 or more Units	List Add to Stainless Steel (US32D) price	43

450 Series Sizing Chart – This chart illustrates the most common types of hinging & door opening sizes. For unusual door or hinge details, consult Glynn-Johnson's Technical Support.

Series & Size	Butts / Offset Pivots	Center Pivots
451	18″-23″	23-1/16″-27″
452	23-1/16″-27″	27-1/16″-33″
453	27-1/16″-33″	33-1/16″-39″
454	33-1/16″-39″	39-1/16″-45″
455	39-1/16 <i>″</i> -45 <i>″</i>	45-1/16″-51″



280 Series Sensaguard Stand Alone Holder/Release Smoke Detector



Item	Description	US28	313AN
280	Sensaguard Stand Alone Holder/Release Smoke Detector	\$883	\$917
	- Battery Operated Hold-Open/Release		
Built-in Smoke Detector			
	Non-Handed Mounts on Push or Pull Side of Door		
	Fits Doors 30" and Larger		

Options

Item	Description	All Finishes
SOC suffix	Pin-in-Socket Security Screws	\$22

HL6 Push/Pull Latch and PL7 and PL8 Privacy Function Push/Pull Latch





Item*	Description	US26D	US32D	US26	US32	US10	US3, US10B
HL6-2	Push/Pull Latch - 2-3/4" Backset	\$308	\$356	\$382	\$378	\$365	\$390
HL6-3	Push/Pull Latch - 3-3/4" Backset	308	356	382	378	365	390
HL6-5	Push/Pull Latch - 5" Backset	308	356	382	378	365	390
PL7-2	Push Side Thumbturn - 2-3/4" Backset	401	459	481	490	473	492
PL7-3	Push Side Thumbturn - 3-3/4" Backset	401	459	481	490	473	492
PL7-5	Push Side Thumbturn - 5" Backset	401	459	481	490	473	492
PL8-2	Pull Side Thumbturn - 2-3/4" Backset	401	459	481	490	473	492
PL8-3	Pull Side Thumbturn - 3-3/4" Backset	401	459	481	490	473	492
PL8-5	Pull Side Thumbturn - 5" Backset	401	459	481	490	473	492

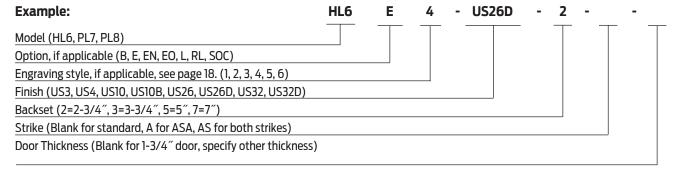
Options

Item	Description	List Add
7" suffix	7" Backset	46
A suffix	ASA Strike, ANSI 115.1 (1-1/4" x 4-7/8"), when ordered with latch	N/C
AS suffix	Both Standard & ASA Strikes	27
B suffix	Brass base material on US26D	50
E suffix	Engraved Push and Pull. (See page 18 for ordering guide)	50
EN suffix	Pull Only Latch	List Deduct 60
EO suffix	Push Only Latch	List Deduct 60
Lsuffix	Lead Lining	92
RLsuffix	Roller Latch Conversion	44
SOC suffix	Pin-in-Socket Security Screws	27
Standard HL6 with Do	79	
PL7 or PL8 with Door	N/A	

Optional Finishes – RAL Powder-Coat Finish (For information on available colors, consult factory).

Item	Description	List Add
1-10 Units	List Add to Stainless Steel (US32D) price	\$83
11 - 25 Units	List Add to Stainless Steel (US32D) price	60
26 or more Units	List Add to Stainless Steel (US32D) price	42
Anti-Microbial Coating is available for the HL and PL Series in US26D and US32D finishes. Specify US26D-AM or US32D-AM when ordering.		27

Push/Pull Latches - How to Order





US26.

Push/Pull Mortise Lock Combination

- · Schlage L-Series Lock Included.
- · Cylinders are not included and are not available through Glynn-Johnson
- · On functions with cylinders, handles must be mounted in down position on key side or horizontally on both sides.
- On functions with thumbturns, handles must be mounted in the horizontal position.
- · All units 2-3/4" backset
- · ASA strike furnished with all units.



Description	HSSED	IICIOR IICZ	115% 11510	US32D
-				
Passage Function	• -	\$889	•	\$889
Privacy Function	889	929	929	929
Office/Inner Entry Function	889	929	929	929
Apartment Entrance Function	851	889	889	889
Classroom Function	851	889	889	889
Storeroom Function	851	889	889	889
Institution Function	851	889	889	889
Storeroom Function w/ Electric Locking or Unlocking	1452	1490	1490	1490
Institution Function w/ Electric Locking or Unlocking	1521	1559	1559	1559
Entrance Function	889	929	929	929
Dormitory Exit Function	889	929	929	929
Closet/Storeroom Function	889	929	929	929
Store/Utility Function	889	929	929	929
Dorm Bedroom Function	889	929	929	929
Hotel Lock Function	889	929	929	929
Hotel Lock Function	889	929	929	929
Less Mortise Lock	365	400	400	400
n using with 9095EL/EU solid spindle.				
	Office/Inner Entry Function Apartment Entrance Function Classroom Function Storeroom Function Institution Function Storeroom Function w/ Electric Locking or Unlocking Institution Function w/ Electric Locking or Unlocking Entrance Function Dormitory Exit Function Closet/Storeroom Function Store/Utility Function Dorm Bedroom Function Hotel Lock Function Less Mortise Lock	Passage Function \$89 Office/Inner Entry Function 889 Apartment Entrance Function 851 Classroom Function 851 Storeroom Function 851 Institution Function 851 Storeroom Function 951 Storeroom Function W/ Electric Locking or Unlocking 1452 Institution Function W/ Electric Locking or Unlocking 1521 Entrance Function 889 Dormitory Exit Function 889 Closet/Storeroom Function 889 Store/Utility Function 889 Dorm Bedroom Function 889 Hotel Lock Function 889 Less Mortise Lock 365	Passage Function \$851 \$889 Privacy Function 889 929 Office/Inner Entry Function 889 929 Apartment Entrance Function 851 889 Classroom Function 851 889 Storeroom Function 851 889 Institution Function 851 889 Storeroom Function w/ Electric Locking or Unlocking 1452 1490 Institution Function w/ Electric Locking or Unlocking 1521 1559 Entrance Function 889 929 Dormitory Exit Function 889 929 Closet/Storeroom Function 889 929 Store/Utility Function 889 929 Dorm Bedroom Function 889 929 Hotel Lock Function 889 929 Less Mortise Lock 365 400	Passage Function \$851 \$889 \$889 Privacy Function 889 929 929 Office/Inner Entry Function 889 929 929 Apartment Entrance Function 851 889 889 Classroom Function 851 889 889 Storeroom Function 851 889 889 Institution Function 851 889 889 Storeroom Function w/ Electric Locking or Unlocking 1452 1490 1490 Institution Function w/ Electric Locking or Unlocking 1521 1559 1559 Entrance Function 889 929 929 Dormitory Exit Function 889 929 929 Closet/Storeroom Function 889 929 929 Store/Utility Function 889 929 929 Dorm Bedroom Function 889 929 929 Hotel Lock Function 889 929 929 Less Mortise Lock 365 400 400

^{*}Thumbturn functions

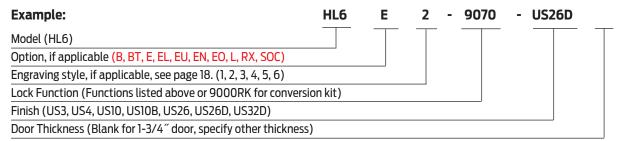
Options

Item	Description	List Add
Lsuffix	Lead Lining	\$256
E suffix	Engraved Push and Pull. (See page 18 for ordering guide)	50
B suffix	Brass base material on US26D	List Deduct 50
SOC suffix	Pin-in-Socket Security Screws	List Deduct 27
EO suffix	Push Side Only Latch	140
EN suffix	Pull Side Only Latch	140
BT suffix	Bent Tab for Mortise Lock Strike	58
RX suffix	9092EL/EU or 9095EL/EU	254

Optional Finishes – RAL Powder-Coat Finish (For information on available colors, consult factory)

Item	Description	List Add
1 - 10 Units	List Add to Stainless Steel (US32D) price	\$86
11 - 25 Units	List Add to Stainless Steel (US32D) price	60
26 or more Units	List Add to Stainless Steel (US32D) price	43
	s available for the HL and PL-series in US26D and US32D finishes. 532D-AM when ordering.	27

Push/Pull Latches - How to Order





Engraving Guide

Liigiaviiig oolde			Mounting Position	To Order, Specify
	P U S H	P U L L	Push Up, Pull Down Any backset Non-handed No PL7 or PL8	EI
	P U S H	P U L L	Push Up, Pull Up Any Backset Non-handed	E2
- - -	PUSH	PULL	Horizontal Engraving Any Backset RH No PL7 or PL8	E 3
¶ <u> </u>	PUSH	PULL	Horizontal Engraving Any Backset LH No PL7 or PL8	E4
	P D o H	P U L L	Push Down, Pull Up Any Backset Non-Handed No PL7 or PL8	E5
	P O S H	P U L L	Push Down, Pull Down Any Backset Non-handed	E6
<u> </u>	PUSH	PULL	Horizontal Engraving 7" Backset only RH No Mortise Lock No PL7 or PL8	E4
	PUSH	PULL	Horizontal Engraving 7 Backset only LH No Mortise Lock No PL7 or PL8	E3

HOW TO USE THIS PARTS PRICE LIST

To find a part number and its list price:

- First, **start with the product** where the part is used.
- Next, **scan the descriptions** shown below the product.
- Once you find the description, **determine the finish**, if applicable.
- From there, **note the part number** to use when ordering. If directed, refer to the HOW TO ORDER guide used to order most arm assemblies, channel assemblies, and handle assemblies.

If you are unable to find a part, or if you already know the part number but do not know where it is being used and you need its list price, please contact Glynn-Johnson Customer Service using the information provided on the inside front cover.

70 Series

Description	Finish	Part No.	List Price Each
70 Door Bracket & Pin	US3	OHPART.10001	\$67.00
70 Door Bracket & Pin	US4	OHPART.10002	67.00
70 Door Bracket & Pin	US10	OHPART.10003	56.00
70 Door Bracket & Pin	US10B	OHPART.10004	67.00
70 Door Bracket & Pin	US26	OHPART.10005	67.00
70 Door Bracket & Pin	US26D	OHPART.10006	49.00
70 Door Bracket & Pin	SP4	OHPART.10007	33.00
70 Door Bracket & Pin	SP10	OHPART.10008	33.00
70 Door Bracket & Pin	SP313	OHPART.10009	33.00
70 Door Bracket & Pin	SP28	OHPART.10010	33.00
70 Door Bracket & Pin	SPBLK	OHPART.10011	33.00
70 Jamb Bracket	US3	OHPART.10012	99.00
70 Jamb Bracket	US4	OHPART.10013	99.00
70 Jamb Bracket	US10	OHPART.10014	92.00
70 Jamb Bracket	US10B	OHPART.10015	99.00
70 Jamb Bracket	US26	OHPART.10016	99.00
70 Jamb Bracket	US26D	OHPART.10017	92.00
70 Jamb Bracket	SP4	OHPART.10017	87.00
70 Jamb Bracket	SP10	OHPART.10019	87.00
70 Jamb Bracket	SP313	OHPART.10019	87.00
70 Jamb Bracket			
	SP28	OHPART.10021	87.00
70 Jamb Bracket	SPBLK	OHPART.10022	87.00
70 Hook Assembly - Hold Open Conversion	US3	OHPART.10023	47.00
70 Hook Assembly - Hold Open Conversion	US4	OHPART.10024	47.00
70 Hook Assembly - Hold Open Conversion	US10	OHPART.10025	47.00
70 Hook Assembly - Hold Open Conversion	US10B	OHPART.10026	47.00
70 Hook Assembly - Hold Open Conversion	US26	OHPART.10027	47.00
70 Hook Assembly - Hold Open Conversion	US26D	OHPART.10028	47.00
70 Hook Assembly - Hold Open Conversion	SP4	OHPART.10029	47.00
70 Hook Assembly - Hold Open Conversion	SP10	OHPART.10030	47.00
70 Hook Assembly - Hold Open Conversion	SP313	OHPART.10031	47.00
70 Hook Assembly - Hold Open Conversion	SP28	OHPART.10032	47.00
70 Hook Assembly - Hold Open Conversion	SPBLK	OHPART.10033	47.00
70 Stop Washer - Stop Only Conversion	-	OHPART.10034	9.00
70 Shock Spring	-	OHPART.10035	7.00
70 Roll Pin (Pkg of 10)	<u>-</u>	OHPART.10036	7.00
70 Adjustment Nut (Pkg of 10)	-	OHPART.10037	9.00
70 Mounting Pkg	US3,US4,SP4	OHPART.10038	26.00
70 Mounting Pkg	US10,SP10	OHPART.10039	26.00
70 Mounting Pkg	US10B,SP313	OHPART.10040	26.00
70 Mounting Pkg	US26,US26D,SP28	OHPART.10041	26.00
70 Mounting Pkg	SPBLK	OHPART.10042	26.00
70 Security Mounting Pkg	-	OHPART.10043	29.00
70 Mounting Pkg - 2 1/4" Door	US3,US4,SP4	OHPART.10044	26.00
70 Mounting Pkg - 21/4" Door	US10,SP10	OHPART.10045	26.00
70 Mounting Pkg - 21/4" Door	US10B,SP313	OHPART.10046	26.00
70 Mounting Pkg - 21/4" Door	US26,US26D,SP28	OHPART.10047	26.00
70 Mounting Pkg - 21/4" Door	SPBLK	OHPART.10048	26.00
70/79/81/90 Angle Screw Pkg	US3,US4,SP4	OHPART.10049	9.00
70/79/81/90 Angle Screw Pkg	US10,SP10	OHPART.10050	9.00
70/79/81/90 Angle Screw Pkg	US10B,SP313	OHPART.10051	9.00
70/79/81/90 Angle Screw Pkg	US26,US26D,SP28	OHPART.10052	9.00
70/79/81/90 Angle Screw Pkg	SPBLK	OHPART.10053	9.00



70 Series (continued)

Description	Finish	Part No.	List Price Each
70 Sex Bolt Pkg, Up to 2" Door (Set of 3)	US3,US4	OHPART.10054	\$30.00
70 Sex Bolt Pkg, Up to 2" Door (Set of 3)	US10,SP10	OHPART.10055	30.00
70 Sex Bolt Pkg, Up to 2" Door (Set of 3)	US10B,SP313	OHPART.10056	30.00
70 Sex Bolt Pkg, Up to 2" Door (Set of 3)	US26,US26D	OHPART.10057	30.00
70 Sex Bolt Pkg, Up to 2" Door (Set of 3)	SP4	OHPART.10058	30.00
70 Sex Bolt Pkg, Up to 2" Door (Set of 3)	SP28	OHPART.10059	30.00
70 Sex Bolt Pkg, Up to 2" Door (Set of 3)	SPBLK	OHPART.10060	30.00
70 Sex Bolt Pkg, 2" to 3" Door (Set of 3)	US3,US4	OHPART.10061	38.00
70 Sex Bolt Pkg, 2" to 3" Door (Set of 3)	US10,SP10	OHPART.10062	38.00
70 Sex Bolt Pkg, 2" to 3" Door (Set of 3)	US10B,SP313	OHPART.10063	38.00
70 Sex Bolt Pkg, 2" to 3" Door (Set of 3)	US26,US26D	OHPART.10064	38.00
70 Sex Bolt Pkg, 2" to 3" Door (Set of 3)	SP4	OHPART.10065	38.00
70 Sex Bolt Pkg, 2" to 3" Door (Set of 3)	SP28	OHPART.10066	38.00
70 Sex Bolt Pkg, 2" to 3" Door (Set of 3)	SPBLK	OHPART.10067	38.00

79 Series

79 Door Bracket & Pin US4 OHPART.10102 100.00 79 Door Bracket & Pin US10 OHPART.10103 92.00 79 Door Bracket & Pin US10B OHPART.10104 100.00 79 Door Bracket & Pin US26 OHPART.10106 92.00 79 Door Bracket & Pin US26D OHPART.10107 57.00 79 Door Bracket & Pin SP4 OHPART.10108 57.00 79 Door Bracket & Pin SP33 OHPART.10109 57.00 79 Door Bracket & Pin SP33 OHPART.1010 57.00 79 Door Bracket & Pin SP28 OHPART.1011 57.00 79 Jamb Bracket US3 OHPART.1011 57.00 79 Jamb Bracket US3 OHPART.1011 57.00 79 Jamb Bracket US4 OHPART.1011 57.00 79 Jamb Bracket US4 OHPART.1011 307.00 79 Jamb Bracket US10 OHPART.10114 229.00 79 Jamb Bracket US26 OHPART.10115 307.00 79 Jamb Bracket US26 OHPART.10116 </th <th>79 Door Bracket & Pin</th> <th>US3</th> <th>OHPART.10101</th> <th>\$100.00</th>	79 Door Bracket & Pin	US3	OHPART.10101	\$100.00
79 Door Bracket & Prin US10B OHPART.10104 100.00 79 Door Bracket & Prin US26 OHPART.10105 100.00 79 Door Bracket & Prin US26D OHPART.10106 92.00 79 Door Bracket & Prin SP4 OHPART.10108 57.00 79 Door Bracket & Prin SP10 OHPART.10108 57.00 79 Door Bracket & Prin SP333 OHPART.10109 57.00 79 Door Bracket & Prin SP28 OHPART.10110 57.00 79 Door Bracket & Prin SPBLK OHPART.10111 57.00 79 Jamb Bracket US3 OHPART.10112 307.00 79 Jamb Bracket US4 OHPART.10113 307.00 79 Jamb Bracket US10 OHPART.10114 229.00 79 Jamb Bracket US26 OHPART.10116 307.00 79 Jamb Bracket US26 OHPART.10117 229.00 79 Jamb Bracket US26D OHPART.10117 229.00 79 Jamb Bracket SP4 OHPART.10119 176.00 79 Jamb Bracket SP313	79 Door Bracket & Pin	US4	OHPART.10102	100.00
79 Door Bracket & Pin US26 OHPART.10105 100.00 79 Door Bracket & Pin US26D OHPART.10106 92.00 79 Door Bracket & Pin SP4 OHPART.10107 57.00 79 Door Bracket & Pin SP10 OHPART.10108 57.00 79 Door Bracket & Pin SP313 OHPART.10110 57.00 79 Door Bracket & Pin SPBLK OHPART.10110 57.00 79 Jord Bracket & Pin SPBLK OHPART.10111 57.00 79 Jamb Bracket US3 OHPART.10112 307.00 79 Jamb Bracket US4 OHPART.10113 307.00 79 Jamb Bracket US10 OHPART.10114 229.00 79 Jamb Bracket US26 OHPART.10115 307.00 79 Jamb Bracket US26 OHPART.10116 307.00 79 Jamb Bracket US26 OHPART.10117 229.00 79 Jamb Bracket SP4 OHPART.10118 176.00 79 Jamb Bracket SP3 OHPART.10119 176.00 79 Jamb Bracket SP333 OHPART.10121	79 Door Bracket & Pin	US10	OHPART.10103	92.00
79 Door Bracket & Pin US26D OHPART.10106 92.00 79 Door Bracket & Pin SP4 OHPART.10107 57.00 79 Door Bracket & Pin SP10 OHPART.10108 57.00 79 Door Bracket & Pin SP313 OHPART.10109 57.00 79 Door Bracket & Pin SP28 OHPART.10110 57.00 79 Door Bracket & Pin SPBLK OHPART.10111 57.00 79 Jamb Bracket US3 OHPART.10112 307.00 79 Jamb Bracket US4 OHPART.10113 307.00 79 Jamb Bracket US100 OHPART.10114 229.00 79 Jamb Bracket US26D OHPART.10115 307.00 79 Jamb Bracket US26 OHPART.10116 307.00 79 Jamb Bracket US26D OHPART.10117 229.00 79 Jamb Bracket SP4 OHPART.10118 176.00 79 Jamb Bracket SP3 OHPART.10119 176.00 79 Jamb Bracket SP33 OHPART.10120 176.00 79 Jamb Bracket SP28 OHPART.10121	79 Door Bracket & Pin	US10B	OHPART.10104	100.00
79 Door Bracket & Pin SP4 OHPART.10107 57.00 79 Door Bracket & Pin SP10 OHPART.10108 57.00 79 Door Bracket & Pin SP313 OHPART.10110 57.00 79 Door Bracket & Pin SP28 OHPART.10111 57.00 79 Door Bracket & Pin SPBLK OHPART.10111 57.00 79 Jamb Bracket US3 OHPART.10112 307.00 79 Jamb Bracket US4 OHPART.10113 307.00 79 Jamb Bracket US10 OHPART.10114 229.00 79 Jamb Bracket US26 OHPART.10115 307.00 79 Jamb Bracket US26 OHPART.10116 307.00 79 Jamb Bracket US26D OHPART.10117 229.00 79 Jamb Bracket SP4 OHPART.10118 176.00 79 Jamb Bracket SP10 OHPART.10119 176.00 79 Jamb Bracket SP313 OHPART.10120 176.00 79 Jamb Bracket SP28 OHPART.10121 176.00 79 Jamb Bracket SP28 OHPART.10122	79 Door Bracket & Pin	US26	OHPART.10105	100.00
79 Door Bracket & Pin SP10 OHPART.10108 57.00 79 Door Bracket & Pin SP313 OHPART.10109 57.00 79 Door Bracket & Pin SP28 OHPART.10110 57.00 79 Door Bracket & Pin SPBLK OHPART.10111 57.00 79 Jamb Bracket US3 OHPART.10112 307.00 79 Jamb Bracket US4 OHPART.10113 307.00 79 Jamb Bracket US10 OHPART.10114 229.00 79 Jamb Bracket US10B OHPART.10115 307.00 79 Jamb Bracket US26 OHPART.10116 307.00 79 Jamb Bracket US26D OHPART.10117 229.00 79 Jamb Bracket SP4 OHPART.10118 176.00 79 Jamb Bracket SP10 OHPART.10119 176.00 79 Jamb Bracket SP313 OHPART.10120 176.00 79 Jamb Bracket SP313 OHPART.10121 176.00 79 Jamb Bracket SP28 OHPART.10122 176.00 79 Hook Assembly - Hold Open Conversion US3 OH	79 Door Bracket & Pin	US26D	OHPART.10106	92.00
79 Door Bracket & Prin SP313 OHPART.1010 57.00 79 Door Bracket & Prin SP28 OHPART.10110 57.00 79 Door Bracket & Prin SPBLK OHPART.10111 57.00 79 Jamb Bracket US3 OHPART.10112 307.00 79 Jamb Bracket US4 OHPART.10113 307.00 79 Jamb Bracket US10 OHPART.10114 229.00 79 Jamb Bracket US10B OHPART.10115 307.00 79 Jamb Bracket US26 OHPART.10116 307.00 79 Jamb Bracket US26D OHPART.10117 229.00 79 Jamb Bracket SP4 OHPART.10118 176.00 79 Jamb Bracket SP10 OHPART.10119 176.00 79 Jamb Bracket SP313 OHPART.10120 176.00 79 Jamb Bracket SP28 OHPART.10121 176.00 79 Jamb Bracket SP28 OHPART.10122 176.00 79 Hook Assembly - Hold Open Conversion US3 OHPART.10123 82.00 79 Hook Assembly - Hold Open Conversion US10<	79 Door Bracket & Pin	SP4	OHPART.10107	57.00
79 Door Bracket & Pin SP28 OHPART.10110 57.00 79 Door Bracket & Pin SPBLK OHPART.10111 57.00 79 Jamb Bracket US3 OHPART.10112 307.00 79 Jamb Bracket US4 OHPART.10113 307.00 79 Jamb Bracket US10 OHPART.10114 229.00 79 Jamb Bracket US10B OHPART.10115 307.00 79 Jamb Bracket US26 OHPART.10116 307.00 79 Jamb Bracket US26D OHPART.10117 229.00 79 Jamb Bracket SP4 OHPART.10118 176.00 79 Jamb Bracket SP10 OHPART.10119 176.00 79 Jamb Bracket SP313 OHPART.10120 176.00 79 Jamb Bracket SP28 OHPART.10121 176.00 79 Jamb Bracket SP28 OHPART.10122 176.00 79 Hook Assembly - Hold Open Conversion US3 OHPART.10123 82.00 79 Hook Assembly - Hold Open Conversion US4 OHPART.10124 82.00 79 Hook Assembly - Hold Open Conversion	79 Door Bracket & Pin	SP10	OHPART.10108	57.00
79 Door Bracket & Pin SPBLK OHPART.10111 57.00 79 Jamb Bracket US3 OHPART.10112 307.00 79 Jamb Bracket US4 OHPART.10113 307.00 79 Jamb Bracket US10 OHPART.10114 229.00 79 Jamb Bracket US10B OHPART.10115 307.00 79 Jamb Bracket US26 OHPART.10116 307.00 79 Jamb Bracket US26D OHPART.10117 229.00 79 Jamb Bracket SP4 OHPART.10118 176.00 79 Jamb Bracket SP10 OHPART.10119 176.00 79 Jamb Bracket SP313 OHPART.10120 176.00 79 Jamb Bracket SP28 OHPART.10121 176.00 79 Jamb Bracket SPBLK OHPART.10121 176.00 79 Hook Assembly - Hold Open Conversion US3 OHPART.10122 176.00 79 Hook Assembly - Hold Open Conversion US4 OHPART.10123 82.00 79 Hook Assembly - Hold Open Conversion US10B OHPART.10126 82.00 79 Hook Assembly - Hold Ope	79 Door Bracket & Pin	SP313	OHPART.10109	57.00
79 Jamb Bracket US3 OHPART.10112 307.00 79 Jamb Bracket US4 OHPART.10113 307.00 79 Jamb Bracket US10 OHPART.10114 229.00 79 Jamb Bracket US10B OHPART.10115 307.00 79 Jamb Bracket US26 OHPART.10116 307.00 79 Jamb Bracket US26D OHPART.10117 229.00 79 Jamb Bracket SP4 OHPART.10118 176.00 79 Jamb Bracket SP10 OHPART.10119 176.00 79 Jamb Bracket SP313 OHPART.10120 176.00 79 Jamb Bracket SP28 OHPART.10121 176.00 79 Jamb Bracket SP28 OHPART.10121 176.00 79 Jamb Bracket SP28 OHPART.10122 176.00 79 Hook Assembly - Hold Open Conversion US3 OHPART.10122 176.00 79 Hook Assembly - Hold Open Conversion US4 OHPART.10123 82.00 79 Hook Assembly - Hold Open Conversion US26 OHPART.10126 82.00 79 Hook Assembly - Hold Open Conver	79 Door Bracket & Pin	SP28	OHPART.10110	57.00
79 Jamb Bracket US4 OHPART.10113 307.00 79 Jamb Bracket US10 OHPART.10114 229.00 79 Jamb Bracket US10B OHPART.10115 307.00 79 Jamb Bracket US26 OHPART.10116 307.00 79 Jamb Bracket US26D OHPART.10117 229.00 79 Jamb Bracket SP4 OHPART.10118 176.00 79 Jamb Bracket SP10 OHPART.10119 176.00 79 Jamb Bracket SP313 OHPART.10120 176.00 79 Jamb Bracket SP28 OHPART.10121 176.00 79 Jamb Bracket SPBLK OHPART.10121 176.00 79 Jamb Bracket SPBLK OHPART.10121 176.00 79 Hook Assembly - Hold Open Conversion US3 OHPART.10122 176.00 79 Hook Assembly - Hold Open Conversion US4 OHPART.10123 82.00 79 Hook Assembly - Hold Open Conversion US10 OHPART.10125 82.00 79 Hook Assembly - Hold Open Conversion US26 OHPART.10127 82.00 79 Hook A	79 Door Bracket & Pin	SPBLK	OHPART.10111	57.00
79 Jamb Bracket US10 OHPART.10114 229.00 79 Jamb Bracket US10B OHPART.10115 307.00 79 Jamb Bracket US26 OHPART.10116 307.00 79 Jamb Bracket US26D OHPART.10117 229.00 79 Jamb Bracket SP4 OHPART.10118 176.00 79 Jamb Bracket SP10 OHPART.10119 176.00 79 Jamb Bracket SP313 OHPART.10120 176.00 79 Jamb Bracket SP28 OHPART.10121 176.00 79 Jamb Bracket SPBLK OHPART.10122 176.00 79 Jamb Bracket SP28 OHPART.10121 176.00 79 Jamb Bracket SP28 OHPART.10122 176.00 79 Jamb Bracket SP28 OHPART.10121 176.00 79 Hook Assembly - Hold Open Conversion US3 OHPART.10123 82.00 79 Hook Assembly - Hold Open Conversion US4 OHPART.10124 82.00 79 Hook Assembly - Hold Open Conversion US26 OHPART.10127 82.00 79 Hook Assembly - Hold Open Conv	79 Jamb Bracket	US3	OHPART.10112	307.00
79 Jamb Bracket US10B OHPART.10115 307.00 79 Jamb Bracket US26 OHPART.10116 307.00 79 Jamb Bracket US26D OHPART.10117 229.00 79 Jamb Bracket SP4 OHPART.10118 176.00 79 Jamb Bracket SP10 OHPART.10119 176.00 79 Jamb Bracket SP313 OHPART.10120 176.00 79 Jamb Bracket SP28 OHPART.10121 176.00 79 Jamb Bracket SPBLK OHPART.10122 176.00 79 Hook Assembly - Hold Open Conversion US3 OHPART.10123 82.00 79 Hook Assembly - Hold Open Conversion US10 OHPART.10124 82.00 79 Hook Assembly - Hold Open Conversion US10B OHPART.10126 82.00 79 Hook Assembly - Hold Open Conversion US26D OHPART.10128 82.00 79 Hook Assembly - Hold Open Conversion SP4 OHPART.10130 82.00 79 Hook Assembly - Hold Open Conversion SP10 OHPART.10131 82.00 79 Hook Assembly - Hold Open Conversion SP10 OHPART.1013	79 Jamb Bracket	US4	OHPART.10113	307.00
79 Jamb Bracket US26 OHPART.10116 307.00 79 Jamb Bracket US26D OHPART.10117 229.00 79 Jamb Bracket SP4 OHPART.10118 176.00 79 Jamb Bracket SP10 OHPART.10119 176.00 79 Jamb Bracket SP313 OHPART.10120 176.00 79 Jamb Bracket SP28 OHPART.10121 176.00 79 Jamb Bracket SPBLK OHPART.10122 176.00 79 Jamb Bracket SPBLK OHPART.10123 82.00 79 Hook Assembly - Hold Open Conversion US3 OHPART.10124 82.00 79 Hook Assembly - Hold Open Conversion US26 OHPART.10127 82.00 79 Hook Assembly - Hold Open Conversion SP4 OHPART.10129 82.00 79 Hook Assembly - Hold Open C	79 Jamb Bracket	US10	OHPART.10114	229.00
79 Jamb Bracket US26D OHPART.10117 229.00 79 Jamb Bracket SP4 OHPART.10118 176.00 79 Jamb Bracket SP10 OHPART.10119 176.00 79 Jamb Bracket SP313 OHPART.10120 176.00 79 Jamb Bracket SP28 OHPART.10121 176.00 79 Jamb Bracket SPBLK OHPART.10122 176.00 79 Jamb Bracket SPBLK OHPART.10122 176.00 79 Jamb Bracket SPBLK OHPART.10122 176.00 79 Jamb Bracket SP28 OHPART.10121 176.00 79 Jamb Bracket SP28 OHPART.10122 176.00 79 Jamb Bracket SPBLK OHPART.10122 176.00 79 Jamb Bracket SPBLK OHPART.10123 82.00 79 Hook Assembly - Hold Open Conversion US10 OHPART.10124 82.00 79 Hook Assembly - Hold Open Conversion US26 OHPART.10127 82.00 79 Hook Assembly - Hold Open Conversion SP4 OHPART.10130 82.00 79 Hook Assembly - Hold Open C	79 Jamb Bracket	US10B	OHPART.10115	307.00
79 Jamb Bracket SP4 OHPART.10118 176.00 79 Jamb Bracket SP10 OHPART.10119 176.00 79 Jamb Bracket SP313 OHPART.10120 176.00 79 Jamb Bracket SP28 OHPART.10121 176.00 79 Jamb Bracket SPBLK OHPART.10122 176.00 79 Hook Assembly - Hold Open Conversion US3 OHPART.10123 82.00 79 Hook Assembly - Hold Open Conversion US4 OHPART.10124 82.00 79 Hook Assembly - Hold Open Conversion US10 OHPART.10125 82.00 79 Hook Assembly - Hold Open Conversion US26 OHPART.10127 82.00 79 Hook Assembly - Hold Open Conversion US26D OHPART.10128 82.00 79 Hook Assembly - Hold Open Conversion SP4 OHPART.10129 82.00 79 Hook Assembly - Hold Open Conversion SP10 OHPART.10131 82.00 79 Hook Assembly - Hold Open Conversion SP313 OHPART.10131 82.00 79 Hook Assembly - Hold Open Conversion SP28 OHPART.10132 82.00	79 Jamb Bracket	US26	OHPART.10116	307.00
79 Jamb Bracket SP10 OHPART.10119 176.00 79 Jamb Bracket SP313 OHPART.10120 176.00 79 Jamb Bracket SP28 OHPART.10121 176.00 79 Jamb Bracket SPBLK OHPART.10122 176.00 79 Hook Assembly - Hold Open Conversion US3 OHPART.10123 82.00 79 Hook Assembly - Hold Open Conversion US10 OHPART.10124 82.00 79 Hook Assembly - Hold Open Conversion US10B OHPART.10126 82.00 79 Hook Assembly - Hold Open Conversion US26 OHPART.10127 82.00 79 Hook Assembly - Hold Open Conversion US26D OHPART.10128 82.00 79 Hook Assembly - Hold Open Conversion SP4 OHPART.10129 82.00 79 Hook Assembly - Hold Open Conversion SP10 OHPART.10130 82.00 79 Hook Assembly - Hold Open Conversion SP313 OHPART.10131 82.00 79 Hook Assembly - Hold Open Conversion SP28 OHPART.10132 82.00	79 Jamb Bracket	US26D	OHPART.10117	229.00
79 Jamb Bracket SP313 OHPART.10120 176.00 79 Jamb Bracket SP28 OHPART.10121 176.00 79 Jamb Bracket SPBLK OHPART.10122 176.00 79 Hook Assembly - Hold Open Conversion US3 OHPART.10123 82.00 79 Hook Assembly - Hold Open Conversion US4 OHPART.10124 82.00 79 Hook Assembly - Hold Open Conversion US10 OHPART.10125 82.00 79 Hook Assembly - Hold Open Conversion US26 OHPART.10126 82.00 79 Hook Assembly - Hold Open Conversion US26D OHPART.10128 82.00 79 Hook Assembly - Hold Open Conversion SP4 OHPART.10129 82.00 79 Hook Assembly - Hold Open Conversion SP10 OHPART.10130 82.00 79 Hook Assembly - Hold Open Conversion SP313 OHPART.10131 82.00 79 Hook Assembly - Hold Open Conversion SP28 OHPART.10132 82.00	79 Jamb Bracket	SP4	OHPART.10118	176.00
79 Jamb Bracket SP28 OHPART.10121 176.00 79 Jamb Bracket SPBLK OHPART.10122 176.00 79 Hook Assembly - Hold Open Conversion US3 OHPART.10123 82.00 79 Hook Assembly - Hold Open Conversion US4 OHPART.10124 82.00 79 Hook Assembly - Hold Open Conversion US10 OHPART.10125 82.00 79 Hook Assembly - Hold Open Conversion US26 OHPART.10127 82.00 79 Hook Assembly - Hold Open Conversion US26D OHPART.10128 82.00 79 Hook Assembly - Hold Open Conversion SP4 OHPART.10129 82.00 79 Hook Assembly - Hold Open Conversion SP10 OHPART.10130 82.00 79 Hook Assembly - Hold Open Conversion SP313 OHPART.10131 82.00 79 Hook Assembly - Hold Open Conversion SP28 OHPART.10132 82.00	79 Jamb Bracket	SP10	OHPART.10119	176.00
79 Jamb Bracket SPBLK OHPART.10122 176.00 79 Hook Assembly - Hold Open Conversion US3 OHPART.10123 82.00 79 Hook Assembly - Hold Open Conversion US4 OHPART.10124 82.00 79 Hook Assembly - Hold Open Conversion US10 OHPART.10125 82.00 79 Hook Assembly - Hold Open Conversion US10B OHPART.10126 82.00 79 Hook Assembly - Hold Open Conversion US26 OHPART.10127 82.00 79 Hook Assembly - Hold Open Conversion SP4 OHPART.10129 82.00 79 Hook Assembly - Hold Open Conversion SP10 OHPART.10130 82.00 79 Hook Assembly - Hold Open Conversion SP313 OHPART.10131 82.00 79 Hook Assembly - Hold Open Conversion SP28 OHPART.10132 82.00	79 Jamb Bracket	SP313	OHPART.10120	176.00
79 Hook Assembly - Hold Open Conversion US3 OHPART.10123 82.00 79 Hook Assembly - Hold Open Conversion US4 OHPART.10124 82.00 79 Hook Assembly - Hold Open Conversion US10 OHPART.10125 82.00 79 Hook Assembly - Hold Open Conversion US10B OHPART.10126 82.00 79 Hook Assembly - Hold Open Conversion US26 OHPART.10127 82.00 79 Hook Assembly - Hold Open Conversion SP4 OHPART.10129 82.00 79 Hook Assembly - Hold Open Conversion SP10 OHPART.10130 82.00 79 Hook Assembly - Hold Open Conversion SP313 OHPART.10131 82.00 79 Hook Assembly - Hold Open Conversion SP28 OHPART.10132 82.00	79 Jamb Bracket	SP28	OHPART.10121	176.00
79 Hook Assembly - Hold Open Conversion US4 OHPART.10124 82.00 79 Hook Assembly - Hold Open Conversion US10 OHPART.10125 82.00 79 Hook Assembly - Hold Open Conversion US10B OHPART.10126 82.00 79 Hook Assembly - Hold Open Conversion US26 OHPART.10127 82.00 79 Hook Assembly - Hold Open Conversion US26D OHPART.10128 82.00 79 Hook Assembly - Hold Open Conversion SP4 OHPART.10129 82.00 79 Hook Assembly - Hold Open Conversion SP10 OHPART.10130 82.00 79 Hook Assembly - Hold Open Conversion SP313 OHPART.10131 82.00 79 Hook Assembly - Hold Open Conversion SP28 OHPART.10132 82.00	79 Jamb Bracket	SPBLK	OHPART.10122	176.00
79 Hook Assembly - Hold Open Conversion US10 OHPART.10125 82.00 79 Hook Assembly - Hold Open Conversion US10B OHPART.10126 82.00 79 Hook Assembly - Hold Open Conversion US26 OHPART.10127 82.00 79 Hook Assembly - Hold Open Conversion US26D OHPART.10128 82.00 79 Hook Assembly - Hold Open Conversion SP4 OHPART.10129 82.00 79 Hook Assembly - Hold Open Conversion SP10 OHPART.10130 82.00 79 Hook Assembly - Hold Open Conversion SP313 OHPART.10131 82.00 79 Hook Assembly - Hold Open Conversion SP28 OHPART.10132 82.00	79 Hook Assembly - Hold Open Conversion	US3	OHPART.10123	82.00
79 Hook Assembly - Hold Open Conversion US10B OHPART.10126 82.00 79 Hook Assembly - Hold Open Conversion US26 OHPART.10127 82.00 79 Hook Assembly - Hold Open Conversion US26D OHPART.10128 82.00 79 Hook Assembly - Hold Open Conversion SP4 OHPART.10129 82.00 79 Hook Assembly - Hold Open Conversion SP10 OHPART.10130 82.00 79 Hook Assembly - Hold Open Conversion SP313 OHPART.10131 82.00 79 Hook Assembly - Hold Open Conversion SP28 OHPART.10132 82.00	79 Hook Assembly - Hold Open Conversion	US4	OHPART.10124	82.00
79 Hook Assembly - Hold Open Conversion US26 OHPART.10127 82.00 79 Hook Assembly - Hold Open Conversion US26D OHPART.10128 82.00 79 Hook Assembly - Hold Open Conversion SP4 OHPART.10129 82.00 79 Hook Assembly - Hold Open Conversion SP10 OHPART.10130 82.00 79 Hook Assembly - Hold Open Conversion SP313 OHPART.10131 82.00 79 Hook Assembly - Hold Open Conversion SP28 OHPART.10132 82.00	79 Hook Assembly - Hold Open Conversion	US10	OHPART.10125	82.00
79 Hook Assembly - Hold Open Conversion US26D OHPART.10128 82.00 79 Hook Assembly - Hold Open Conversion SP4 OHPART.10129 82.00 79 Hook Assembly - Hold Open Conversion SP10 OHPART.10130 82.00 79 Hook Assembly - Hold Open Conversion SP313 OHPART.10131 82.00 79 Hook Assembly - Hold Open Conversion SP28 OHPART.10132 82.00	79 Hook Assembly - Hold Open Conversion	US10B	OHPART.10126	82.00
79 Hook Assembly - Hold Open Conversion SP4 OHPART.10129 82.00 79 Hook Assembly - Hold Open Conversion SP10 OHPART.10130 82.00 79 Hook Assembly - Hold Open Conversion SP313 OHPART.10131 82.00 79 Hook Assembly - Hold Open Conversion SP28 OHPART.10132 82.00	79 Hook Assembly - Hold Open Conversion	US26	OHPART.10127	82.00
79 Hook Assembly - Hold Open Conversion SP10 OHPART.10130 82.00 79 Hook Assembly - Hold Open Conversion SP313 OHPART.10131 82.00 79 Hook Assembly - Hold Open Conversion SP28 OHPART.10132 82.00	79 Hook Assembly - Hold Open Conversion	US26D	OHPART.10128	82.00
79 Hook Assembly - Hold Open ConversionSP313OHPART.1013182.0079 Hook Assembly - Hold Open ConversionSP28OHPART.1013282.00	79 Hook Assembly - Hold Open Conversion	SP4	OHPART.10129	82.00
79 Hook Assembly - Hold Open Conversion SP28 OHPART.10132 82.00	79 Hook Assembly - Hold Open Conversion	SP10	OHPART.10130	82.00
	79 Hook Assembly - Hold Open Conversion	SP313	OHPART.10131	82.00
79 Hook Assembly - Hold Open Conversion SPBLK OHPART.10133 82.00	79 Hook Assembly - Hold Open Conversion	SP28	OHPART.10132	82.00
	79 Hook Assembly - Hold Open Conversion	SPBLK	OHPART.10133	82.00



79 Series (continued)

Description	Finish	Part No.	List Price Each
79 Stop Washer - Stop Only Conversion	-	OHPART.10134	\$9.00
79 Shock Spring	-	OHPART.10135	9.00
79 Roll Pin (Pkg of 10)	-	OHPART.10136	9.00
79 Adjustment Nut (Pkg of 10)	-	OHPART.10137	20.00
79 Mounting Pkg	US3,US4,SP4	OHPART.10138	36.00
79 Mounting Pkg	US10,SP10	OHPART.10139	36.00
79 Mounting Pkg	US10B,SP313	OHPART.10140	36.00
79 Mounting Pkg	US26,US26D,SP28	OHPART.10141	36.00
79 Mounting Pkg	SPBLK	OHPART.10142	36.00
79 Security Mounting Pkg	-	OHPART.10143	27.00
70/79/81/90 Angle Screw Pkg	US3,US4,SP4	OHPART.10049	9.00
70/79/81/90 Angle Screw Pkg	US10,SP10	OHPART.10050	9.00
70/79/81/90 Angle Screw Pkg	US10B,SP313	OHPART.10051	9.00
70/79/81/90 Angle Screw Pkg	US26,US26D,SP28	OHPART.10052	9.00
70/79/81/90 Angle Screw Pkg	SPBLK	OHPART.10053	9.00
79 Sex Bolt Pkg, Up to 2" Door (Set of 4)	US3,US4	OHPART.10144	60.00
79 Sex Bolt Pkg, Up to 2" Door (Set of 4)	US10,SP10	OHPART.10145	60.00
79 Sex Bolt Pkg, Up to 2" Door (Set of 4)	US10B,SP313	OHPART.10146	60.00
79 Sex Bolt Pkg, Up to 2" Door (Set of 4)	US26,US26D	OHPART.10147	60.00
79 Sex Bolt Pkg, Up to 2" Door (Set of 4)	SP4	OHPART.10148	60.00
79 Sex Bolt Pkg, Up to 2" Door (Set of 4)	SP28	OHPART.10149	60.00
79 Sex Bolt Pkg, Up to 2" Door (Set of 4)	SPBLK	OHPART.10150	60.00
79 Sex Bolt Pkg, 2" to 3" Door (Set of 4)	US3,US4	OHPART.10151	71.00
79 Sex Bolt Pkg, 2" to 3" Door (Set of 4)	US10,SP10	OHPART.10152	71.00
79 Sex Bolt Pkg, 2" to 3" Door (Set of 4)	US10B,SP313	OHPART.10153	71.00
79 Sex Bolt Pkg, 2" to 3" Door (Set of 4)	US26,US26D	OHPART.10154	71.00
79 Sex Bolt Pkg, 2" to 3" Door (Set of 4)	SP4	OHPART.10155	71.00
79 Sex Bolt Pkg, 2" to 3" Door (Set of 4)	SP28	OHPART.10156	71.00
79 Sex Bolt Pkg, 2" to 3" Door (Set of 4)	SPBLK	OHPART.10157	71.00

80 and 81 Series

80/81 Handle, Spring & Plunger Pkg	US3	OHPART.10201	\$67.00
80/81 Handle, Spring & Plunger Pkg	US4	OHPART.10202	61.00
80/81 Handle, Spring & Plunger Pkg	US10	OHPART.10203	61.00
80/81 Handle, Spring & Plunger Pkg	US10B	OHPART.10204	61.00
80/81 Handle, Spring & Plunger Pkg	US32	OHPART.10205	67.00
80/81 Handle, Spring & Plunger Pkg	US32D,652	OHPART.10206	57.00
80/81 Handle, Spring & Plunger Pkg	SP4	OHPART.10207	47.00
80/81 Handle, Spring & Plunger Pkg	SP10	OHPART.10208	47.00
80/81 Handle, Spring & Plunger Pkg	SP313	OHPART.10209	47.00
80/81 Handle, Spring & Plunger Pkg	SP28	OHPART.10210	47.00
80/81 Handle, Spring & Plunger Pkg	SPBLK	OHPART.10211	47.00
80/81 Handle	US3	OHPART.10212	61.00
80/81 Handle	US4	OHPART.10213	57.00
80/81 Handle	US10	OHPART.10214	57.00
80/81 Handle	US10B	OHPART.10215	57.00
80/81 Handle	US26	OHPART.10216	61.00
80/81 Handle	US26D,652	OHPART.10217	49.00
80/81 Handle	SP4	OHPART.10218	38.00
80/81 Handle	SP10	OHPART.10219	38.00
80/81 Handle	SP313	OHPART.10220	38.00
80/81 Handle	SP28	OHPART.10221	38.00
80/81 Handle	SPBLK	OHPART.10222	38.00



80 and 81 Series (continued)

Description	Finish	Part No.	List Price Each
80/81 Plunger	-	OHPART.10223	\$9.00
80/81 Plunger Spring	-	OHPART.10224	7.00
81 Channel	US3	OHPART.10244	68.00
81 Channel	US4	OHPART.10245	61.00
81 Channel	US10	OHPART.10246	61.00
81 Channel	US10B	OHPART.10247	61.00
81 Channel	US32	OHPART.10248	68.00
81 Channel	US32D	OHPART.10249	47.00
81 Channel	652	OHPART.10250	30.00
81/90 End Cap	-	OHPART.10256	20.00
81 Shock Spring	-	OHPART.10257	9.00
80 Mounting Pkg, 1 3/4" Door	US3,US4,SP4	OHPART.10226	32.00
80 Mounting Pkg, 1 3/4" Door	US10,SP10	OHPART.10227	32.00
80 Mounting Pkg, 13/4" Door	US10B,SP313	OHPART.10228	32.00
80 Mounting Pkg, 13/4" Door	US32,US32D,652,SP28	OHPART.10229	32.00
80 Mounting Pkg, 1 3/4" Door	SPBLK	OHPART.10230	32.00
80HD Mounting Pkg, 13/4" Door	US3,US4,SP4	OHPART.10231	48.00
80HD Mounting Pkg, 13/4" Door	US10,SP10	OHPART.10232	48.00
80HD Mounting Pkg, 13/4" Door	US10B,SP313	OHPART.10233	48.00
80HD Mounting Pkg, 13/4" Door	US32,US32D,652,SP28	OHPART.10234	48.00
80HD Mounting Pkg, 13/4" Door	SPBLK	OHPART.10235	48.00
81 Mounting Pkg, Up to 2 1/4" Door	US3,US4,SP4	OHPART.10236	32.00
81 Mounting Pkg, Up to 2 1/4" Door	US10,SP10	OHPART.10237	32.00
81 Mounting Pkg, Up to 2 1/4" Door	US10B,SP313	OHPART.10238	32.00
81 Mounting Pkg, Up to 2 1/4" Door	US32,US32D ,652	OHPART.10239	32.00
81 Mounting Pkg, Up to 2 1/4" Door	SPBLK	OHPART.10240	32.00
80 Security Mounting Pkg, 13/4" Door	-	OHPART.10241	23.00
80HD Security Mounting Pkg, 1 3/4" Door		OHPART.10242	29.00
81 Security Mounting Pkg, Up to 2 1/4" Door	-	OHPART.10243	23.00
70/79/81/90 Angle Screw Pkg	US3,US4,SP4	OHPART.10049	9.00
70/79/81/90 Angle Screw Pkg	US10,SP10	OHPART.10050	9.00
70/79/81/90 Angle Screw Pkg	US10B,SP313	OHPART.10051	9.00
70/79/81/90 Angle Screw Pkg	US32,US32D,SP28	OHPART.10052	9.00
70/79/81/90 Angle Screw Pkg	SPBLK	OHPART.10053	9.00

90 Series

How to Order Arm Assembly

		ARM90	4	Н –	US3
Size -	2, 3, 4, 5, 6			T	\top
Function -	H (Hold Open), S (Stop Only),				
	F (Friction Hold Open), SE (Stop Only)				
Finish -	US3, US4, US10, US10B, US32, US32D, 652				
	SP4, SP10, SP313, SP28, SPBLK				

Description	Finish	List Price Each
90 Arm Assembly	US3	\$220.00
90 Arm Assembly	US4	202.00
90 Arm Assembly	US10	202.00
90 Arm Assembly	US10B	214.00
90 Arm Assembly	US32	220.00
90 Arm Assembly	US32D	191.00
90 Arm Assembly	652	142.00
90 Arm Assembly	SP4	122.00
90 Arm Assembly	SP10	122.00
90 Arm Assembly	SP313	122.00
90 Arm Assembly	SP28	122.00
90 Arm Assembly	SPBLK	122.00

90 Series

How to Order Channel Assembly

		CHANNEL 90	4	Н –	US3
Size -	2, 3, 4, 5, 6			T	T
Function -	H (Hold Open), S (Stop Only),				
	F (Friction Hold Open), SE (Stop Only)				
Finish -	US3, US4, US10, US10B, US32, US32D, 652				
	SP4, SP10, SP313, SP28, SPBLK				

Description	Finish	List Price Each
90 Channel Assembly - H, S or F	US3	\$263.00
90 Channel Assembly - H,S or F	US4	236.00
90 Channel Assembly - H, S or F	US10	236.00
90 Channel Assembly - H,S or F	US10B	251.00
90 Channel Assembly - H, S or F	US32	263.00
90 Channel Assembly - H,S or F	US32D	229.00
90 Channel Assembly - H, S or F	652	171.00
90 Channel Assembly - H,S or F	SP4	142.00
90 Channel Assembly - H, S or F	SP10	142.00
90 Channel Assembly - H,S or F	SP313	142.00
90 Channel Assembly - H, S or F	SP28	142.00
90 Channel Assembly - H,S or F	SPBLK	142.00

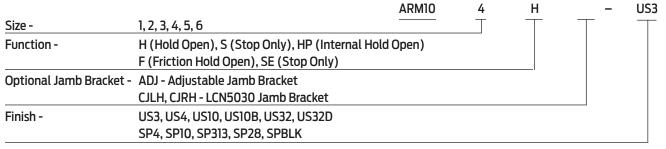
90 Series (continued)

Description	Finish	Part No.	List Price Each
90 Channel Assembly - SE	US3		\$314.00
90 Channel Assembly - SE	US4		287.00
90 Channel Assembly - SE	US10		287.00
90 Channel Assembly - SE	US10B		302.00
90 Channel Assembly - SE	US32		314.00
90 Channel Assembly - SE	US32D		280.00
90 Channel Assembly - SE	652		222.00
90 Channel Assembly - SE	SP4		193.00
90 Channel Assembly - SE	SP10		193.00
90 Channel Assembly - SE	SP313		193.00
90 Channel Assembly - SE	SP28		193.00
90 Channel Assembly - SE	SPBLK		193.00
70/79/81/90 Angle Screw Pkg	US3,US4,SP4	OHPART.10049	9.00
70/79/81/90 Angle Screw Pkg	US10,SP10	OHPART.10050	9.00
70/79/81/90 Angle Screw Pkg	US10B,SP313	OHPART.10051	9.00
70/79/81/90 Angle Screw Pkg	US32,US32D,SP28	OHPART.10052	9.00
70/79/81/90 Angle Screw Pkg	SPBLK	OHPART.10053	9.00
90 Hold Open Conversion Kit	-	OHPART.10325	29.00
90 Friction Hold Open Conversion Kit	-	OHPART.10326	20.00
● 90 End Cap	SPBLK	OHPART.11103	20.00
● 90 End Cap & Spring Assy.	SPBLK	OHPART.11104	26.00
● 90 Mounting Pkg, Up to 2 1/4" Dr.	US3,US4,SP4	OHPART.11105	48.00
● 90 Mounting Pkg, Up to 2 1/4" Dr.	US10,SP10	OHPART.11106	48.00
● 90 Mounting Pkg, Up to 2 1/4" Dr.	US10B,SP313	OHPART.11107	48.00
● 90 Mounting Pkg, Up to 2 1/4" Dr.	US32,US32D,652,SP28	OHPART.11108	48.00
● 90 Mounting Pkg, Up to 2 1/4" Dr.	SPBLK	OHPART.11109	48.00
● 90 SE Conversion Kit	SPBLK	OHPART.11110	29.00
● 90 Security Mount Pkg 2 1/4"	-	OHPART.10243	23.00

[•] For Overheads shipped after October 1, 2006.

100 Series

How to Order Arm Assembly



Description	Finish	List Price Each
100 Arm Assembly - Not ADJ, CJLH or CJRH	US3	\$206.00
100 Arm Assembly - Not ADJ,CJLH or CJRH	US4	194.00
100 Arm Assembly - Not ADJ,CJLH or CJRH	US10	191.00
100 Arm Assembly - Not ADJ,CJLH or CJRH	US10B	194.00
100 Arm Assembly - Not ADJ,CJLH or CJRH	US32	206.00
100 Arm Assembly - Not ADJ,CJLH or CJRH	US32D	181.00
100 Arm Assembly - Not ADJ,CJLH or CJRH	SP4	181.00
100 Arm Assembly - Not ADJ,CJLH or CJRH	SP10	181.00
100 Arm Assembly - Not ADJ,CJLH or CJRH	SP313	181.00
100 Arm Assembly - Not ADJ,CJLH or CJRH	SP28	181.00
100 Arm Assembly - Not ADJ,CJLH or CJRH	SPBLK	181.00
100 Arm Assembly with ADJ	US3	262.00
100 Arm Assembly with ADJ	US4	250.00
100 Arm Assembly with ADJ	US10	247.00
100 Arm Assembly with ADJ	US10B	250.00
100 Arm Assembly with ADJ	US32	262.00
100 Arm Assembly with ADJ	US32D	237.00
100 Arm Assembly with ADJ	SP4	237.00
100 Arm Assembly with ADJ	SP10	237.00
100 Arm Assembly with ADJ	SP313	237.00
100 Arm Assembly with ADJ	SP28	237.00
100 Arm Assembly with ADJ	SPBLK	237.00
100 Arm Assembly with CJLH or CJRH	US3	261.00
100 Arm Assembly with CJLH or CJRH	US4	249.00
100 Arm Assembly with CJLH or CJRH	US10	246.00
100 Arm Assembly with CJLH or CJRH	US10B	249.00
100 Arm Assembly with CJLH or CJRH	US32	261.00
100 Arm Assembly with CJLH or CJRH	US32D	236.00
100 Arm Assembly with CJLH or CJRH	SP4	236.00
100 Arm Assembly with CJLH or CJRH	SP10	236.00
100 Arm Assembly with CJLH or CJRH	SP313	236.00
100 Arm Assembly with CJLH or CJRH	SP28	236.00
100 Arm Assembly with CJLH or CJRH	SPBLK	236.00

100 Series (continued) How to Order Channel Assembly

Size - 1, 2, 3, 4, 5, 6

Function - H (Hold Open), S (Stop Only), HP (Internal Hold Open)
F (Friction Hold Open), SE (Stop Only)

Optional Jamb Bracket - ADJ - Adjustable Jamb Bracket

Description	Finish	Part No.	List Price Each
100 Channel Assembly, Not ADJ or SE	-		\$229.00
100 Channel Assembly with ADJ	-		254.00
100 Channel Assembly with SE	-		257.00
100H Knob Pkg	US3,US4,SP4	OHPART.10401	25.00
100H Knob Pkg	US10,SP10	OHPART.10402	25.00
100H Knob Pkg	US10B,SP313	OHPART.10403	25.00
100H Knob Pkg	US32,US32D,SP28	OHPART.10404	25.00
100H Knob Pkg	SPBLK	OHPART.10405	25.00
100 Mounting Pkg	US3,US4,SP4	OHPART.10406	22.00
100 Mounting Pkg	US10,SP10	OHPART.10407	22.00
100 Mounting Pkg	US10B,SP313	OHPART.10408	22.00
100 Mounting Pkg	US32,US32D,SP28	OHPART.10409	22.00
100 Mounting Pkg	SPBLK	OHPART.10410	22.00
100ADJ Mounting Pkg	US3,US4,SP4	OHPART.10411	22.00
100ADJ Mounting Pkg	US10,SP10	OHPART.10412	22.00
100ADJ Mounting Pkg	US10B,SP313	OHPART.10413	22.00
100ADJ Mounting Pkg	US32,US32D,SP28	OHPART.10414	22.00
100ADJ Mounting Pkg	SPBLK	OHPART.10415	22.00
100 Security Mounting Pkg	-	OHPART.10416	9.00
100ADJ Security Mounting Pkg	-	OHPART.10417	9.00
100ADJ Set Screw (Pkg of 10)	-	OHPART.10418	7.00
100F Conversion Kit	-	OHPART.10419	20.00
100H Conversion Kit	US3,US4,SP4	OHPART.10420	59.00
100H Conversion Kit	US10,SP10	OHPART.10421	59.00
100H Conversion Kit	US10B,SP313	OHPART.10422	59.00
100H Conversion Kit	US32,US32D,SP28	OHPART.10423	59.00
100H Conversion Kit	SPBLK	OHPART.10424	59.00
100ADJ Jamb Channel	US3	OHPART.10425	78.00
100ADJ Jamb Channel	US4	OHPART.10426	78.00
100ADJ Jamb Channel	US10	OHPART.10427	78.00
100ADJ Jamb Channel	US10B	OHPART.10428	78.00
100ADJ Jamb Channel	US32	OHPART.10429	78.00
100ADJ Jamb Channel	US32D	OHPART.10430	78.00
100ADJ Jamb Channel	SP4	OHPART.10431	68.00
100ADJ Jamb Channel	SP10	OHPART.10432	68.00
100ADJ Jamb Channel	SP313	OHPART.10433	68.00
100ADJ Jamb Channel	SP28	OHPART.10434	68.00
100ADJ Jamb Channel	SPBLK	OHPART.10435	68.00
100 Grommet (Pkg of 10)	-	OHPART.10436	16.00
100 SE KIT	-	OHPART.10437	80.00



410/450 Series

How to Order Arm Assembly

		ARM41/45	4	н	US3
Size -	1, 2, 3, 4, 5			T	T
Function -	H (Hold Open), S (Stop Only)				
	F (Friction Hold Open), SE (Stop Only)				
Finish -	US3, US4, US10, US10B, US32, US32D, 652				
	SP4, SP10, SP313, SP28, SPBLK				

Description	Finish	List Price Each
410/450 Arm Assembly	US3	\$103.00
410/450 Arm Assembly	US4	87.00
410/450 Arm Assembly	US10	90.00
410/450 Arm Assembly	US10B	95.00
410/450 Arm Assembly	US32	103.00
410/450 Arm Assembly	US32D	85.00
410/450 Arm Assembly	652	59.00
410/450 Arm Assembly	SP4	59.00
410/450 Arm Assembly	SP10	59.00
410/450 Arm Assembly	SP313	59.00
410/450 Arm Assembly	SP28	59.00
410/450 Arm Assembly	SPBLK	59.00

How to Order Channel Assembly

		CHANNEL	41	4	Н	US10
Model -	41 (410 Series), 45 (450 Series)			T	T	T
Size -	1, 2, 3, 4, 5					
Function -	H (Hold Open), S (Stop Only)					
	F (Friction Hold Open), SE (Stop Only)					
Finish -	US3, US4, US10, US10B, US32, US32D, 652					
	SP4, SP10, SP313, SP28, SPBLK					

Description	Finish	List Price Each
450 Channel Assembly, Not SE	US3	\$145.00
450 Channel Assembly, Not SE	US4	128.00
450 Channel Assembly, Not SE	US10	128.00
450 Channel Assembly, Not SE	US10B	135.00
450 Channel Assembly, Not SE	US32	145.00
450 Channel Assembly, Not SE	US32D	122.00
450 Channel Assembly, Not SE	652	88.00
450 Channel Assembly, Not SE	SP4	88.00
450 Channel Assembly, Not SE	SP10	88.00
450 Channel Assembly, Not SE	SP313	88.00
450 Channel Assembly, Not SE	SP28	88.00
450 Channel Assembly, Not SE	SPBLK	88.00

410/450 Series (continued)

Description	Finish	Part No.	List Price Each
450SE Channel Assembly	US3		\$168.00
450SE Channel Assembly	US4		152.00
450SE Channel Assembly	US10		152.00
450SE Channel Assembly	US10B		159.00
450SE Channel Assembly	US32		168.00
450SE Channel Assembly	US32D		146.00
450SE Channel Assembly	652		112.00
450SE Channel Assembly	SP4		112.00
450SE Channel Assembly	SP10		112.00
450SE Channel Assembly	SP313		112.00
450SE Channel Assembly	SP28		112.00
450SE Channel Assembly	SPBLK		112.00
410 Channel Assembly, Not SE	-		61.00
410SE Channel Assembly	-		85.00
,			
450 Old Style End Cap *	US3,US4,SP4	OHPART.10501	11.00
450 Old Style End Cap *	US10,SP10	OHPART.10502	11.00
450 Old Style End Cap *	US10B,SP313	OHPART.10503	11.00
450 Old Style End Cap *	US32	OHPART.10504	26.00
450 Old Style End Cap *	US32D,652,SP28	OHPART.10505	11.00
450 Old Style End Cap *	SPBLK	OHPART.10506	11.00
450 Old Style End Cap & Spring Assy *	US3,US4,SP4	OHPART.10507	20.00
450 Old Style End Cap & Spring Assy *	US10,SP10	OHPART.10508	20.00
450 Old Style End Cap & Spring Assy *	US10B,SP313	OHPART.10509	20.00
450 Old Style End Cap & Spring Assy *	US32	OHPART.10510	30.00
450 Old Style End Cap & Spring Assy *	US32D,652,SP28	OHPART.10511	20.00
450 Old Style End Cap & Spring Assy *	SPBLK	OHPART.10512	20.00
450 Old Style End Cap Key (Pkg of 20) *	-	OHPART.10513	9.00
410 Old Style End Cap *	-	OHPART.10514	9.00
410 Old Style End Cap & Spring Assy *	-	OHPART.10515	11.00
410/450 New Style End Cap *	-	OHPART.10516	9.00
410/450 New Style End Cap Assy *	-	OHPART.10517	11.00
450 Mounting Pkg, 13/4" Door	US3,US4,SP4	OHPART.10518	9.00
450 Mounting Pkg, 13/4" Door	US10,SP10	OHPART.10519	9.00
450 Mounting Pkg, 13/4" Door	US10B,SP313	OHPART.10520	9.00
450 Mounting Pkg, 13/4" Door	US32,US32D,652,SP28	OHPART.10521	9.00
450 Mounting Pkg, 1 3/4" Door	SPBLK	OHPART.10522	9.00
450 Security Mounting Pkg, 1 3/4" Door	-	OHPART.10523	23.00
450 Mounting Pkg, Up to 21/4" Door	US3,US4,SP4	OHPART.10524	18.00
450 Mounting Pkg, Up to 2 1/4" Door	US10,SP10	OHPART.10525	18.00
450 Mounting Pkg, Up to 21/4" Door	US10B,SP313	OHPART.10526	18.00
450 Mounting Pkg, Up to 2 1/4" Door	US32,US32D,652,SP28	OHPART.10527	18.00
450 Mounting Pkg, Up to 2 1/4" Door	SPBLK	OHPART.10528	18.00
450 Mounting Pkg, Up to 13/8" Door	US3,US4,SP4	OHPART.10529	35.00
450 Mounting Pkg, Up to 13/8" Door	US10,SP10	OHPART.10530	35.00
450 Mounting Pkg, Up to 13/8" Door	US10B,SP313	OHPART.10531	35.00
450 Mounting Pkg, Up to 13/8" Door	US32,US32D,652,SP28	OHPART.10532	35.00
450 Mounting Pkg, Up to 13/8" Door	SPBLK	OHPART.10533	35.00
0 0/-1 1-1			

^{*} Note: Old style units were built before December 2002, End Cap has Mounting Hole in the End Cap.

New style units were built starting December 2002, the End Cap goes into the channel and the mounting hole goes through both the channel & End Cap.



410/450 Series (continued)

Description	Finish	Part No.	List Price Each
410 Old Style Mounting Pkg *	US3,US4,SP4	OHPART.10534	\$14.00
410 Old Style Mounting Pkg *	US10,SP10	OHPART.10535	14.00
410 Old Style Mounting Pkg *	US10B,SP313	OHPART.10536	14.00
410 Old Style Mounting Pkg *	US32,US32D,652,SP28	OHPART.10537	14.00
410 Old Style Mounting Pkg *	SPBLK	OHPART.10538	14.00
410 New Style Mounting Pkg *	US3,US4,SP4	OHPART.10539	20.00
410 New Style Mounting Pkg *	US10,SP10	OHPART.10540	20.00
410 New Style Mounting Pkg *	US10B,SP313	OHPART.10541	20.00
410 New Style Mounting Pkg *	US32,US32D,652,SP28	OHPART.10542	20.00
410 New Style Mounting Pkg *	SPBLK	OHPART.10543	20.00
410 New Security Mounting Pkg	-	OHPART.10554	17.00
450 Angle Screw Pkg	US3,US4,SP4	OHPART.10556	9.00
450 Angle Screw Pkg	US10,SP10	OHPART.10557	9.00
450 Angle Screw Pkg	US10B,SP313	OHPART.10558	9.00
450 Angle Screw Pkg	US32,US32D,SP28	OHPART.10559	9.00
450 Angle Screw Pkg	SPBLK	OHPART.10560	9.00
410 Old Security Mounting Pkg, 13/4" Door	-	OHPART.10555	17.00
410/450 Hold Open Conversion Kit	-	OHPART.10544	33.00
410/450 Friction Hold Open Conversion Kit	-	OHPART.10545	25.00
450 SE Old Style Conversion Kit *	US3,US4,SP4	OHPART.10546	33.00
450 SE Old Style Conversion Kit *	US10,SP10	OHPART.10547	33.00
450 SE Old Style Conversion Kit *	US10B,SP313	OHPART.10548	33.00
450 SE Old Style Conversion Kit *	US32	OHPART.10549	33.00
450 SE Old Style Conversion Kit *	US32D,652,SP28	OHPART.10550	33.00
450 SE Old Style Conversion Kit *	SPBLK	OHPART.10551	33.00
410 SE Old Style Conversion Kit *	-	OHPART.10552	30.00
410/450 SE New Style Conversion Kit *	-	OHPART.10553	30.00

^{*} Note: Old style units were built before December 2002, End Cap has Mounting Hole in the End Cap.

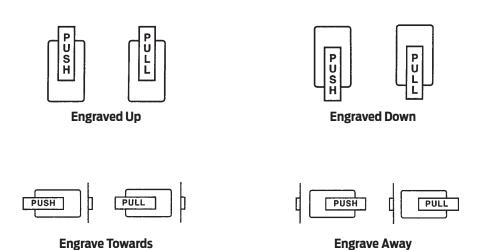
New style units were built starting December 2002, the End Cap goes into the channel and the mounting hole goes through both the channel & End Cap.

280 Series

Description	Finish	Part No.	List Price Each
280 Arm Assembly	US28	OHPART.10601	\$135.00
280 Arm Assembly	313AN	OHPART.10602	135.00
280 Mounting Package	US28	OHPART.10603	30.00
280 Mounting Package	313AN	OHPART.10604	30.00
280 Security Mounting Package	-	OHPART.10605	22.00

How to Order Handle Assembly

		HANDLE	– HL6		– PUSH	– US3
Model -	HL6			T		
	HL6M - HL6 Mortise Lock Version					
	PL7 - Push Side Thumbturn					
	PL8 - Pull Side Thumbturn					
Material -	B - Brass Material for US26D					
Options -	Engraving - Up, Down, Towards, Away					
	EO (Exit Only), EN (Entrance Only)					
Style -	PUSH					
	PULL					
Finish -	US3, US4, US10, US10B, US26, US26D, US32, US32D					



HL6/PL7/PL8 Series

Description	Finish	List Price Each
HL6 Push or Pull Handle Assy with No Options	US3	\$137.00
HL6 Push or Pull Handle Assy with No Options	US4	127.00
HL6 Push or Pull Handle Assy with No Options	US10	127.00
HL6 Push or Pull Handle Assy with No Options	US10B	137.00
HL6 Push or Pull Handle Assy with No Options	US26	135.00
HL6 Push or Pull Handle Assy with No Options	US26D	111.00
HL6 Push or Pull Handle Assy with No Options	US26D (Brass)	123.00
HL6 Push or Pull Handle Assy with No Options	US32	131.00
HL6 Push or Pull Handle Assy with No Options	US32D	127.00
HL6EO Push or EN Pull Handle Assy	US3	137.00
HL6EO Push or EN Pull Handle Assy	US4	127.00
HL6EO Push or EN Pull Handle Assy	US10	127.00
HL6EO Push or EN Pull Handle Assy	US10B	137.00
HL6EO Push or EN Pull Handle Assy	US26	135.00
HL6EO Push or EN Pull Handle Assy	US26D	111.00
HL6EO Push or EN Pull Handle Assy	US26D(Brass)	123.00
HL6EO Push or EN Pull Handle Assy	US32	131.00
HL6EO Push or EN Pull Handle Assy	US32D	124.00

Finish	Part No.	List Price Each
US3		\$151.00
US4		141.00
US10		141.00
US10B		151.00
US26		149.00
US26D		125.00
US26D(Brass)		137.00
		145.00
		141.00
		137.00
		127.00
		127.00
		137.00
		135.00
		111.00
		123.00
· · · · · · · · · · · · · · · · · · ·		
		131.00
		127.00
		151.00
		141.00
		141.00
		151.00
		149.00
		125.00
		137.00
		145.00
		141.00
US3		173.00
		164.00
US10		164.00
US10B		173.00
US26		168.00
US26D		144.00
US26D(Brass)		155.00
US32		173.00
US32D		164.00
US3		187.00
US4		178.00
US10		178.00
		187.00
		183.00
		158.00
		170.00
		187.00
		178.00
	ΗΙ ΡΔΡΤΊΠΠΠΊ	79.00
		71.00
		71.00
		79.00
		79.00
บรรุษก	HLPAR I.IUUUb	62.00
	US3 US4 US10 US10B US26 US26D US26D(Brass) US32 US32D US3 US4 US10 US10B US26 US26D US26D(Brass) US32 US32D US32 US32D US32D US32 US32D US32 US32D US32 US32D US33 US4 US10 US10B US26 US26D US26D(Brass) US32 US32D US30 US32 US32D US33 US4 US4 US10 US10B US26D(Brass) US32 US32D US32 US32D US33 US4 US10 US10B US26 US26D US26D US26D US26D US26D	US3 US4 US10 US10B US26 US26D US26D(Brass) US32 US32D US31 US3 US4 US10 US10B US26 US26D US26D(Brass) US26D US26D(Brass) US32 US32D US32 US32D US31 US4 US10 US10B US26 US26D US26D(Brass) US26 US26D US26D(Brass) US32 US31 US4 US10 US10B US26 US26D US26D(Brass) US32 US32D US32 US32D US32 US32D US32 US32D US33 US4 US4 US10 US10B US26 US26D US26D(Brass) US32 US32D US31 US4 US10 US10B US26 US26D US26D US26D(Brass) US32 US32D US32D US32D US32D US32 US32D US32 US32D US32D US32D US32D US32D US32D US33 US4 US4 US10 US10B US26 US26D US26D(Brass) US32 US32D US33 US4 US10 US10B US26 US26D US26D(Brass) US32 US32D US32D US33 US4 US10 US10B US26 US26D US26D(Brass) US32 US32D US32D US33 HLPART.10001



Push / Pull Latches

HL6/PL7/PL8 Series (continued)

Description	Finish	Part No.	List Price Each
HL6/HL6M Cover Pkg	US26D(Brass)	HLPART.10007	\$71.00
HL6/HL6M Cover Pkg	US32	HLPART.10008	75.00
HL6/HL6M Cover Pkg	US32D	HLPART.10009	71.00
PL7/PL8 Coin Release Cover Pkg	US3	HLPART.10010	111.00
PL7/PL8 Coin Release Cover Pkg	US4	HLPART.10011	101.00
PL7/PL8 Coin Release Cover Pkg	US10	HLPART.10012	101.00
PL7/PL8 Coin Release Cover Pkg	US10B	HLPART.10013	111.00
PL7/PL8 Coin Release Cover Pkg	US26	HLPART.10014	111.00
PL7/PL8 Coin Release Cover Pkg	US26D	HLPART.10015	94.00
PL7/PL8 Coin Release Cover Pkg	US26D(Brass)	HLPART.10016	102.00
PL7/PL8 Coin Release Cover Pkg	US32	HLPART.10017	106.00
PL7/PL8 Coin Release Cover Pkg	US32D	HLPART.10018	106.00
PL7/PL8 Thumbturn Cover Pkg	US3	HLPART.10019	179.00
PL7/PL8 Thumbturn Cover Pkg	US4	HLPART.10020	174.00
PL7/PL8 Thumbturn Cover Pkg	US10	HLPART.10021	174.00
PL7/PL8 Thumbturn Cover Pkg	US10B	HLPART.10022	179.00
PL7/PL8 Thumbturn Cover Pkg	US26	HLPART.10023	179.00
PL7/PL8 Thumbturn Cover Pkg	US26D	HLPART.10024	164.00
PL7/PL8 Thumbturn Cover Pkg	US26D(Brass)	HLPART.10025	173.00
PLT/PL8 Thumbturn Cover Pkg	US32	HLPART.10026	177.00
PL7/PL8 Thumbturn Cover Pkg	US32D	HLPART.10027	174.00
PL7/PL8 Coin Release Pkg	US3	HLPART.10028	28.00
PL7/PL8 Coin Release Pkg	US4	HLPART.10029	28.00
PLT/PL8 Coin Release Pkg	US10	HLPART.10030	28.00
PLT/PL8 Coin Release Pkg	US10B	HLPART.10031	28.00
PLT/PL8 Coin Release Pkg	US26,US32	HLPART.10032	28.00
PLT/PL8 Coin Release Pkg	US26D,US32D	HLPART.10033	28.00
PL7/PL8 Thumbturn Pkg	US3	HLPART.10034	96.00
PL7/PL8 Thumbturn Pkg	US4	HLPART.10035	96.00
PL7/PL8 Thumbturn Pkg	US10	HLPART.10036	96.00
PL7/PL8 Thumbturn Pkg	US10B	HLPART.10037	96.00
PL7/PL8 Thumbturn Pkg	US26,US32	HLPART.10038	96.00
PL7/PL8 Thumbturn Pkg	US26D,US32D	HLPART.10039	96.00
HL6/PL7/PL8 Standard Strike Pkg	US3	HLPART.10040	27.00
HL6/PL7/PL8 Standard Strike Pkg	US4	HLPART.10040	27.00
HL6/PL7/PL8 Standard Strike Pkg	US10	HLPART.10041	27.00
HL6/PL7/PL8 Standard Strike Pkg	US10B	HLPART.10042	27.00
HL6/PL7/PL8 Standard Strike Pkg	US26,US26D,US32,US32D	HLPART.10045	27.00
HL6/PL7/PL8 ASA Strike Pkg	US3	HLPART.10045	27.00
HL6/PL7/PL8 ASA Strike Pkg	US4	HLPART.10045	27.00
HL6/PL7/PL8 ASA Strike Pkg	US10		27.00
HL6/PL7/PL8 ASA Strike Pkg	US10B	HLPART.10047 HLPART.10048	27.00
HL6/PL7/PL8 ASA Strike Pkg	US26,US26D,US32,US32D		
		HLPART.10049	27.00
HL6M ASA Strike Pkg	US3	HLPART.10050	20.00
HL6M ASA Strike Pkg	US4	HLPART.10051	20.00
HL6M ASA Strike Pkg	US10	HLPART.10052	20.00
HL6M ASA Strike Pkg	USIOB	HLPART.10053	20.00
HL6M ASA Strike Pkg	US26,US26D,US32,US32D	HLPART.10054	20.00
HL6M-BT Strike Pkg	US3, US4, US10, US10B, US26, US26D	860092-XX	58.00
HL6/PL7/PL8 RL Strike Pkg	US3	HLPART.10055	20.00
HL6/PL7/PL8 RL Strike Pkg	US4	HLPART.10056	20.00
HL6/PL7/PL8 RL Strike Pkg	US10	HLPART.10057	20.00
HL6/PL7/PL8 RL Strike Pkg	USIOB	HLPART.10058	20.00
HL6/PL7/PL8 RL Strike Pkg	US26,US26D,US32,US32D	HLPART.10059	20.00

Description	Finish	Part No.	List Price Each
HL6/PL7/PL8 2 3/4" Latchbolt Pkg	US3	HLPART.10060	\$48.00
HL6/PL7/PL8 2 3/4" Latchbolt Pkg	US4	HLPART.10061	48.00
HL6/PL7/PL8 2 3/4" Latchbolt Pkg	US10	HLPART.10062	48.00
HL6/PL7/PL8 2 3/4" Latchbolt Pkg	US10B	HLPART.10063	48.00
HL6/PL7/PL8 2 3/4" Latchbolt Pkg	US26,US32	HLPART.10064	48.00
HL6/PL7/PL8 2 3/4" Latchbolt Pkg	US26D,US32D	HLPART.10065	48.00
HL6/PL7/PL8 3 3/4" Latchbolt Pkg	US3	HLPART.10066	50.00
HL6/PL7/PL8 3 3/4" Latchbolt Pkg	US4	HLPART.10067	50.00
HL6/PL7/PL8 3 3/4" Latchbolt Pkg	US10	HLPART.10068	50.00
HL6/PL7/PL8 3 3/4" Latchbolt Pkg	US10B	HLPART.10069	50.00
HL6/PL7/PL8 3 3/4" Latchbolt Pkg	US26,US32	HLPART.10070	50.00
HL6/PL7/PL8 3 3/4" Latchbolt Pkg	US26D,US32D	HLPART.10071	50.00
HL6/PL7/PL8 5" Latchbolt Pkg	US3	HLPART.10072	51.00
HL6/PL7/PL8 5" Latchbolt Pkg	US4	HLPART.10073	51.00
HL6/PL7/PL8 5" Latchbolt Pkg	US10	HLPART.10074	51.00
HL6/PL7/PL8 5" Latchbolt Pkg	US10B	HLPART.10075	51.00
HL6/PL7/PL8 5" Latchbolt Pkg	US26,US32	HLPART.10076	51.00
HL6/PL7/PL8 5" Latchbolt Pkg	US26D,US32D	HLPART.10077	51.00
HL6/PL7/PL8 7" Latchbolt Pkg	US3	HLPART.10078	100.00
HL6/PL7/PL8 7" Latchbolt Pkg	US4	HLPART.10079	100.00
HL6/PL7/PL8 7" Latchbolt Pkg	US10	HLPART.10080	100.00
HL6/PL7/PL8 7" Latchbolt Pkg	US10B	HLPART.10081	100.00
HL6/PL7/PL8 7" Latchbolt Pkg	US26,US32	HLPART.10082	100.00
HL6/PL7/PL8 7" Latchbolt Pkg	US26D,US32D	HLPART.10083	100.00
HL6/PL7/PL8RL Faceplate Adapter Pkg	US3	HLPART.10084	28.00
HL6/PL7/PL8RL Faceplate Adapter Pkg	US4	HLPART.10085	28.00
HL6/PL7/PL8RL Faceplate Adapter Pkg	US10	HLPART.10086	28.00
HL6/PL7/PL8RL Faceplate Adapter Pkg	US10B	HLPART.10087	28.00
HL6/PL7/PL8RL Faceplate Adapter Pkg	US26,US32	HLPART.10088	28.00
HL6/PL7/PL8RL Faceplate Adapter Pkg	US26D,US32D	HLPART.10089	28.00
HL6/PL7/PL8RL Conversion Kit	US3	HLPART.10090	43.00
HL6/PL7/PL8RL Conversion Kit	US4	HLPART.10091	43.00
HL6/PL7/PL8RL Conversion Kit	US10	HLPART.10092	43.00
HL6/PL7/PL8RL Conversion Kit	US10B	HLPART.10093	43.00
HL6/PL7/PL8RL Conversion Kit	US26,US32	HLPART.10094	43.00
HL6/PL7/PL8RL Conversion Kit	US26D,US32D	HLPART.10095	43.00
HL6M Armor Front - 9010,9040	US3	HLPART.10096	27.00
HL6M Armor Front - 9010,9040	US4	HLPART.10097	27.00
HL6M Armor Front - 9010,9040	US10	HLPART.10098	27.00
HL6M Armor Front - 9010,9040	US10B	HLPART.10099	27.00
HL6M Armor Front - 9010,9040	US26,US32	HLPART.10100	27.00
HL6M Armor Front - 9010,9040	US26D,US32D	HLPART.10101	27.00
HL6M Armor Front - 9050/60/70/80/82	US3	HLPART.10102	27.00
HL6M Armor Front - 9050/60/70/80/82	US4	HLPART.10103	27.00
HL6M Armor Front - 9050/60/70/80/82	US10	HLPART.10104	27.00
HL6M Armor Front - 9050/60/70/80/82	US10B	HLPART.10105	27.00
HL6M Armor Front - 9050/60/70/80/82	US26,US32	HLPART.10106	27.00
HL6M Armor Front - 9050/60/70/80/82	US26D,US32D	HLPART.10107	27.00
1120M AITHOL FIGHT 9030/00/10/00/02	03200,03320	TILL ARTHOUT	21.00

Description	Finish	Part No.	List Price Each
HL6M Armor Front - 9456/57/65/66/73	US3	HLPART.10108	\$27.00
HL6M Armor Front - 9456/57/65/66/73	US4	HLPART.10109	27.00
HL6M Armor Front - 9456/57/65/66/73	US10	HLPART.10110	27.00
HL6M Armor Front - 9456/57/65/66/73	US10B	HLPART.10111	27.00
HL6M Armor Front - 9456/57/65/66/73	US26,US32	HLPART.10112	27.00
HL6M Armor Front - 9456/57/65/66/73	US26D,US32D	HLPART.10113	27.00
HL6M Armor Front - 9453/85/86	US3	HLPART.10114	27.00
HL6M Armor Front - 9453/85/86	US4	HLPART.10115	27.00
HL6M Armor Front - 9453/85/86	US10	HLPART.10116	27.00
HL6M Armor Front - 9453/85/86	US10B	HLPART.10117	27.00
HL6M Armor Front - 9453/85/86	US26,US32	HLPART.10118	27.00
HL6M Armor Front - 9453/85/86	US26D,US32D	HLPART.10119	27.00
HL6M Emergency Button - 9040	US3	HLPART.10120	11.00
HL6M Emergency Button - 9040	US4	HLPART.10121	11.00
HL6M Emergency Button - 9040	US10	HLPART.10122	11.00
HL6M Emergency Button - 9040	US10B	HLPART.10123	11.00
HL6M Emergency Button - 9040	US26,US32	HLPART.10124	11.00
HL6M Emergency Button - 9040	US26D,US32D	HLPART.10125	11.00
HL6M Thumbturn - 9040/50/9453/56/73/85/86	US3	HLPART.10126	50.00
HL6M Thumbturn - 9040/50/9453/56/73/85/86	US4	HLPART.10127	50.00
HL6M Thumbturn - 9040/50/9453/56/73/85/86	US10	HLPART.10128	50.00
HL6M Thumbturn - 9040/50/9453/56/73/85/86	US10B	HLPART.10129	50.00
HL6M Thumbturn - 9040/50/9453/56/73/85/86	US26,US32	HLPART.10130	50.00
HL6M Thumbturn - 9040/50/9453/56/73/85/86	US26D,US32D	HLPART.10131	50.00
HL6EO/EN Backplate Assembly	US4	HLPART.10133	136.00
HL6EO/EN Backplate Assembly	US10	HLPART.10134	136.00
HL6EO/EN Backplate Assembly	US10B	HLPART.10135	148.00
HL6EO/EN Backplate Assembly	US26,US32	HLPART.10136	145.00
HL6EO/EN Backplate Assembly	US26D,US32D	HLPART.10137	123.00
HL6M Lock Body - 9010	-	HLPART.10138	196.00
HL6M Lock Body - 9040	-	HLPART.10139	229.00
HL6M Lock Body - 9050/60/70	-	HLPART.10140	256.00
HL6M Lock Body - 9080	-	HLPART.10141	256.00
HL6M Lock Body - 9080EL	-	HLPART.10142	822.00
HL6M Lock Body - 9080EU	-	HLPART.10143	822.00
HL6M Lock Body - 9080EL/RX	-	HLPART.10144	1067.00
HL6M Lock Body - 9080EU/RX	-	HLPART.10145	1067.00
HL6M Lock Body - 9082	-	HLPART.10146	256.00
HL6M Lock Body - 9082EL	-	HLPART.10147	822.00
HL6M Lock Body - 9082EU	-	HLPART.10148	822.00
HL6M Lock Body - 9453	-	HLPART.10149	283.00
HL6M Lock Body - 9456		HLPART.10150	283.00
HL6M Lock Body - 9465/66/73		HLPART.10151	283.00
HL6M Lock Body - 9485/86	-	HLPART.10152	350.00
HL6/PL7/PL8 Lead Lining - 2 3/4"		HLPART.10153	92.00
HL6/PL7/PL8 Lead Lining - 3 3/4"	-	HLPART.10154	92.00
HL6/PL7/PL8 Lead Lining - 5'"	-	HLPART.10155	92.00
HL6/PL7/PL8 Lead Lining - 7"	_	HLPART.10156	92.00
HL6M Lead Lining	-	HLPART.10157	262.00
TILOW LEGU LITHING		HEFAR I.IUI37	202.00

Description	Finish	Part No.	List Price Each
HL6/HL6M/PL7/PL8 Spring & Rivet Pkg	-	HLPART.10158	\$12.00
HL6 Old Style Spring(1 Coil) & Rivet Pkg	-	HLPART.10159	12.00
HL6/HL6M/PL7/PL8 Rivet Pkg	-	HLPART.10160	11.00
HL6M Mounting Plate	-	HLPART.10161	11.00
HL6/PL7/PL8 Mounting Pkg	US3,US4	HLPART.10162	22.00
HL6/PL7/PL8 Mounting Pkg	US10	HLPART.10163	22.00
HL6/PL7/PL8 Mounting Pkg	US10B	HLPART.10164	22.00
HL6/PL7/PL8 Mounting Pkg	US26,US26D,US32,US32D	HLPART.10165	22.00
HL6EO/EN Mounting Pkg	US3,US4	HLPART.10166	22.00
HL6EO/EN Mounting Pkg	US10	HLPART.10167	22.00
HL6EO/EN Mounting Pkg	US10B	HLPART.10168	22.00
HL6EO/EN Mounting Pkg	US26,US26D,US32,US32D	HLPART.10169	22.00
HL6M Mounting Pkg	US3,US4	HLPART.10170	22.00
HL6M Mounting Pkg	US10	HLPART.10171	22.00
HL6M Mounting Pkg	US10B	HLPART.10172	22.00
HL6M Mounting Pkg	US26,US26D,US32,US32D	HLPART.10173	22.00
HL6/PL7/PL8 Security Mounting Pkg	-	HLPART.10174	27.00
HL6EO/EN Security Mounting Pkg	-	HLPART.10175	27.00
HL6M Security Mounting Pkg	-	HLPART.10176	27.00
HL6/HL6M,/PL7/PL8 Cover Screws(Pkg of 25)	US3,US4	HLPART.10177	27.00
HL6/HL6M,/PL7/PL8 Cover Screws(Pkg of 25)	US10	HLPART.10178	27.00
HL6/HL6M,/PL7/PL8 Cover Screws(Pkg of 25)	US10B	HLPART.10179	27.00
HL6/HL6M,/PL7/PL8 Cover Screws(Pkg of 25)	US26,US26D,US32,US32D	HLPART.10180	27.00
HL6M Mounting Nut (Pkg of 25)	-	HLPART.10182	9.00
HL6M Armor Front Screws(Pkg of 10)	US3,US4	HLPART.10183	11.00
HL6M Armor Front Screws (Pkg of 10)	US10	HLPART.10184	11.00
HL6M Armor Front Screws(Pkg of 10)	US10B	HLPART.10185	11.00
HL6M Armor Front Screws (Pkg of 10)	US26,US26D,US32,US32D	HLPART.10186	11.00

GLYNN-JOHNSON WARRANTY

Glynn-Johnson (the "Company") warrants only to Customer that the products will be free from defects in material and workmanship for a period of 12 months from the date of shipment of the products. The Customer shall be obligated to promptly report any failure to conform to this warranty in writing to the Company within the warranty period provided above. Company's sole obligation under this warranty is limited to repairing or replacing, at its option, the defective products.

NO OTHER WARRANTIES, EXPRESS OR IMPLIED, ARE MADE WITH RESPECT TO THE PRODUCTS INCLUDING, BUT NOT LIMITED TO, ANY IMPLIED WARRANTY OF MERCHANTABILITY OR FITNESS FOR A PARTICULAR PURPOSE.

The provisions of this limited warranty do not apply to products: (i) used for the purposes for which they are not designed or intended; (ii) which have been repaired or altered without Company's prior written consent; (iii) which have been subjected to misuse, abuse, negligence, or accident; (iv) which have been improperly stored, installed, maintained, or operated; (v) which have been used in violation of written instructions provided by Company to Customer; (vi) which have been subjected to improper temperature, humidity, or other environmental conditions; (vii) which have been affected by normal wear and tear; or (viii) which, based on Company's examination, do not disclose to Company's satisfaction nonconformance to the warranty.

The following costs and expenses are not covered by the provisions of this limited warranty: (i) labor costs for the removal and reinstallation of products; (ii) shipping and freight expenses required to return products to Company; (iii) normal maintenance; and (iv) economic losses. In addition, the provisions of this warranty are not applicable to anything other than defects in Company's material (products only) or workmanship.

CONSUMER PRODUCTS. With respect to "consumer products" as defined under the Magnuson-Moss Warranty Act ("MMWA"), the following statements are made. (a) Some states do not allow limitations on how long an implied warranty lasts, so the above limitation may not apply to you. IF ANY IMPLIED WARRANTY IS PROVIDED UNDER THE MMWA, IT IS LIMITED TO THE DURATION OF THE WARRANTY PROVIDED ABOVE. (b) Some states do not allow the exclusion or limitation of incidental or consequential damages, so the above limitation or exclusion may not apply to you. (c) This warranty gives you specific legal rights and you may also have other rights which vary from state to state.



About Allegion

Allegion (NYSE: ALLE) creates peace of mind by pioneering safety and security. As a \$2 billion provider of security solutions for homes and businesses, Allegion employs more than 7,800 people and sells products in more than 120 countries across the world. Allegion comprises 23 global brands, including strategic brands CISA® Interflex®, LCN®, Schlage® and Von Duprin®.

For more, visit www.allegion.com

aptiQ ■ LCN ■ SCHLAGE ■ STEELCRAFT ■ VON DUPRIN

