

Administrative Offices

Allegion Administrative Office 11819 N. Pennsylvania St. Carmel, IN 46032 allegion.com/us

Placing orders

You can place orders with Allegion via the fax number or email listed below: Fax#:1-877-424-8494 Email: Order_Ives@allegion.com

Customer Care

Our Customer Care Representatives are available for questions or assistance. You can reach them at **877-671-7011** (Press 1 for Sales Support | Press 2 for Product Support | Press 3 for SSC) or through the email addresses listed below:

Sales Support

Carolinas (North Carolina, South Carolina, Virginia) Carolinas_Sales_Support@allegion.com

Central (Arkansas, Illinois, Iowa, Kansas, Missouri, Nebraska, Oklahoma) Central_Sales_Support@allegion.com

Chicago (Illinois-Northern, Wisconsin) Chicago_Sales_Support@allegion.com

Florida_Sales_Support@allegion.com

Great Lakes (*New York, Pennsylvania*) Great_Lakes_Sales_Support@allegion.com

Metro New York Metro_New_York_Sales_Support@allegion.com

Technical Product Support

Hinges, O/H Stops, Accessories Accessories_TechProdSupport@allegion.com

Request for Quote

Carolinas (North Carolina, South Carolina, Virginia) Carolinas.Quotes@allegion.com

Central (Arkansas, Illinois, Iowa, Kansas, Missouri, Nebraska, Oklahoma) Central.Quotes@allegion.com

Chicago (*Illinois-Northern, Wisconsin*) Chicago.Quotes@allegion.com

Florida Florida.Quotes@allegion.com

Great Lakes (*New York, Pennsylvania*) GreatLakes.Quotes@allegion.com

Metro New York Metro.Quotes@allegion.com

2

Michigan Michigan_States_Sales_Support@allegion.com

Mid Atlantic (Delaware, Maryland, New Jersey) Mid_Atlantic_Sales_Support@allegion.com

Midwest (Indiana, Kentucky, Ohio, West Virginia) Midwest_Sales_Support@allegion.com

Mountain States (Colorado, Idaho, Montana, Nevada, Utah, Wyoming) Mountain_States_Sales_Support@allegion.com

New England (Connecticut, Main, Massachusetts, New Hampshire, Rhode Island, Vermont) New_England_Sales_Support@allegion.com

North Central (Minnesota, North Dakota, South Dakota) North_Central_Sales_Support@allegion.com Northern California Northern_California_Sales_Support@allegion.com

Northwest (Alaska, Oregon, Washington) Northwest_Sales_Support@allegion.com

South (Alabama, Georgia, Louisiana, Mississippi, Tennessee) South_Sales_Support@allegion.com

Southern California (*California-Southern, Hawaii*) Southern_California_Sales_Support@allegion.com

Southwest (*Arizona, New Mexico*) Southwest_Sales_Support@allegion.com

Texas Texas_Sales_Support@allegion.com

Michigan Michigan.Quotes@allegion.com

Mid Atlantic (*Delaware, Maryland, New Jersey*) MidAtlantic.Quotes@allegion.com

Midwest (Indiana, Kentucky, Ohio, West Virginia) Midwest.Quotes@allegion.com

Mountain States (Colorado, Idaho, Montana, Nevada, Utah, Wyoming) Mtn.States.Quotes@allegion.com

New England (Connecticut, Main, Massachusetts, New Hampshire, Rhode Island, Vermont) NewEngland.Quotes@allegion.com

North Central (Minnesota, North Dakota, South Dakota) NorthCentral.Quotes@allegion.com Northern California NoCal.Quotes@allegion.com

Northwest (Alaska, Oregon, Washington) Northwest.Quotes@allegion.com

South (Alabama, Georgia, Louisiana, Mississippi, Tennessee) South.Quotes@allegion.com

Southern California (*California-Southern, Hawaii*) SoCal.Quotes@allegion.com

Southwest (*Arizona, New Mexico*) Southwest.Quotes@allegion.com

Texas Texas.Quotes@allegion.com

PLEASE NOTE: For authorized **FASTTRACK**((() customers, please refer to **FASTTRACK**(() Price Book for products available in 24-hour or 5-days.

Price Book 1 Effective March 3, 2014 • Rev. 3/14



Customer Service Telephone and Fax Numbers	2
Finish List	see below
Terms and Conditions	4 - 7

PRODUCTS

Overhead Holders & Stops
Function & Option Guide8
How to Order8
70/79 Series Surface9
81 Series Surface 10
90 Series Surface11
100 Series Concealed12
410 Series Concealed13
450 Series Surface14
280 Series (Sensaguard)15
Push/Pull (Hospital) Latches
HL6 Push/Pull Latches16
PL7 & PL8 Privacy Latches16
HL6 with Mortise Locks17
Ordering Guide for Engraved Latches18

PARTS

Parts for 70 and 79 Series Overhead Holders & Stop	s20-22
Parts for 80/81 Series Overhead Holders & Stops	22-23
Parts for 90 Series Overhead Holders & Stops	24-25
Parts for 100 Series Overhead Holders & Stops	26-27
Parts for 410/450 Series Overhead Holders & Stops	
Parts for 280 Sensaguard Overhead Holder	30
Parts for HL6/PL7/PL8 Series Push/Pull Latches	31-36

rranty

Table of Contents and Finish List

Finish List (Nearest US and BHMA Equivalents)

U.S.#	BHMA #	Description
US3	605	Brass, Bright
US4	606	Brass, Satin
US10	612	Bronze, Satin
US10B	613	Bronze, Dark Oxidized Satin, Oil Rubbed
US26	625	Chromium Plated, Bright
US26D	626	Chromium Plated, Satin
US28	628	Aluminum, Clear Anodized, Satin
US32	629	Stainless Steel, Bright
US32D	630	Stainless Steel, Satin
313AN	710	Aluminum, Dark Bronze Anodized

Glynn- Johnson		
Finish #	BHMA #	The following are powder-coat painted finishes:
SP10	691	Bronze
SP4	706	Brass
SP28	689	Aluminum
SPBLK	622	Black
SP313	695	Dark Bronze
652	652	Chrome-Like Coating on Steel

For a list of available BAA/ARRA compliant products please contact your local SSC or sales representative to see the Allegion BAA/ARRA catalog.

Allegion General Terms and Conditions of Sale and Service

1. <u>GENERAL/ACCEPTANCE.</u> (a) This Agreement contains the only terms and conditions by which Company will quote and sell Deliverables to Customer; (b) The terms "purchase order" or "order" for the purposes of this Agreement include the term "request for quotation," as appropriate; (c) This Agreement supersedes all pre-printed or boilerplate terms and conditions set forth in any purchase order issued by Customer; (d) No reference herein to Customer's purchase order will in any way incorporate different or additional terms and conditions, all of which Company hereby expressly objects to; (e) ANY ACCEPTANCE BY COMPANY OF CUSTOMER'S PURCHASE ORDER IS EXPRESSLY CONDITIONED ON THE CUSTOMER'S ASSENT TO AND ACCEPTANCE OF THE TERMS AND CONDITIONS CONTAINED IN THIS AGREEMENT; (f) Company reserves the right to decline any order, in whole or in part, for any reason.

2. ORDERS.

a. <u>Order Processing</u>. When Customer wishes to place an order for Deliverables, it will deliver to Company a purchase order. All such purchase orders must (i) be in a written format acceptable to Company, (ii) be legible, (iii) include a purchase order number, (iv) include Customer's account number, invoice address, ship to address, shipping method, shipper's letter of instruction for international shipments, part number, pricing, and designated contact information, (v) include, if applicable, any special configuration ID numbers, necessary programming information, special factory instructions, and requested specifications regarding a particular finish, handing, design, backset, or strike, and (vi) reference any applicable pricing discounts under an ongoing buying program number or quotation number.

b. <u>Minimum Orders</u>. In the event the order value does not meet any required minimum net Deliverable value, Company may, at its sole discretion, (i) increase the quantity of items in the order to meet the minimum net Deliverable value requirement; (ii) apply a minimum order charge; (iii) reject the order, or (iv) waive the requirement, provided that the waiver of a requirement for one order shall not constitute a waiver of the requirement for any future orders.

c. <u>Acceptance of Purchase Orders</u>. Company will endeavor to (i) acknowledge receipt of each purchase order issued in accordance with this Agreement, and (ii) notify Customer whether Company accepts or rejects the purchase order. If Company fails to accept or reject a purchase order within a reasonable time period, such failure to respond will be deemed a rejection of the entire order.

rejection of the entire order. d. <u>Changes to Order/ Cancellation of Orders.</u> Additional terms and conditions regarding order changes and cancellations are available on the Allegion customer website, **WHICH TERMS ARE EXPRESLY INCORPORATED HEREIN BY REFERENCE.** Unless otherwise provided herein, Customer acknowledges that (i) requesting a Change Order may cause a delay in the scheduled shipment date, a longer lead time or result in a new scheduled shipment date; (ii) Orders may not be changed after 48 hours of Company's order acknowledgment; (iii) After 48 hours of Company's order acknowledgment, all changes to an accepted purchase order will be subject to a Change Order charge of 25% of the net Deliverable value, plus the cost of labor and fabrication or raw material that Company incurred prior to the receipt of the Change Order from Customer, or that may be required due to the Change Order; (iv) the requested change may result in additional charges for labor, fabrication, and raw material, and (v) if Customer cancels an order or portion of an order that includes Deliverables that have been manufactured and prepped for shipping, a 35% restocking fee will apply. Notwithstanding the foregoing, Customer cannot change or cancel credential orders, reader orders, biometrics orders or any non-cataloged, special, Custom or nonstandard items once they have been placed. All cancelled orders for a Non Recurring Expense (NRE), credential orders, reader orders, biometrics orders, and/or Custom orders will be subject to a cancellation charge of 100% of the acknowledged price.

Experience (interpretation charge of 100% of the acknowledged price. e. <u>Add-ons</u>, Add-on orders will not be accepted. Additions to orders will be entered as separate stand-alone orders and must qualify for all terms of sale, including discounts, on an individual basis.

f. <u>Fast-Track Orders</u>. No changes or cancellations will be accepted on the 24-Hour Fast Track Program. For 3-day Fast Track orders, changes and cancellations may only be requested by Customer within 24 hours of Company's order acknowledgment if the order has not shipped. For 5-Day Fast Track orders, changes and cancellations may only be requested by Customer if the order has not shipped and if the request is made to Company within 48 hours of Company's order acknowledgment. Return Material Authorization (RMA) for Deliverables must be processed through Fast Track Customer Service. g. <u>Steelcraft Orders</u>. For all Steelcraft orders, changes or cancellations are allowed without

g. <u>Steelcraft Orders</u>. For all Steelcraft orders, changes or cancellations are allowed without penalty only if made within 48 hours of Company's order acknowledgment, and provided that the order has not shipped. Some exceptions do apply – please consult the factory. Changes are not allowed on Rapid Program orders after the order has been entered and acknowledged. After 48 hours of Company's order acknowledgment, all changes or cancellations are subject to a charge of 25% of the order. Unless otherwise specified by Company in writing, any changes to orders acknowledged by Company that affect the delivery date will be deemed a new order and will require acknowledgement by Company as provided in this Section. Additional products, features, terms and conditions regarding the Rapid Program are available on the Allegion, WHICH TERMS ARE EXPRESSLY INCORPORATED HEREIN BY REFERENCE.

3. PRICES, INVOICES AND PAYMENT.

a. <u>Prices</u>. The prices in Company's Price Book are subject to change at any time, without notice to Customer. Company may charge Customer additional amounts if Customer requests special packing, marking, shipment, product modification, or engineering services. Oral prices specified by Company are null and void. Quote numbers must be referenced on Customer's purchase order in order for the Company's quoted pricing to apply. Orders that do not reference a quote number will receive buy program pricing or book net pricing. Quoted prices are for those specific products quoted for a specified job, and are subject to the Price Book in effect at the time the quote was issued by Company.

b. <u>Taxes</u>. Prices do not include any present or future federal, state or local property, license, privilege, sales, use, excise, gross receipts or other like taxes or assessments which may result from transactions or any services performed in connection therewith. Any taxes, charges, or duties imposed by any governmental authority on the sale of Deliverables will be paid by Customer, in addition to the selling price specified by Company.

c. <u>Payment Terms</u>. Company will deliver to Customer an invoice with each shipment of Deliverables hereunder. Customer will pay all invoiced amounts within 35 days of the invoice date, provided that Customer may take a 2% discount if Customer pays in cash and Company receives said payment within 20 days of the invoice date. For the avoidance of doubt, cash discounts do not apply to credit card payments. Customer will make all payments in United States dollars. Past due invoices will be subject to a late payment service charge of 1.5% per month on any overdue unpaid balance, equivalent to 18% per annum, or the maximum rate permitted by law, whichever is less. Customer shall reimburse Company for all costs of

collection, including, without limitation, reasonable attorneys' fees, for any overdue amount owed by Customer to Company, and such collection costs shall also be subject to interest charges.

4. QUOTATIONS.

a. <u>Project Quotations</u>. Project or new construction quotes are restricted to the specific project quoted for the quantities, finishes, and series of Deliverables referenced on the quote. Company reserves the right to require proof of sale of Company products for any quoted project.

Determine the contraction of the customer's shelves for small, quick-turn, discretionary projects, or ii) Sale to a general contractor or installer for new construction. Stock quotations may not be used for any project containing any Company no-substitution, specified products. Deliverables purchased under Stock Quotations cannot be redistributed to other Customer branch locations or re-sold to other resellers or used for aftermarket sales, end-user annual contracts or sold over the counter to any walk in trade.

c. <u>General</u>. All quotes are subject to this Agreement, unless otherwise specified by Company, and are subject to change at any time prior to Company's acceptance of a purchase order referencing the applicable quote number. Company, its representatives and employees reserve the right, in their sole discretion and for any reason, to refuse a Customer's request to quote a price other than the standard list price, regardless of whether Company or its representatives or employees have previously quoted discounted prices to the Customer on some or all of its orders. Customer's failure to comply with this Section 4 will be considered a material breach of this Agreement, and will entitle Company to immediately terminate any purchase orders and/or Customer's ability to distribute Company's products.

5. SECURITY INTEREST. Customer grants Company, and Company retains, a purchase money security interest and lien on any and all of Customer's rights, title and interest in each Deliverable sold by Company to Customer, wherever located, until the invoice for the applicable Deliverable(s) is paid in full, including any late charges and costs of collection. Customer authorizes Company to, and will assist Company in, taking all necessary steps to perfect and maintain Company's interest in such Deliverables.

6. CREDIT TERMS. Unless Customer pre-pays all of its purchase orders in advance, its purchase orders will be subject to the credit limit and other terms of credit ("Credit Terms") set forth in Company's credit application, which Credit Terms Customer acknowledges are subject to change by Company at any time. Company reserves the right to request payment in advance of shipment or any order or to request adequate assurances for Customer's payment of an order and may withhold or stop shipment, without any liability to Company, until Customer submits payment or adequate assurance of payment.

7. RESALE OF DELIVERABLES. Customer agrees and warrants that it will offer Company products in support of Company-written specifications and will maintain sufficient inventory to adequately support End Users, installers, and/or general contractors' needs. Customer will adhere to any MSRP or resale pricing programs of Company. Failure to comply with this provision will be considered a material breach of this Agreement, and will entitle Company to immediately terminate any purchase order and/or Customer's ability to distribute Company to immediately terminate any purchase order and/or Customer's ability to distribute Company's products. Customer shall, at its own expense, gain and maintain sufficient knowledge of the industry and products competitive with Deliverables so as to be able to (a) explain in detail to End Users, installers, and/or general contractors the differences between the Deliverables and competing products, (b) ensure that an adequate number of trained, capable and qualified technical personnel with sufficient knowledge of the Deliverables and who have obtained all necessary licenses and permits are available to assist End Users, installers, and/or general contractors, and (c) respond to such End Users, installers, and/or general contractors with respect to the general operation and use of the Deliverables including, but not limited to, (1) acting as a liaison between the End Users, installers and/or general contractors and Company in matters requiring Company participation, (2) providing general product information and configuration support on standard protocols and features, (3) collecting relevant technical problem identification information, and (4) posting and distributing any warranty information concerning the Products in accordance with Company's instructions. Customer is responsible for all service and support resulting from the re-sale of any Deliverable to far-Users, installers and/or general contractors, examples of which may include, but are not limited to, support as alidisuport an

8. DEFAULT. If Customer is in default of payment or otherwise with respect to any purchase order or other contract with Company, Company shall have the right, in addition to all other legal remedies and without prejudice to any of its right hereunder, to defer further shipments under that or any other purchase order until such default is corrected and to declare all outstanding bills of Customer to be immediately due and payable.

9. INSPECTION AND DELIVERY.

a. Inspection, Customer will inspect all Deliverables immediately after receiving them. Customer will be deemed to have accepted the Deliverables unless Customer notifies Company in writing of any nonconformance within 10 days of delivery and provides Company written evidence reasonably documenting that nonconformance. Inspection of Deliverables at Company's facility is not permitted.

b. <u>Delivery</u>. Delivery schedules for Deliverables are based upon current production capacities, material or component availability, and inventory, and may be changed by Company as conditions require. Delivery schedules for services are based upon Company's prompt receipt of, and prompt access to, Customer's equipment and all information necessary to complete the services. In no event will any delivery date be construed as falling within the meaning of "time is of the essence." Partial delivery shall be accepted by Customer and paid for at the price and on the terms stated herein. Any partial delivery shall constitute a separate sale, and payment shall be separately made when due. If any part of a delivery hereunder is not delivered by Company in accordance with Customer's purchase order, this Agreement shall not be affected thereby.

10. TITLE & RISK OF LOSS. Unless otherwise specified by Company, (i) where the Customer is located in the United States, all Deliverables will be sold "Uniform Commercial Code, <u>FOB</u> <u>Origin</u>, Company's factory"; and (ii) where the Customer is located outside of the United



States, all Products will be sold "Ex-works, Company's factory (Incoterms 2010)." In either instance, title and risk of loss will pass to Customer upon delivery to the carrier at Company's factory, provided, however, as set forth herein, Company shall retain a security interest in the Deliverables until full payment has been made therefore, and Customer agrees, upon request, to do all things and acts necessary to protect Company's interest by adequately insuring the Deliverables against loss or damage from any cause and to have Company named as an additional insured. Customer will promptly provide Company with a copy of the relevant certificate of insurance upon Company's request.

11. SHIPPING & SHIPPING PROGRAMS. a. Freight Charges. Company will ship all Deliverables in accordance with Company's Beight shipment guidelines, which are set forth on the Allegion customer website ("Freight Shipping Guidelines"), WHICH TERMS ARE EXPRESSLY INCORPORATED HEREIN. b. Rush Charges. Expedited order options are available as set forth in Company's freight

shipping guidelines <u>c. Packing and Marking</u>. Company will pack, mark, and ship Deliverables according to its standard procedures for shipment, unless the parties agree, in writing, that Company will comply with any special instructions provided by Customer. Special instructions may result

 an increased price.
 d. <u>International Shipments</u>. For all international orders, a Shipper's letter of instruction must be submitted in writing with the order. Failure to do so will result in the order being rejected. Complete adherence to this order requirement will be strictly enforced. Company will not be held liable for any charges resulting from delays due to lack of complete required information being supplied.

 Concerned in both and the company, a purchase order cannot be combined with any other order to qualify for freight allowances. In addition, Customer may not combine any Company brands or product categories on a single order to meet the applicable net freight allowance, except in the case of: i) FastTrack 24 Hour/5 Day Program, which is available for Schlage, Von Duprin, LCN and Glynn-Johnson products; ii) FastTrack 24 Hour/3 Day Program, which is available for Falcon Locks, Exits and Closers and Ives products. When a cadd inducts from the bare delived is head to be and the specific and the server when the available or additional server is a server of the bare delived is head to be a delived to be the server when the available to be added to be a server of the bare delived is head to be a delived to be the server when the available for server of the bare delived is head to be a delived to be the server when the available to be added t an order includes products from the brands listed in both (i) and (ii) above, the order will automatically default to the FastTrack 24 Hour/5 Day Program lead times and freight allowance.

12. <u>CLAIMS</u>. All claims must be submitted in writing to Company as follows: (i) All claims for prices must be submitted within thirty (30) days from the date of invoice; (ii) All claims regarding Deliverable quantity or incorrect orders must be submitted within ten (10) days from the date of delivery; (iii) All claims for damage to Deliverables (while in the care, custody, and control of Company) must be submitted within thirty (30) days from the date of invoice; (iv) All claims for loss or damage to Deliverables while in the care, custody, and/ or control of a carrier will be the responsibility of Customer, unless otherwise agreed by the

13. PRODUCT CHANGES. Company's product policy is one of ongoing update and revision, and accordingly, Company reserves the right to change, without notice, the design of, or the process of manufacturing, the Deliverables covered by this Agreement.

14. **PRODUCT USAGE LIMITATION.** Customer agrees: (i) not to sell or use a Deliverable in any manner contrary to the manner in which the Deliverable is intended to be used; and/ or (ii) not to modify the design of any Deliverable for use with another product without the prior written consent of Company.

15. PRODUCT RETURNS. Unless otherwise agreed by the parties in writing, Deliverables that are correctly furnished by Company per the purchase order may not be returned unless Customer receives written authorization from Company. If returns are authorized by Company, a return merchandles authorization ("RMA") number must be provided by Company. Deliverables identified under such RMA must be returned to Company within 90 days of issuance of the RMA. Such RMA number and any accompanying RMA documents, bays of issuance of the wind, such twin humber and any accompanying much documents, the original invoice number, and a written explanation for the return must be included with the returned Deliverables in order for Company to inspect and approve a credit for the return. <u>For warranty returns</u>, a credit in the amount of the original purchase price will only be issued if, after Company's receipt and inspection of the returned Deliverables, Company confirms, in its sole discretion, the defect is valid and approves the return. <u>For non-warranty</u> returns, (a) in the event Company approves such a return, a credit will be made to Customer's account in the amount of the original purchase price less freight and a handling charge of 35% of the net material on the original invoice; and (b) Only Deliverables that are new, current, standard, non-obsolete, non-specially manufactured, unused, in their original condition as at the time of sale by Company to Customer, in their original packaging and in Customer's inventory less than 180 days from the date of shipment by the Company may be considered by Company for return. Such credit will only be issued if, after Company's receipt and inspection of Deliverables, Company approves the return. The amount of final credit will be determined upon receipt at the factory and following Company's inspection and analysis of the condition of the returned material. Company retains the right to deny credit to anyone for any reason

16. CONFIDENTIAL INFORMATION.

a. <u>Non-Use And Non-Disclosure</u>. Customer shall not use the Confidential Information of the Company except for the purpose of performing its obligations under this Agreement or exercising the rights granted herein (the "Purpose"). Customer shall protect Confidential Information of the Company from disclosure and unauthorized use in the same manne that it protects its own Confidential Information, but in no event shall such standard of care be less than reasonable care. Customer may disclose Confidential Information of the Company only to its employees who require such information for the Purpose and who are

by blect to confidentiality obligations at least as protective as those set forth herein.
b. <u>Proprietary Information and Advice.</u> (a) All designs, data, and specifications provided by Company are proprietary and may not be disclosed or reused by Customer without the prior written consent of Company; (b) Company assumes no obligation or liability for any advice given by Company, the results obtained, or damages incurred as a result of such advice, and all such advice is given and accepted at Customer's risk.

c. <u>Return</u>. Upon the termination or expiration of a purchase order or this Agreement or upon the request of the Company, the Customer agrees to end all further use of, to immediately return to the Company the original version of, and to delete or destroy all copies of, any and all Confidential Information of the Company.

17. TRADEMARKS. Except as agreed to by Company in writing, Customer agrees not to (a) use Company's name in any form of publicity; or (b) use, create, register or market, directly or indirectly, in whole or in part, Company's names, logos, brands, or any other trademarks, or names that are now or may hereafter be owned by Company, as part of

Customer's corporate or business name, as part of an internet domain name, uniform resource locator (URL), or in any way connected with Customer's business, trade address or other designations. Upon termination of this Agreement or upon the request of company for any reason, any use of Company's trademarks or names will be immediately discontinued

18. LIMITED WARRANTY. COMPANY MAKES NO OTHER WARRANTIES EXCEPT THOSE STATED IN COMPANY'S LIMITED WARRANTY IN EFFECT ON THE DATE COMPANY ACCEPTS EACH APPLICABLE PURCHASE ORDER ("LIMITED WARRANTY"). THE LIMITED WARRANTY MAY BE FOUND IN THE APPLICABLE PRICE BOOK AND ON THE ALL FEION CLIETOMED WERSITE WHICH TEDWS ADE EXDRESS THE LIMITED WARRANTY MAY BE FOUND IN THE APPLICABLE PRICE BOOK AND ON THE ALLEGION CUSTOMER WEBSITE, WHICH TERMS ARE EXPRESSLY INCORPORATED HEREIN BY REFERENCE. COMPANY WILL MAIL CUSTOMER A HARD COPY OF THIS WARRANTY UPON CUSTOMER'S WRITTEN REQUEST. IN THE EVENT THAT CERTAIN DELIVERABLE WARRANTIES ARE NOT FURNISHED BY THE COMPANY TO CUSTOMER, COMPANY WARRANTS ONLY TO CUSTOMER THAT THE DELIVERABLES WILL BE FREE FROM DEFECTS IN MATERIAL AND WORKMANSHIP FOR A PERIOD OF 12 MONTHS FROM THE DATE OF SHIPMENT OF THE DELIVERABLES. COMPANY'S SOLE OBLIGATION UNDER THIS WARRANTY IS LIMITED TO REPAIRING OR REPLACING, AT COMPANY'S OPTION, THE DEFECTIVE DELIVERABLE, PROVIDED WRITTEN NOTICE OF THE DEFECT OR NONCONFORMANCE IS PROVIDED BY CUSTOMER WITHIN 30 DAYS OF DISCOVERY OF THE DEFECT OR NONCONFORMANCE. COMPANY DISCLAIMS ALL OTHER WARRANTIES, EXPRESS OR IMPLIED, WITH RESPECT TO THE DELIVERABLES, INCLUDING BUT NOT LIMITED TO, ANY IMPLIED WARRANTIES OF NON-INFRINGEMENT, MERCHANTABILITY, OR FITNESS FOR A PARTICULAR OF NON-INFRINGEMENT, MERCHANTABILITY, OR FITNESS FOR A PARTICULAR PURPOSE.

 a. <u>Exclusions</u>. The provisions of this Limited Warranty do not apply to Deliverables that: (A) are not the proper size for the application; (B) are not installed in accordance with Company's published installation instructions; (C) are installed with improper or incorrect parts and/or are used for purposes for which they are not designed or intended; (D) have been repaired or altered without the Company's prior written consent; (E) have been subjected to misuse, abuse, negligence or accident; (F) have been improperly stored, installed, maintained or operated; (G) have been used in violation of written instructions provided by Company to Customer; (H) have been subjected to improper temperature, humidity, or other environmental conditions, or (I) have been affected by normal wear and tear. In addition, the provisions of this Limited Warranty do not apply to any defects or issues with the design or performance of equipment or products not manufactured by Company, nor does it apply to any code compliance or permit requirements for the assembly, installation, erection or construction of any goods. Company is not responsible for loss or damage resulting from use of Deliverables in conjunction with parts or systems not manufactured by Company. Accessories or products furnished by the Company, but manufactured by others, shall carry whatever warranty the manufacturers have conveyed to the Company and which can be passed to Customer. b. <u>Services</u>. Company warrants that its services will be free from defects in material

and workmanship for a period of 12 months from the date of completion of the particular items of service. Company's sole obligation under this service warranty is limited to repair or reperformance, at its option of the service, provided however, if repair or reperformance is either impractical or impossible, the Company will refund to Customer that portion of the price paid to Company for any defective service, provided written notice of the defect or nonconformance is provided by Customer within 30 days of discovery of the nonconformance.

c. <u>Notification</u>. Customer agrees to immediately notify Company in writing if any claim is made against Customer for any damages caused by any modules, parts, products, service or other Deliverables which may be the direct result of any defect in the manufacture of such aforementioned products. Customer agrees to cooperate with Company and its counsel in the defense of such claim and Customer agrees to cooperate with Company and its counsel in such defense of such claim and Customer agrees not to settle such claim without Company's written consent. If Customer fails to notify Company of such claim or fails to cooperate in such defense as aforesaid, then Company shall be discharged from any obligations under this Section and shall have no further liability to Customer. d. <u>Exceptions</u>. The following costs and expenses are not covered by the provisions of these limited warranties: (i) labor costs for the removal and reinstallation of Deliverables or other manufacturer's products; (ii) shipping and freight expenses required to return Deliverables to Company; (iii) normal maintenance; and (iv) economic losses. In addition

Deliverables to Company; (iii) normal maintenance; and (iv) economic losses. In addition, the provisions of this warranty are not applicable to anything other than defects in Company's material (products only) or workmanship.

19. LIMITATION OF REMEDIES. CUSTOMER'S EXCLUSIVE AND SOLE REMEDY ON ACCOUNT OF, OR IN RESPECT 19. LIMILA I ION OF REMEDIES. CUSTOMER'S EXCLUSIVE AND SOLE REMEDY ON ACCOUNT OF, OR IN RESPECT OF, THE FURNISHING OF NON-CONFORMING DELIVERABLES, SHALL BE TO (A) SECURE REPAIR OR REPLACEMENT OF THE PRODUCTS; OR (B) SECURE REPAIR OR RE-PERFORMANCE OF THE SERVICES OR TO OBTAIN A REFUND OF THE PRICE PAID FOR THE DEFECTIVE SERVICE, ALL AT COMPANY'S OPTION. IN NO EVENT WILL THE COMPANY'S MAXIMUM LIABILITY EXCEED THE SELLING PRICE FOR THE DELIVERABLE. THE WARRANTY, OBLIGATIONS AND LIABILITIES OF COMPANY (INCLUDING ITS SUPPLIERS) AND THE RIGHTS AND REMEDIES OF CUSTOMER ARE EXCLUSIVE AND ARE IN LIEU OF AND CUSTOMER HEREBY WAIVES AND RELEASES ALL OTHER WARRANTIES, OBLIGATIONS, REPRESENTATIONS OR LIABILITIES EXPRESS OR IMPLIED ARISING BY LAW, IN CONTRACT, TORT (INCLUDING NEGLIGENCE OR STRICT LIABILITY) OR OTHERWISE, INCLUDING BUT NOT LIMITED TO (I) ANY IMPLIED WARRANTY OF MERCHANTABILITY OR FITNESS FOR A PARTICULAR PURPOSE OR ANY WARRANTY IMPLIED THROUGH COURSE OF PERFORMANCE, COURSE OF DEALING, OR USAGE OF TRADE OR (II) CLAIMS ARISING OUT OF THE NEGLIGENCE OF COMPANY OR COMPANY'S SUPPLIERS OR (III) ANY OTHER CLAIM ARISING OUT OF, CONNECTED WITH, OR RESULTING FROM THE PERFORMANCE OF CUS OR USE OF THE DELIVERABLE, OR ANY COMPONENT THEREOF, DELIVERED OR USE OF THE DELIVERABLE, OR ANY COMPONENT THEREOF, DELIVERED OR LADE OF USE OF THE DELIVERABLE, OR ANY COMPONENT THEREOF, DELIVERED OR LADE OF LADE UNDER OR OTHERWISE 20 INDECEMPENTION AND INITATION OF LIABULTY A CONTRECTED WITH, OR DELIVERABLE, OR ANY

20. INDEMNIFICATION AND LIMITATION OF LIABILITY. a. Customer shall indemnify, defend and hold Company, and its officers, directors, employees, customers, Affiliates, suppliers, users and agents, (collectively the "Indemnitees") harmless from and against any and all damages, claims, losses, expenses, costs, obligations, liabilities, including without limiting the generality of the foregoing, liabilities for court costs and attorneys' fees, suffered directly or indirectly by an Indemnitee by reason of, or arising out of any injury, death or loss to any person, or injury to any property (collectively, "Damages"), received or sustained by any person, or injury to any property (collectively, "Damages"), received or related to i) any breach of any representation or warranty made by Customer, its officers,



directors, employees, affiliates, users, agents, representatives or customers to Company or any third party, (ii) any failure by Customer to perform or fulfill any of its covenants, acts and/or omissions to Company or to any third party, or (iii) any litigation, proceeding or claim by any third party relating in any way to the obligations of Customer and/or the Deliverables sold by Company to Customer hereunder. Customer shall not consummate any settlement of any indemnified claim without the Indemnitees' prior written consent. Customer's obligation to indemnify Indemnitees will continue in full force and effect notwithstanding the termination or expiration of any order under this Agreement. In any claim against an Indemnitee by an employee of Customer or any subcontractor or anyone directly or indirectly employed by any of them or anyone for whose acts they may be liable, the indemnification obligations set forth in this Section shall not be limited in any way by or for Customer or any subcontractor under any applicable worker's compensation act, disability or other employee

Subcontract. This provision shall survive termination of any order or Agreement. IN NO EVENT WILL COMPANY, ITS OFFICERS, DIRECTORS, EMPLOYEES, CUSTOMERS, AFFILIATES, USERS AND AGENTS, (NOR COMPANY'S SUPPLIERS) BE LIABLE FOR ANY INCIDENTAL, CONSEQUENTIAL, INDIRECT, SPECIAL, OR PUNITIVE DAMAGES OF ANY KIND OR NATURE UNDER ANY CIRCUMSTANCES INCLUDING, BUT NOT LIMITED TO, LOSS OF USE OF THE PRODUCTS, SERVICE INTERRUPPION, LOSS OF DEPENDENT LOSS OF DESENTIAL INCIDENT. LIMITED TO, LOSS OF USE OF THE PRODUCTS, SERVICE INTERRUPTION, LOSS OF PROFITS, LOSS OF REVENUE, LOSS OF INTEREST, LOST GOODWILL, LOSS OF DATA, WORK STOPPAGE, IMPAIRMENT OF OTHER GOODS, LOSS BY REASON OF SHUTDOWN OR NON-OPERATION, INCREASED EXPENSES OF OPERATION, OR CLAIMS OF CUSTOMER'S CUSTOMERS, OR ANY OTHER LOSSES OR DAMAGES ARISING OUT OF ANY LACK OR LOSS OF USE OF THE DELIVERABLES WHETHER BASED ON CONTRACT, WARRANTY, TORT (INCLUDING, BUT NOT LIMITED TO, STRICT LIABILITY OR NEGLIGENCE), PATENT INFRINGEMENT, OR OTHERWISE, EVEN IF ADVISED OF THE POSSIBILITY OF SUCH DAMAGES. b) INTELLECTUAL PROPERTY INDEMNITY, Company makes no representation or warranty to the Customer that the Deliverables shall not infringe any intellectual property rights including, without limitations, claims arising from matent, convient, trademark, trade

warranty to the Customer that the Deliverables shall not infringe any intellectual property rights including, without limitations, claims arising from patent, copyright, trademark, trade secret, or other intellectual property infringement. Customer agrees to hold Company harmless from and defend the Company against any such claim of intellectual property infringement, including any Damages resulting from that claim, the cost of complying with any preliminary or permanent injunction, and all other costs of defense (including the attorneys' fees and costs), in connection with the foregoing. c) To the extent that applicable law does not permit any limitations set out in this Agreement, such limitation shall not be applied or invoked. Nothing in this Agreement will be interpreted to disclaim liability of Company or the Indemnitees for gross negligence or willful misconduct. The limitations of remedy and liability herein shall not be interpreted to

willful misconduct. The limitations of remedy and liability herein shall not be interpreted to affect Company's obligations, if any, for claims for (i) property damage, (ii) personal injury, or (iii) wrongful death asserted by persons who are not parties to or beneficiaries of this to limit Company's or Customer's right, if permitted by applicable law, to assert a claim for contribution among joint tortfeasors in connection with a claim by a person who is not a party to this Agreement.

21. CERTIFICATIONS. Certification of Deliverables for compliance with UL and ANSI standards are tested and performed by third-party independent laboratories. Any field modification or alteration of certified Deliverables will void certification and Company is not liable to Customer to certify any modified or altered Deliverable.

22. <u>TERM FOR CLAIMS.</u> NO ACTION ARISING OUT OF ANY CLAIMED BREACH OF THIS AGREEMENT BY COMPANY MAY BE BROUGHT BY CUSTOMER MORE THAN ONE (1) YEAR AFTER THE CAUSE OF ACTION HAS ARISEN.

23. CONSUMER PRODUCTS WITH RESPECT TO "CONSUMER PRODUCTS" AS DEFINED UNDER THE MAGNUSON-MOSS WARRANTY ACT ("MMWA"), THE FOLLOWING STATEMENTS ARE MADE. (A) SOME STATES OR LOCAL LAWS DO NOT ALLOW LIMITATIONS ON HOW LONG AN IMPLIED WARRANTY LASTS, SO THE ABOVE LIMITATION MAY NOT APPLY TO YOU; (B) IF ANY IMPLIED WARRANTY IS PROVIDED UNDER THE MWAY, IT IS LIMITED TO THE DURATION OF THE WARRANTY IS PROVIDED UNDER THE MWAY, IT IS LIMITED TO THE DURATION OF THE WARRANTY PROVIDED IN SECTION 18 ABOVE. (C) SOME STATES OR LOCAL LAWS DO NOT ALLOW THE EXCLUSION OR LIMITATION OF INCIDENTAL OR CONSEQUENTIAL DAMAGES, SO THE ABOVE LIMITATION OR EXCLUSION MAY NOT APPLY TO YOU; AND (D) THIS WARRANTY GIVES YOU SPECIFIC LEGAL RIGHTS AND YOU MAY ALSO HAVE OTHER RIGHTS WHICH VARY EPOM STATE TO STATE OP LOCATION TO LOCATION FROM STATE TO STATE OR LOCATION TO LOCATION.

24. FORCE MAJEURE/EXCUSABLE DELAY. Any delay or failure of Company to perform its obligations hereunder will be excused to the extent that it is caused by an event or occurrence beyond Company's control such as, by way of example and not by way of limitation, acts of God, acts by any governmental authority (whether valid or invalid), governmental laws and regulations not presently in effect, fires, floods, windstorms, explosions, riots, natural disasters, wars, sabotage, accidents, labor problems (including, without limitation, lockouts, strikes, and slowdowns) at Company's facility, its source plant or their suppliers, inability to obtain power, material, labor equipment, or transportation, or court injunction or order. The delivery date will be extended for a time equal to that of the delay and the schedule for Company's performance will be deemed adjusted to that effect.

25. ENTIRE AGREEMENT AND AMENDMENT. This Agreement, together with the attachments, exhibits, webpages, or supplements specifically referenced and incorporated herein, constitute the entire agreement between Company and Customer with respect to the matters contained herein and supersede all previous communications, representations, or agreements, either oral or written between Company and Customer. No agreement or understanding varying or expanding this Agreement will be binding upon either party unless it is in writing and signed by a duly authorized representative of each party hereto.

26. CONFLICTS. In the event of any conflict or inconsistency between the terms of any agreement, or any part of an agreement or the various documents (including, but not limited to, electronic documents) between Company and Customer, unless the parties agree otherwise in writing, the various components of the agreements shall be given the following precedence (in descending order of precedence): a) any master agreement or long term agreement between Company and Customer; b) any specific terms, conditions and/ or warranties of the individual products or Deliverables; c) the terms and conditions of this Agreement, and d) any purchase order.

27. UNSATISFACTORY CREDIT/TERMINATION FOR INSOLVENCY OR DEFAULT. Customer shall furnish Company with statements evidencing Customer's financial condition as Company may, from time to time, reasonably request, and shall notify Company immediately of any and all events that may have a material adverse effect on Customer's business or financial condition. If Company determines, in its sole discretion, that Customer's financial condition or creditworthiness is inadequate or unsatisfactory, then in addition to Company's other rights, Company may without liability or penalty, take any of the following actions: (i) modify the payment terms for any outstanding and/or future purchases; (ii) cancel any previously accepted orders; (iii) delay any further shipment of Deliverables to Customer; or (iv) any combination of the above.

Company may immediately terminate an order from Customer by giving written notice to Customer in the event of the happening of any of the following or any other comparable event: (i) insolvency of the Customer; (ii) filing of a petition in bankruptcy by or against the Customer; (iii) appointment of a receiver or trustee for the Customer; (iv) execution of an assignment for the benefit of creditors by the Customer, all of which will allow Company to demand reclamation of all affected orders; (v) Customer ceases or threatens to cease to trade; (vi) Company determines that Customer does not meet or no longer meets the credit requirements of Company or Customer's credit account is closed; (vii) any Customer violation of law, specifically including, without limitation, those laws set forth in this Agreement.

In the event of termination in accordance with this section, Company will not be obligated to accept any existing or additional orders from Customer and Company will be released from its obligation to deliver under orders accepted prior to such termination. The rejection or termination of any order by Company will not entitle Customer to any termination or severance compensation, or to any payment in respect to any goodwill established by Customer, or render Company liable for damages on account of the loss of prospective profits, or on account of any loss, expenditure, investment or obligation incurred or made by Customer

No action taken under this Section 27 by Company (nor any failure of Company to act under this Section 27) will constitute a waiver by Company of any of its rights to enforce Customer's obligations, including the obligation of Customer to make payments as required under this Agreement. Upon termination of any order, all amounts owed by Customer to Company will become immediately due and payable, whether or not otherwise then due or payable.

28. CREDIT RISK ON RESALE OF DELIVERABLES. Customer is responsible for all credit risks with respect to, and for collecting payment for, all Deliverables sold to third parties (including End Users, installers, and/or general contractors) whether or not Customer has made full payment to Company for such Deliverables. The inability of Customer to collect payment for any Deliverable shall not affect Customer's obligation to pay Company for any Deliverable.

29. GOVERNING LAW; VENUE; AND EXPENSES. Any dispute or claim relating to this Agreement shall be governed by and construed according to the laws of the State of Indiana (excluding its conflict of laws principles); and not by the provisions of the 1980 United Nations Convention on the International Sale of Goods. Any disputes or claims shall be instituted and maintained in the courts of the State of Indiana. Customer consents to the exercise of jurisdiction over it by such courts and agrees that Indiana is not an inconvenient forum for any action arising from or relating to this Agreement. Customer agrees to pay for all expenses (including, but not limited to, collection costs, court costs and attorneys' fees) incurred by Company in enforcing the obligations of Customer under this Agreement.

30. <u>RELATIONSHIP OF THE PARTIES.</u> Nothing in this Agreement or any other document creates an employment, partnership, joint venture, or agency relationship between Company and Customer, including that of franchisee/franchisor. No party will have any power or authority to enter into any commitment on behalf of or otherwise bind the any other party on any matter. No employee of Customer will be deemed to be an employee of Company. If any provision of this Agreement is deemed to create a franchise relationship or business opportunity between the Parties, then Company may terminate any purchase order or this Agreement or the Parties shall negotiate in good faith to modify this Agreement so as to effect the original intent of the Parties as closely as possible in a mutually acceptable manner in order that the transactions contemplated hereby are consummated as a reseller agreement and not a franchise or business opportunity agreement.

31. <u>SETOFF.</u> Customer does not have the right to setoff or to back charge against any amounts which become payable to Company under this Agreement or otherwise. Company will not accept responsibility for backcharges for the cost of material or labor by Customer or any third party.

32. ELECTRONIC COMMUNICATIONS AND ELECTRONIC SIGNATURES. Both parties expressly agree to electronic transactions and acknowledge that documents they sign electronically will bind them to the same extent as a paper signature. Customer represents and warrants to Company that only employees authorized to bind Customer legally shall electronically sign any document under this Agreement. Customer shall comply with any method of electronic communication/payment processing specified by Company, including electronic funds transfer, pay-on-receipt processes/systems, order transmission, releases, electronic signature, and electronic communication systems, including, without limitation, the use of electronic data interchange ("EDI") portals. Notwithstanding the foregoing e-mails, even those containing a signature block of one of Company's representatives, shall not constitute a signed writing.

33. COMPLIANCE WITH APPLICABLE LAWS.

 <u>General</u>, Company and Customer will comply with all applicable federal, state and municipal laws, regulations, codes, ordinances and orders that pertain to the Deliverables, including but not limited to full compliance with any applicable provisions of The Health Insurance Portability and Accountability Act. Where the Customer is located outside the United States, or where the customer intends to ship the product outside the United States the Customer shall be responsible for compliance with all U.S. export laws, and for filing all U.S. Electronic Export Information, as applicable.

b. The Customer acknowledges and agrees that: (i) it shall not violate applicable laws and regulations in performing its duties under this Agreement; (ii) it does not and shall not engage in any conduct that shall violate any applicable anti-bribery or anti-corruption laws or regulations; (iii) it (and its owners, officers, directors, employees and agents) shall not pay, offer, promise or authorize the payment of, either directly or indirectly, anything of value (field if the detection). (including but not limited to cash, gifts and entertainment) to (a) any government official or employee of any government; (b) any official or employee of any department, agency, or instrumentality of a government; (c) any employee of any corporation or entity owned or controlled by a government; (d) any family member of such officials or employees; (e) any

б



political party, party official, or political candidate; or (f) any other persons, owners, officers, directors, employees and agents of any corporation or entity; to improperly or illegally assist in obtaining or retaining business (including but not limited to any contracts, avoidance of duties or reduction of tariffs, reduction of taxes or to obtain money owed, or to obtain or goulatory approval) or for the purpose of causing, soliciting or inducing the sale and purchase of the Deliverables by any party, and (iv) it has full knowledge of and will comply with the Company's Code of Conduct for Business Partners as set forth on the Allegion customer website, WHICH IS HEREBY INCORPORATED BY REFERENCE.

c. The Customer shall indemnify and hold the Company harmless from any claim, demand, expense or cost arising from any breach of this Article.

The Customer shall permit the Company to conduct an audit or review of the Customer's infinancial books and records and business operations at such other times that the Company considers it necessary to confirm compliance with this provision. Such audit may be conducted by representatives of the Company or, at the Company's sole discretion, by a certified public accounting firm selected by the Company. The Customer shall cooperate with any inquiries from the Company's Ethics & Compliance Group.

A violation of this provision constitutes a material breach of this Agreement and the

Company may terminate any purchase order or this Agreement immediately, with no opportunity to cure, in accordance with Section 27 of this Agreement.
f. Notwithstanding the foregoing provisions of this Section 33, (i) Company is not responsible for obtaining or maintaining any permits for the performance of services or the verification or compliance with any code requirements relative to the performance of services, (ii) to the extent any sale of Deliverables pursuant to this Agreement may require approval of the U.S Government, Company's obligations under this Agreement are conditioned upon the grant of such approval and upon compliance by Customer with any restrictions imposed by the U.S. Government in connection with such approval, and (iii) in the event the Deliverables are to be used in a nuclear facility, the Customer shall, prior to such use, arrange for insurance or governmental indemnity protecting Company against liability. The Customer hereby releases and agrees to indemnify Company and its suppliers for any nuclear damage including, but not limited to, loss of use, in any manner arising out of the nuclear incident, whether alleged to be due, in whole or in part by Company or its suppliers.

g. <u>No Inducements</u>. Each party represents to each other that neither it nor any person acting on its behalf has, in contravention of any applicable law, given or offered to give or will give or offer to give, any sum of money or other material consideration to any person, directly or indirectly, as an inducement to obtain business hereunder or to influence the granting of licenses or other governmental permissions to enter into this Agreement or perform obligations hereunder.

h. Equal Employment Opportunity. Company is a U.S. federal contractor that complies with Executive Order 11246, as amended, and applicable regulations in 41 CFR Parts 60-1 through 60-60, 29 U.S.C. § 793 and applicable regulations in 41 CFR § 60-741; and 38 U.S.C. § 4212 and applicable regulations in 41 CFR Part 60-250 and 60-300. **THE FOLLOWING PROVISIONS ARE INCORPORATED HEREIN BY REFERENCE:** Executive Order 11246 and 41 CFR § 60-4.3(a); Executive Order 11701 and 41 CFR § 60-250.5(a), 60-300.5; Executive Order 11758 and 41 CFR § 60-741.5(a); U.S. immigration laws, including the L-1 Visa Reform Act of 2004 and the H-1B Visa Reform Act of 2004; and Executive Order 13496.

i. <u>Ethical Business Conduct</u>, Customer shall adopt and comply with Company's Business Partner Code of Conduct which is **EXPRESSLY INCORPORATED HEREIN BY REFERENCE**.

34. REPRESENTATIONS AND WARRANTIES. Customer represents, warrants and covenants to Company that: (a) it has the right, power, and authority to enter into this Agreement and fully perform its obligations hereunder; (b) it has all necessary rights in and to its respective Content and Marks for use within the scope of this Agreement, including the licenses granted herein; and (c) it complies, and at all times shall comply, with all laws, rules, and regulations in effect that are applicable to its performance under this Agreement, including obtaining all such approvals and/or permits as may be required hereunder

35. NO THIRD-PARTY BENEFICIARY. Each party is entering into this Agreement solely based on the representations contained herein for its own purposes and not for the benefit of any third party

36. <u>NOTICES AND CHANGE OF ADDRESS.</u> All notices or other communications under this Agreement shall be in writing and delivered in person, or sent by receipted courier, express mail, e-mail, or postage prepaid certified or registered mail, addressed to the party for whom it is intended, at the addresses set forth in this Agreement. Either party may change its address for notice by giving written notice to the other party. Any notice or other communication shall be deemed given no later than the date actually received. Notice by courier, express mail, certified mail, or registered mail shall be deemed given on the date it is officially recorded as delivered and, in the absence of such record of delivery, it shall be rebuttably presumed to have been delivered on the third Business Day after it was deposited. Notices sent by e-mail require tangible confirmation of receipt from addressee.

37. ASSIGNMENT. Customer may not assign this Agreement without the prior written consent of Company. Company may assign its rights and delegate its duties under this Agreement, without the prior consent of Customer, to an Affiliate, or to a third party in the event of a spin-off, merger, business combination, consolidation or sale of all, or substantially all, of its assets or business that are related to this Agreement. The rights and duties in this Agreement shall bind and inure to the benefit of any such assignee.

38. SEVERABILITY. If any provision of this Agreement is held to be invalid, illegal, or unenforceable under any statute, regulation, ordinance, executive order, or other rule of law, that provision will be deemed severed to the extent necessary to comply with such statute. regulation, ordinance, order, or rule. In the event such provision is deemed severed, the parties will negotiate in good faith to arrive at an alternative arrangement approximating the original business objective of the parties. The remaining terms and conditions of this Agreement will remain in effect

39. NO IMPLIED WAIVER. The failure of either party at any time to require performance by the other party of any provision of this Agreement will in no way affect the right to require such performance at any time thereafter, nor will the waiver of either party of a breach of any provision of this Agreement constitute a waiver of any succeeding breach of the same or any other provision.

40. <u>MISCELLANEOUS.</u> (a) This Agreement does not make either party the agent or legal representative of the other party. Neither party is authorized to create any obligation on behalf of the other party including, but not limited to, the obligation for payment of any service or warranty obligation hereunder; (b) The rights and remedies herein reserved to Company are cumulative and additional to any other rights and remedies provided at law or equity; (c) The official text of this Agreement is in the English language. If this Agreement is



translated into another language, the English text will govern any question with respect to interpretation; (d) The headings in this Agreement are for convenience of reference only and do not affect the meaning of this Agreement in any manner.

DEFINITIONS.

Capitalized terms have the meanings set forth in this Section, or in the Section in which they first appear in this Agreement

"Agreement" means these Allegion Terms and Conditions of Sale and Service, together with any applicable Country Supplement or Region Supplement provided by Company, and all of the documents referenced herein or therein.

"Affiliate" means any Person that directly or indirectly, through one or more intermediaries, controls, is controlled by, or is under common control with, the Company. The term "control" (including the terms "controlled by" and "under common control with") means the possession, directly or indirectly, of the power to direct or cause the direction of the management and policies of a Person, whether through the ownership of voting securities, by contract or otherwise.

"Business Day" means any day except Saturday, Sunday or any other day on which commercial banks located in the United States are authorized or required by Law to be closed for business.

"Company" means Schlage Lock Company, LLC or any subsidiary or affiliate thereof selling products that are part of the Allegion product portfolio. Schlage Lock Company and/or its subsidiary or affiliates will be severally but not jointly liable under the Agreement. Company Marks" refers to the Marks of Company

"Confidential Information" shall mean any and all information provided by either party to the other party pertaining to the disclosing party's business. Confidential Information shall include, but not be limited to, any bitting lists, formulae for products, manufacturing processes, production techniques, packaging processes, methods, research materials, ideas, marketing plans and related materials, guality standards, test results and data, apparatus, engineering drawings, contract documents, computer software, hardware, or firmware, business activities information such as financial information, reports, projections, books and records, customer and supplier information, and operations, customer and supplier lists and data, specifications, know how, and other Proprietary Information or Trade Secrets (as defined herein) that either party may furnish to the other party. Confidential Information shall not include information that: (a) is or becomes publicly known if such public knowledge or disclosure is not the result of any act or failure to act on the part of the receiving party; (b) is, at the time of disclosure, already known to the Receiving Party without utilizing the Confidential Information; (c) is information disclosed to the Receiving Party by a third party which is not to the Receiving Party's knowledge, after inquiry of the third party, under a duty of confidentiality to the Disclosing Party; or (d) is independently developed by the Receiving Party without the use of Confidential Information. The Receiving Party shall have the burden of proof as to prior knowledge and absence of breach. Confidential Information may be furnished in any tangible or intangible form including, but not limited to, writings, drawings, computer and other electronic media, logic diagrams, component specifications, graphs, prototypes, samples, or verbal communications and regardless of whether such information is marked or designated as "confidential." For the avoidance of doubt, all information, knowledge or data disclosed by Company to Customer, regardless of whether disclosed in written, tangible, oral, visual or other form, including, without limitation, sample products. equipment, software, or other objects or material, provided by Company to Customer, and all information, knowledge or data which was obtained by Customer from visits to Company's facilities, shall be considered "Confidential Information" under this Agreement. "Content" means all information (including without limitation any text, music, sound,

Web page or Website or in Marketing Materials.
"Customer" means the purchaser of Deliverables from Company.
"Deliverables" means the purchaser of Deliverables from Company.
"Deliverables" means any good or service or both purchased by Customer from Company under these General Terms and Conditions of Sale and Service.

"End Users" means the purchaser that (a) has acquired a Deliverable from Customer for (i) its own and its Affiliate's/Affiliates' internal use and not for resale, remarketing or distribution or (ii) incorporation into its own products and (b) is an individual or entity, other than any federal, state or local agency, office or division.

"IP" means all intellectual property and industrial property rights comprising or relating to/ of the following: (a) Patents; (b) Trademarks; (c) internet domain names, whether or not Trademarks, registered by any authorized private registrar or Governmental Authority, web Trademarks, registered by any authorized private registrar or Governmental Authority, web addresses, web pages, website and URLs; (d) works of authorship, expressions, design and design registrations, whether or not copyrightable, including copyrights and copyrightable works, software and firmware, application programming interfaces, architecture, files, records, schematics, data, data files, and databases and other specifications and documentation; (e) Trade Secrets; and (f) all other intellectual property and industrial property rights, and all rights, interests and protections that are associated with, equivalent or similar to, or required for the exercise of, any of the foregoing, however arising, in each case whether registered or unregistered and including all registrations and applications for, and renewals or extensions of, such rights or forms of protection pursuant to the Laws of any iurisdiction throushout in any nart of the world.

jurisdiction throughout in any part of the world.

"Marketing Materials" means all marketing brochures, buckslips, pamphlets, emails, text, call scripts or other material, whether in printed format, audio or audiovisual format, or in any other format, that contain any (i) Content relating to the Company Deliverables or (ii) Company Marks. "Marks" means collectively the domain names, trademarks, trade names, service marks,

trade dress, logos, and the like used or provided by either party for use in connection with this Agreement

Agreement. "Patents" means all patents (including all reissues, divisionals, provisionals, continuations and continuations-in-part, re-examinations, renewals, substitutions and extensions thereof). patent applications, and other patent rights and any other Governmental Authority-issued indicia of invention ownership (including inventor's certificates, petty patents and patent utility models).

"Person" means a person or entity. "Price Books" mean Company's current Price Book in effect for the applicable Deliverable being purchased by Customer.

"Trade Secrets" means and includes business or technical information of either party, including processes, formulas, devices, techniques, compilations and other material that a party attempts to maintain in secret and that derive commercial value for such party from not being generally known to the public or readily ascertainable through independent development or reverse engineering

Function & Option Guide Series 70, 79, 81, 90, 100, 410 & 450

Designation	Description	Available on these series				s		
Holder & S	top Functions	70	79	81	90	100	410	450
H suffix	HOLD OPEN & STOP — The hold open function may be turned on or off on all models except the 410's and 450's. The tension on the hold open is adjustable so that one can adjust the amount of force required to pull the door out of hold open on all except the 81 Series. All holders include the STOP function.	1	1	1	5	1	1	1
F suffix	FRICTION HOLD OPEN — Multi-point hold open mechanism. Tension on hold open is adjustable.				\checkmark	1	1	1
HP suffix	INTERNAL HOLD OPEN & STOP — The hold open mechanism is contained completely within the channel. The hold open is automatic and is not field selectable or adjustable.					1		
Stop Only	Functions							
S suffix	STOP-ONLY — A shock-absorbing spring stops the door.	1	1	1	1	1	1	1
SE suffix	STOP-ONLY with Single Point Hold-Open ELECTRONIC Closer — The shock-absorbing spring ground in the standard Stop-Only holders is replaced by an adjustable fixed stop block.				1	1	1	1
Options								
ADJ suffix	ADJUSTABLE JAMB BRACKET — This option provides for manual setting of the degree of opening, from 85 to 110 degrees. The standard jamb bracket is replaced by a 12 ^{°′} track.					1		
CJ suffix	CLOSER JAMB BRACKET — For use with LCN 5030 Closers. Specify Handing (LH or RH).					 Image: A start of the start of		
J suffix	ANGLE JAMB BRACKET — An angle jamb bracket is provided to convert standard unit to hinge side or flush transom mounting.	1	1	~	1			1
Door Thick		g - no ado						

Other thicknesses available, please specify when ordering - additional charge.

Overhead Holders and Stops - How to Order

Example:	70	2	н	-	US26D	-	J
Overhead series (70, 79, 81, 90, 10, 41, 45)							
Size (1, 2, 3, 4, 5, or 6)*							
Function (H, F, HP, S or SE) For description of fun	ctions, r	efer to chart above	.*				
Finish (US3, US4, US10, US10B, US26, US26D, US	32, US3	2D, 652, SP4, SP10,					
SP28, SP313, SPBLK)							
Option (ADJ, CJ, J, SHIM, SNB, SOC)*							

*Please refer to individual Overhead Series price book pages for availability of finish, size, function and options.



70 Series Heavy-Duty 79 Series Extra Heavy-Duty Surface Overhead Holders & Stops



ltem*	Description	US10, US26D	US3, US4, US10B, US26	SP4, SP10, SP313, SPBLK
702H	70 Series, Size 2, Hold-Open	\$184	\$196	\$174
703H	70 Series, Size 3, Hold-Open	184	196	174
704H	70 Series, Size 4, Hold-Open	184	196	174
705H	70 Series, Size 5, Hold-Open	184	196	174
706H	70 Series, Size 6, Hold-Open	184	196	174
702S	70 Series, Size 2, Stop-Only	184	196	174
703S	70 Series, Size 3, Stop-Only	184	196	174
704S	70 Series, Size 4, Stop-Only	184	196	174
705S	70 Series, Size 5, Stop-Only	184	196	174
706S	70 Series, Size 6, Stop-Only	184	196	174
792H	79 Series, Size 2, Hold-Open	515	521	384
793H	79 Series, Size 3, Hold-Open	515	521	384
794H	79 Series, Size 4, Hold-Open	515	521	384
795H	79 Series, Size 5, Hold-Open	515	521	384
796H	79 Series, Size 6, Hold-Open	515	521	384
792S	79 Series, Size 2, Stop-Only	515	521	384
793S	79 Series, Size 3, Stop-Only	515	521	384
794S	79 Series, Size 4, Stop-Only	515	521	384
795S	79 Series, Size 5, Stop-Only	515	521	384
796S	79 Series, Size 6, Stop-Only	515	521	384

*For help in determining the size, please see chart below.

Options and Acc	e size, please see chart below.	I	SP28.		
Item	Description	US32D	US10, US26D	US3, US4, US10B, US26	SP4, SP10, SP313, SPBLK
J suffix (70 series)*	Angle Jamb Bracket	-	\$47	\$47	\$47
J suffix (79 series)*	Angle Jamb Bracket	-	107	107	107
SNB-1 suffix (70)	Sex bolt (set) Doors up to 2" thick	-	29	29	29
SNB-2 suffix (70)	Sex bolt (set) Doors up to 3" thick	-	36	36	36
SNB-1 suffix (79)	Sex bolt (set) Doors up to 2" thick	-	58	58	58
SNB-2 suffix (79)	Sex bolt (set) Doors up to 3" thick	-	66	66	66
SOC suffix (70)	Pin-in-Socket Security Screws	\$28	-		-
SOC suffix (79)	Pin-in-Socket Security Screws	26	-	-	•
AJK 70*	70 Series Angle Jamb Bracket Kit	-	60	60	60
AJK 79*	79 Series Angle Jamb Bracket Kit	-	166	134	134
For Door thicknesses (Over 3"	-	77	77	77

* Note: Angle Jamb Brackets affix to Standard Jamb Brackets to allow for flush transom. Conversion Kits are sold separately in the Parts Price List.

Optional Finishes – RAL Powder-Coat Finish (For information on available colors, consult factory)

ltem	Description	List Add
1 - 10 Units	List Add to Stainless Steel (US32D) price	\$83
11 - 25 Units	List Add to Stainless Steel (US32D) price	58
26 or more Units	List Add to Stainless Steel (US32D) price	41

70 & 79 Series Sizing Chart – This chart illustrates the most common types of hinging & door opening sizes. For unusual door or hinge details, consult Glynn-Johnson's Technical Support.

Opening size with doors hung with:

Series & Size	Butts / Offset Pivots	Center Pivots
702 & 792	23-1/16~-27″	27-1/16″-33″
703 & 793	27-1/16″-33″	33-1/16″-39″
704 & 794	33-1/16″-39″	39-1/16″-45″
705 & 795	39-1/16″-45″	45-1/16″-51″
706 & 796	45-1/16~-54″	51-1/16″-59″



81 Series Heavy-Duty Surface Overhead Holders & Stops

(Formerly 80 Series)



HOL-NN

GLY

ltem*	Description	US32D	US4, US10,	US3,	653
item*	Description	05520	US10B	US32	652
813H	81 Series, Size 3, Hold-Open	\$281	\$320	\$334	\$238
814H	81 Series, Size 4, Hold-Open	281	320	334	238
815H	81 Series, Size 5, Hold-Open	281	320	334	238
816H	81 Series, Size 6, Hold-Open	281	320	334	238
813S	81 Series, Size 3, Stop-Only	245	282	296	206
814S	81 Series, Size 4, Stop-Only	245	282	296	206
815S	81 Series, Size 5, Stop-Only	245	282	296	206
816S	81 Series, Size 6, Stop-Only	245	282	296	206

* For help in determining size, please see chart below.

Options and Accessories

ltem*	Description	List Add All Finishes
J suffix	Angle Jamb Bracket	\$38
SHIM-1 suffix	1/4″ Shim for Blade Stop Mounting	20
SHIM-2 suffix	1/2" Shim for Blade Stop Mounting	27
SHIM-3 suffix	3/4" Shim for Blade Stop Mounting	40
SOC suffix	Pin-in-Socket Security Screws	22
AJK 81*	Angle Jamb Bracket Kit	47
SHK 81-1	1/4″ Shim Kit for Blade Stop Mounting	20
SHK 81-2	1/2" Shim Kit for Blade Stop Mounting	27
SHK 81-3	3/4″ Shim Kit for Blade Stop Mounting	40
For Door Thickness over	21/4″	71

* Note: Angle Jamb Brackets affix to Standard Jamb Brackets to allow for flush transom or hinge side mounting (stop-only models). Conversion Kits are sold separately in the Parts Price List.

81 Series Sizing Chart – This chart illustrates the most common types of hinging & door opening sizes. For unusual door or hinge details, consult Glynn-Johnson's Technical Support.

Opening size with doors hung with: Series & Size	Butts / Offset Pivots	Center Pivots
813	27-1/16"-33"	33-1/16"-39"
814	33-1/16"-39"	39-1/16"-45"
815	39-1/16"-45"	45-1/16"-51"
816	45-1/16"-54"	51-1/16"-59"



90 Series Heavy-Duty Surface Overhead Holders & Stons

90 Series Heavy-Dut Overhead Holders &							
ltem*	Description	US32D	US4, US10	US3, US32	US10B	652	SP28, SP4, SP10, SP313, SPBLK
902H	90 Series, Size 2, Hold-Open	\$276	\$291	\$320	\$308	\$203	\$171
903H	90 Series, Size 3, Hold-Open	276	291	320	308	203	171
904H	90 Series, Size 4, Hold-Open	276	291	320	308	203	171
905H	90 Series, Size 5, Hold-Open	276	291	320	308	203	171
906H	90 Series, Size 6, Hold-Open	276	291	320	308	203	171
902S	90 Series, Size 2, Stop-Only	276	291	320	308	203	171
903S	90 Series, Size 3, Stop-Only	276	291	320	308	203	171
904S	90 Series, Size 4, Stop-Only	276	291	320	308	203	171
905S	90 Series, Size 5, Stop-Only	276	291	320	308	203	171
9065	90 Series, Size 6, Stop-Only	276	291	320	308	203	171
902F	90 Series, Size 2, Friction Hold-Open	276	291	320	308	203	171
903F	90 Series, Size 3, Friction Hold-Open	276	291	320	308	203	171
904F	90 Series, Size 4, Friction Hold-Open	276	291	320	308	203	171
905F	90 Series, Size 5, Friction Hold-Open	276	291	320	308	203	171
906F	90 Series, Size 6, Friction Hold-Open	276	291	320	308	203	171

* For help in determining size, please see chart below.

Ontions and Accessories

)ptions and Acce	ssories	List Add
item*	Description	All Finishes
SE suffix	Stop-Only function for use with Single Point Hold-Open Electronic Closers	\$39
J suffix*	Angle Jamb Bracket	38
SHIM-1 suffix	1/4″ Shim for Blade Stop Mounting	25
SHIM-2 suffix	1/2" Shim for Blade Stop Mounting	33
SHIM-3 suffix	3/4" Shim for Blade Stop Mounting	50
SOC suffix	Pin-in-Socket Security Screws	22
AJK90*	Angle Jamb Bracket Kit	47
SHK 90-1	1/4″ Shim Kit for Blade Stop Mounting	25
SHK 90-2	1/2″ Shim Kit for Blade Stop Mounting	33
SHK 90-3	3/4″ Shim Kit for Blade Stop Mounting	50
For Door thickness over	21/4″	75

* Note: Angle Jamb Brackets affix to Standard Jamb Brackets to allow for flush transom or hinge side mounting. Conversion Kits are sold separately in the Parts Price List.

Optional Finishes – RAL Powder-Coat Finish (For information on available colors, consult factory)

ltem	Description	List Add
1 - 10 Units	List Add to Stainless Steel (US32D) price	\$83
11 - 25 Units	List Add to Stainless Steel (US32D) price	58
26 or more Units	List Add to Stainless Steel (US32D) price	41

90 Series Sizing Chart - This chart illustrates the most common types of hinging & door opening sizes. For unusual door or hinge details, consult Glynn-Johnson's Technical Support.

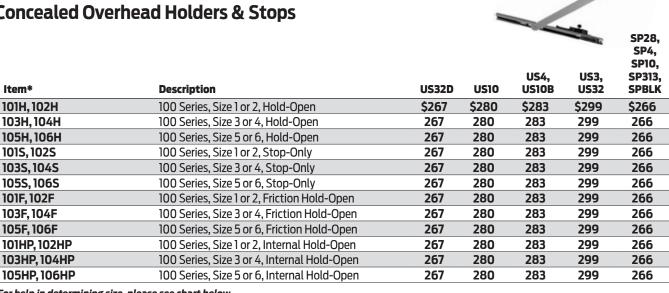
Opening size with doors hung with:

Series & Size	Butts / Offset Pivots	Center Pivots
902	23-1/16"-27"	27-1/16"-33"
903	27-1/16"-33"	33-1/16"-39"
904	33-1/16"-39"	39-1/16"-45"
905	39-1/16"-45"	45-1/16"-51"
906	45-1/16"-54"	51-1/16"-59"



GLYNN-JOHNS

100 Series Heavy-Duty Surface Concealed Overhead Holders & Stops



* For help in determining size, please see chart below.

				List Add		
Options and Accesso	Dries	US32D	US10	US4, US10B	US3, US32	SP28, SP4, SP10, SP313, SPBLK
SE suffix	Stop-Only function for use with Single Point Hold- Open Electronic Closers.	\$23	\$23	\$23	\$23	\$23
ADJ suffix	Adjustable Jamb Bracket Available on models 103-106 (Allows for field adjustment of Hold-Open 85-110 degrees)	54	54	54	54	46
CJ suffix	Special Jamb Bracket for use with LCN 5030 Closers. Specify Handing.	43	43	43	43	43
SOC suffix	Pin-in-Socket Security Screws	9.50	9.50	9.50	9.50	9.50
SOC suffix (ADJ)	Pin-in-Socket Security Screws	9.50	9.50	9.50	9.50	9.50

Conversion Kits sold separately See Parts section.

Optional Finishes – RAL Powder-Coat Finish (For information on available colors, consult factory).

ltem	Description	List Add
1 - 10 Units	List Add to Stainless Steel (US32D) price	\$85
11 - 25 Units	List Add to Stainless Steel (US32D) price	58
26 or more Units	List Add to Stainless Steel (US32D) price	41

100 Series Sizing Chart – This chart illustrates the most common types of hinging & door opening sizes. For unusual door or hinge details, consult Glynn-Johnson's Technical Support.

Opening size with doors hung with:		
Series & Size	Butts / Offset Pivots	Center Pivots
101	18"-23"	Not Available
102	23-1/16"-27"	Not Available
103	27-1/16"-33"	33-1/16"-39"
104	33-1/16"-39"	39-1/16"-45"
105	39-1/16"-45"	45-1/16"-51"
106	45-1/16"-54"	51-1/16"-59"



410 Series Medium-Duty Concealed Overhead Holders & Stops

ltem*	Description	US32D	US4, US10	US3, US32	US10B	652	SP28, SP4, SP10, SP313, SPBLK
411H	410 Series, Size 1, Hold-Open	\$100	\$110	\$118	\$111	\$84	\$77
412H	410 Series, Size 2, Hold-Open	100	110	118	111	84	77
413H	410 Series, Size 3, Hold-Open	100	110	118	111	84	77
414H	410 Series, Size 4, Hold-Open	100	110	118	111	84	77
415H	410 Series, Size 5, Hold-Open	100	110	118	111	84	77
411S	410 Series, Size 1, Stop-Only	100	110	118	111	84	77
412S	410 Series, Size 2, Stop-Only	100	110	118	111	84	77
4135	410 Series, Size 3, Stop-Only	100	110	118	111	84	77
414S	410 Series, Size 4, Stop-Only	100	110	118	111	84	77
415S	410 Series, Size 5, Stop-Only	100	110	118	111	84	77
411F	410 Series, Size 1, Friction Hold-Open	100	110	118	111	84	77
412F	410 Series, Size 2, Friction Hold-Open	100	110	118	111	84	77
413F	410 Series, Size 3, Friction Hold-Open	100	110	118	111	84	77
414F	410 Series, Size 4, Friction Hold-Open	100	110	118	111	84	77
415F	410 Series, Size 5, Friction Hold-Open	100	110	118	111	84	77

* For help in determining size, please see chart below.

Options and Accessories

Options and Accessories		List Add
Item	Description	All Finishes
SE suffix	Stop-Only function for use with Single Point Hold-Open Electronic Closers	\$19
SOC suffix	Pin-in-Socket Security Screws	14.50

Conversion Kits sold separately See Parts section.

Optional Finishes - RAL Powder-Coat Finish (For information on available colors, consult factory)

ltem	Description	List Add
1 - 10 Units	List Add to Stainless Steel (US32D) price	\$83
11 - 25 Units	List Add to Stainless Steel (US32D) price	58
26 or more Units	List Add to Stainless Steel (US32D) price	41

410 Series Sizing Chart – This chart illustrates the most common types of hinging & door opening sizes. For unusual door or hinge details, consult Glynn-Johnson's Technical Support.

Series & Size	Butts / Offset Pivots	Center Pivots
411	18"-23"	Not Available
412	23-1/16"-27"	Not Available
413	27-1/16"-33"	33-1/16"-39"
414	33-1/16"-39"	39-1/16"-45"
415	39-1/16"-45"	45-1/16"-51"



450 Series Medium-Duty Surface Overhead Holders & Stons

Item*	Description	US32D	US4, US10	US3, US32	US10B	652	SP28, SP4, SP10, SP313, SPBLK
451H	450 Series, Size 1, Hold-Open	\$123	\$132	\$149	\$136	\$94	\$81
452H	450 Series, Size 2, Hold-Open	123	132	149	136	94	81
453H	450 Series, Size 3, Hold-Open	123	132	149	136	94	81
454H	450 Series, Size 4, Hold-Open	123	132	149	136	94	81
455H	450 Series, Size 5, Hold-Open	123	132	149	136	94	81
451S	450 Series, Size 1, Stop-Only	123	132	149	136	94	81
452S	450 Series, Size 2, Stop-Only	123	132	149	136	94	81
453S	450 Series, Size 3, Stop-Only	123	132	149	136	94	81
454S	450 Series, Size 4, Stop-Only	123	132	149	136	94	81
455S	450 Series, Size 5, Stop-Only	123	132	149	136	94	81
451F	450 Series, Size 1, Friction Hold-Open	123	132	149	136	94	81
452F	450 Series, Size 2, Friction Hold-Open	123	132	149	136	94	81
453F	450 Series, Size 3, Friction Hold-Open	123	132	149	136	94	81
454F	450 Series, Size 4, Friction Hold-Open	123	132	149	136	94	81
455F	450 Series, Size 5, Friction Hold-Open	123	132	149	136	94	81

* For help in determining size, please see chart below.

Options and Accessories

14

ptions and Accessories Item	Description	List Add All Finishes
SE suffix	Stop-Only function for use with Single Point Hold-Open Electronic Closers	\$19
J suffix*	Angle Jamb Bracket	34
SHIM-1 suffix	3/16″ Shim Kit for Blade Stop Mounting	14
SHIM-2 suffix	3/8″ Shim Kit for Blade Stop Mounting	24
SHIM-3 suffix	9/16″ Shim Kit for Blade Stop Mounting	31
SOC suffix	Pin-in-Socket Security Screws	22
1-3/8" Dr Thickness	Mounting Package for 1-3/8″ Door	33
2-1/4″ Dr Thickness	Mounting Package for up to 2-1/4″ Door	19
For Door Thickness over 21/4"		77
AJK 450*	450 Series Angle Jamb Bracket Kit	42
SHK 450-1	3/16″ Shim Kit for Blade Stop Mounting	14.50
SHK 450-2	3/8" Shim Kit for Blade Stop Mounting	24
SHK 450-3	9/16″ Shim Kit for Blade Stop Mounting	31

* Note: Angle Jamb Brackets affix to Standard Jamb Brackets to allow for flush transom or hinge side mounting. Conversion Kits sold separately See Parts section.

Optional Finishes - RAL Powder-Coat Finish (For information on available colors, consult factory)

Item	Description	List Add
1 - 10 Units	List Add to Stainless Steel (US32D) price	\$83
11 - 25 Units	List Add to Stainless Steel (US32D) price	58
26 or more Units	List Add to Stainless Steel (US32D) price	41

450 Series Sizing Chart – This chart illustrates the most common types of hinging & door opening sizes. For unusual door or hinge details, consult Glynn-Johnson's Technical Support.

Series & Size	Butts / Offset Pivots	Center Pivots
451	18″-23″	23-1/16″-27″
452	23-1/16″-27″	27-1/16~-33~
453	27-1/16″-33″	33-1/16″-39″
454	33-1/16″-39″	39-1/16″-45″
455	39-1/16″-45″	45-1/16 -51 -
		Prices subject to change without notice.

GLYNN-JOHNSON



Sensaguard

280 Series Sensaguard Stand Alone Holder/Release Smoke Detector



ltem	Description	US28	313AN
280	Sensaguard Stand Alone Holder/Release Smoke Detector	\$803	\$834
	 Battery Operated Hold-Open/Release 		
	Built-in Smoke Detector		
	 Non-Handed Mounts on Push or Pull Side of Door 		
	Fits Doors 30 ["] and Larger		

Options

ltem	Description	All Finishes
SOC suffix	Pin-in-Socket Security Screws	\$21



Push/Pull Latches

GLYNN-JOHNSON

HL6 Push/Pull Latch and PL7 and PL8 Privacy Function Push/Pull Latch



ltem*	Description	US26D	US32D	US26	US32	US4, US10	US3, US10B
HL6-2	Push/Pull Latch - 2-3/4″ Backset	\$308	\$356	\$382	\$378	\$365	\$390
HL6-3	Push/Pull Latch - 3-3/4" Backset	308	356	382	378	365	390
HL6-5	Push/Pull Latch - 5" Backset	308	356	382	378	365	390
PL7-2	Push Side Thumbturn - 2-3/4" Backset	401	459	481	490	473	492
PL7-3	Push Side Thumbturn - 3-3/4" Backset	401	459	481	490	473	492
PL7-5	Push Side Thumbturn - 5″ Backset	401	459	481	490	473	492
PL8-2	Pull Side Thumbturn - 2-3/4" Backset	401	459	481	490	473	492
PL8-3	Pull Side Thumbturn - 3-3/4″ Backset	401	459	481	490	473	492
PL8-5	Pull Side Thumbturn - 5″ Backset	401	459	481	490	473	492

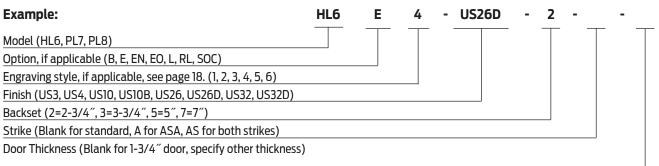
Options

item	Description	List Add
7" suffix	7" Backset	\$44
A suffix	ASA Strike, ANSI 115.1 (1-1/4" x 4-7/8"), when ordered with latch	N/C
AS suffix	Both Standard & ASA Strikes	26
B suffix	Brass base material on US26D	48
E suffix	Engraved Push and Pull. (See page 18 for ordering guide)	48
EN suffix	Pull Only Latch	List Deduct 58
EO suffix	Push Only Latch	List Deduct 58
L suffix	Lead Lining	88
RL suffix	Roller Latch Conversion	42
SOC suffix	Pin-in-Socket Security Screws	26
Standard HL6 with Do	oor Thickness over 1 3/4" (Without Special Strike)	76
PL7 or PL8 with Door	Thickness over 1 3/4"	N/A

Optional Finishes – RAL Powder-Coat Finish (For information on available colors, consult factory).

Item	Description	List Add
1 - 10 Units	List Add to Stainless Steel (US32D) price	\$80
11 - 25 Units	List Add to Stainless Steel (US32D) price	58
26 or more Units	List Add to Stainless Steel (US32D) price	40
Anti-Microbial Coating is available for the HL and PL Series in US26D and US32D finishes. Specify US26D-AM or US32D-AM when ordering.		26

Push/Pull Latches - How to Order



GLYNN-JOHNSON

16



Push/Pull Latches

Push/Pull Mortise Lock Combination

- Schlage L-Series Lock Included.
- Cylinders are not included and are not available through Glynn-Johnson
- On functions with cylinders, handles must be mounted in down position on key side or horizontally on both sides.
- On functions with thumbturns, handles must be mounted in the horizontal position.
- All units 2-3/4" backset
- ASA strike furnished with all units.

 ASA strike furnished with all units. 		11626	The second s		
Description	US26D	US20, US10B, US3	US4, US10	US32D	
Passage Function	\$851	\$889	\$889	\$889	
Privacy Function	889	929	929	929	
Office/Inner Entry Function	889	929	929	929	
Apartment Entrance Function	851	889	889	889	
Classroom Function	851	889	889	889	
Storeroom Function	851	889	889	889	
Institution Function	851	889	889	889	
Entrance Function	889	929	929	929	
Dormitory Exit Function	889	929	929	929	
Closet/Storeroom Function	889	929	929	929	
Store/Utility Function	889	929	929	929	
Dorm Bedroom Function	889	929	929	929	
Hotel Lock Function	889	929	929	929	
Hotel Lock Function	889	929	929	929	
Less Mortise Lock	365	400	400	400	
with 9082EL/EU solid spindle.					
	Passage Function Privacy Function Office/Inner Entry Function Apartment Entrance Function Classroom Function Storeroom Function Institution Function Entrance Function Dormitory Exit Function Closet/Storeroom Function Store/Utility Function Dorm Bedroom Function Hotel Lock Function Less Mortise Lock	Passage Function\$851Privacy Function889Office/Inner Entry Function889Apartment Entrance Function851Classroom Function851Storeroom Function851Institution Function851Entrance Function889Dormitory Exit Function889Closet/Storeroom Function889Store/Utility Function889Dorm Bedroom Function889Hotel Lock Function889Hotel Lock Function889Less Mortise Lock365	Passage Function\$851\$889Privacy Function889929Office/Inner Entry Function889929Apartment Entrance Function851889Classroom Function851889Storeroom Function851889Institution Function851889Entrance Function851889Closet/Storeroom Function889929Dormitory Exit Function889929Store/Utility Function889929Dorm Bedroom Function889929Hotel Lock Function889929Hotel Lock Function889929Less Mortise Lock365400	Description US26D US10B, US3 US4, US10 Passage Function \$851 \$889 \$889 Privacy Function 889 929 929 Office/Inner Entry Function 889 929 929 Apartment Entrance Function 851 889 889 Classroom Function 851 889 889 Storeroom Function 851 889 889 Institution Function 851 889 889 Entrance Function 851 889 889 Dormitory Exit Function 889 929 929 Dormitory Exit Function 889 929 929 Store/Utility Function 889 929 929 Dorm Bedroom Function 889 929 929 Hotel Lock Function 889 929 929 Hotel Lock Function 889 929 929 Hotel Lock Function 889 929 929 Less Mortise Lock 365 400 400	

*Thumbturn functions

Options

ltem	Description	List Add
Lsuffix	Lead Lining	\$246
E suffix	Engraved Push and Pull. (See page 18 for ordering guide)	48
B suffix	Brass base material on US26D	48
SOC suffix	Pin-in-Socket Security Screws	26
EO suffix	Push Side Only Latch	List Deduct 135
EN suffix	Pull Side Only Latch	List Deduct 135
BT suffix	Bent Tab for Mortise Lock Strike	56
EL/EU suffix	Electric Locking or Unlocking for 9080 only	578
EL/EU suffix	Electric Locking or Unlocking for 9082 only	644
RX suffix	9080EL/EU or 9082EL/EU	244

Optional Finishes – RAL Powder-Coat Finish (For information on available colors, consult factory)

Item	Description	List Add
1 - 10 Units	List Add to Stainless Steel (US32D) price	\$83
11 - 25 Units	List Add to Stainless Steel (US32D) price	58
26 or more Units	List Add to Stainless Steel (US32D) price	4]
Anti-Microbial Coating is available for the HL and PL-series in US26D and US32D finishes. Specify US26D-AM or US32D-AM when ordering.		26

Push/Pull Latches - How to Order

Example:	HL6	Е	2	- 9	070	- L	JS26D	
Model (HL6)						_		
Option, if applicable (B, E, EN, EO, L, SOC)								
Engraving style, if applicable, see page 18. (1, 2, 3, 4, 5, 6)								
Lock Function (Functions listed above or 9000RK for conversion	ion kit)							
Finish (US3, US4, US10, US10B, US26, US26D, US32D)					_			
Door Thickness (Blank for 1-3/4" door, specify other thickness)							



Push/Pull Latches

Engraving Guide

Mounting Position	To Order, Specify
Push Up, Pull Down • Any backset • Non-handed • No PL7 or PL8	El
Push Up, Pull Up • Any Backset • Non-handed	E2
Horizontal Engraving Any Backset RH No PL7 or PL8 	E3
Horizontal Engraving Any Backset LH No PL7 or PL8 	E4
Push Down, Pull Up • Any Backset • Non-Handed • No PL7 or PL8	E5
Push Down, Pull Down • Any Backset • Non-handed	E6
 Horizontal Engraving 7" Backset only RH No Mortise Lock No PL7 or PL8 	E4
Horizontal Engraving 7" Backset only LH No Mortise Lock No PL7 or PL8 	E3

18 GLYNN-JOHNSON

Price Book 1 Effective March 3, 2014 · Rev. 3/14

HOW TO USE THIS PARTS PRICE LIST

To find a part number and its list price:

- First, **start with the product** where the part is used.
- Next, **scan the descriptions** shown below the product.
- Once you find the description, **determine the finish**, if applicable.
- From there, note the part number to use when ordering. If directed, refer to the HOW TO ORDER guide used to order most arm assemblies, channel assemblies, and handle assemblies.

If you are unable to find a part, or if you already know the part number but do not know where it is being used and you need its list price, please contact Glynn-Johnson Customer Service using the information provided on the inside front cover.



70 Series

GLYNN-JOHNSON

70 Series

Description	Finish	Part No.	List Price Each
70 Door Bracket & Pin	US3	OHPART.10001	\$64.00
70 Door Bracket & Pin	US4	OHPART.10002	64.00
70 Door Bracket & Pin	US10	OHPART.10003	54.00
70 Door Bracket & Pin	US10B	OHPART.10004	64.00
70 Door Bracket & Pin	US26	OHPART.10005	64.00
70 Door Bracket & Pin	US26D	OHPART.10006	47.00
70 Door Bracket & Pin	SP4	OHPART.10007	32.00
70 Door Bracket & Pin	SP10	OHPART.10008	32.00
70 Door Bracket & Pin	SP313	OHPART.10009	32.00
70 Door Bracket & Pin	SP28	OHPART.10010	32.00
70 Door Bracket & Pin	SPBLK	OHPART.10011	32.00
70 Jamb Bracket	US3	OHPART.10012	95.00
70 Jamb Bracket	US4	OHPART.10013	95.00
70 Jamb Bracket	US10	OHPART.10014	88.00
70 Jamb Bracket	USIOB	OHPART.10015	95.00
70 Jamb Bracket	US26	OHPART.10016	95.00
70 Jamb Bracket	US26D	OHPART.10017	88.00
70 Jamb Bracket	SP4	OHPART.10018	84.00
70 Jamb Bracket	SP10	OHPART.10019	84.00
70 Jamb Bracket	SP313	OHPART.10020	84.00
70 Jamb Bracket	SP28	OHPART.10021	84.00
70 Jamb Bracket	SPBLK	OHPART.10022	84.00
70 Hook Assembly - Hold Open Conversion	US3	OHPART.10022	45.00
70 Hook Assembly - Hold Open Conversion	035 US4	OHPART.10024	45.00
70 Hook Assembly - Hold Open Conversion	US10	OHPART.10024	45.00
70 Hook Assembly - Hold Open Conversion	US10B	OHPART.10025	45.00
70 Hook Assembly - Hold Open Conversion	US26	OHPART.10020	45.00
70 Hook Assembly - Hold Open Conversion	US26D	OHPART.10027 OHPART.10028	45.00
70 Hook Assembly - Hold Open Conversion		OHPART.10028	45.00
70 Hook Assembly - Hold Open Conversion	SP10	OHPART.10029	45.00
70 Hook Assembly - Hold Open Conversion	SP313	OHPART.10030	45.00
70 Hook Assembly - Hold Open Conversion	SP28	OHPART.10031	45.00
70 Hook Assembly - Hold Open Conversion	SPBLK	OHPART.10033	45.00
70 Stop Washer - Stop Only Conversion	-	OHPART.10034	9.00
70 Shock Spring	-	OHPART.10035	6.50
70 Roll Pin (Pkg of 10)	-	OHPART.10036	6.50
70 Adjustment Nut (Pkg of 10)	-	OHPART.10037	9.00
70 Mounting Pkg	US3,US4,SP4	OHPART.10038	25.00
70 Mounting Pkg	US10,SP10	OHPART.10039	25.00
70 Mounting Pkg	US10B,SP313	OHPART.10040	25.00
70 Mounting Pkg	US26,US26D,SP28	OHPART.10041	25.00
70 Mounting Pkg	SPBLK	OHPART.10042	25.00
70 Security Mounting Pkg	-	OHPART.10043	28.00
70 Mounting Pkg - 21/4" Door	US3,US4,SP4	OHPART.10044	25.00
70 Mounting Pkg - 2 1/4" Door	US10,SP10	OHPART.10045	25.00
70 Mounting Pkg - 2 1/4" Door	US10B,SP313	OHPART.10046	25.00
70 Mounting Pkg - 2 1/4" Door	US26,US26D,SP28	OHPART.10047	25.00
70 Mounting Pkg - 2 1/4" Door	SPBLK	OHPART.10048	25.00
70/79/81/90 Angle Screw Pkg	US3,US4,SP4	OHPART.10049	9.00
70/79/81/90 Angle Screw Pkg	US10,SP10	OHPART.10050	9.00
70/79/81/90 Angle Screw Pkg	US10B,SP313	OHPART.10051	9.00
70/79/81/90 Angle Screw Pkg	US26,US26D,SP28	OHPART.10052	9.00
70/79/81/90 Angle Screw Pkg	SPBLK	OHPART.10053	9.00



70 and 79 Series

70 Series (continued)

Description	Finish	Part No.	List Price Each
70 Sex Bolt Pkg, Up to 2" Door (Set of 3)	US3,US4	OHPART.10054	\$29.00
70 Sex Bolt Pkg, Up to 2" Door (Set of 3)	US10,SP10	OHPART.10055	29.00
70 Sex Bolt Pkg, Up to 2" Door (Set of 3)	US10B,SP313	OHPART.10056	29.00
70 Sex Bolt Pkg, Up to 2" Door (Set of 3)	US26,US26D	OHPART.10057	29.00
70 Sex Bolt Pkg, Up to 2" Door (Set of 3)	SP4	OHPART.10058	29.00
70 Sex Bolt Pkg, Up to 2" Door (Set of 3)	SP28	OHPART.10059	29.00
70 Sex Bolt Pkg, Up to 2" Door (Set of 3)	SPBLK	OHPART.10060	29.00
70 Sex Bolt Pkg, 2" to 3" Door (Set of 3)	US3,US4	OHPART.10061	36.50
70 Sex Bolt Pkg, 2" to 3" Door (Set of 3)	US10,SP10	OHPART.10062	36.50
70 Sex Bolt Pkg, 2" to 3" Door (Set of 3)	US10B,SP313	OHPART.10063	36.50
70 Sex Bolt Pkg, 2" to 3" Door (Set of 3)	US26,US26D	OHPART.10064	36.50
70 Sex Bolt Pkg, 2" to 3" Door (Set of 3)	SP4	OHPART.10065	36.50
70 Sex Bolt Pkg, 2" to 3" Door (Set of 3)	SP28	OHPART.10066	36.50
70 Sex Bolt Pkg, 2" to 3" Door (Set of 3)	SPBLK	OHPART.10067	36.50

79 Series

79 Door Bracket & Pin	US3	OHPART.10101	\$96.00
79 Door Bracket & Pin	US4	OHPART.10102	96.00
79 Door Bracket & Pin	USIO	OHPART.10103	88.00
79 Door Bracket & Pin	US10B	OHPART.10104	96.00
79 Door Bracket & Pin	US26	OHPART.10105	96.00
79 Door Bracket & Pin	US26D	OHPART.10106	88.00
79 Door Bracket & Pin	SP4	OHPART.10107	55.00
79 Door Bracket & Pin	SP10	OHPART.10108	55.00
79 Door Bracket & Pin	SP313	OHPART.10109	55.00
79 Door Bracket & Pin	SP28	OHPART.10110	55.00
79 Door Bracket & Pin	SPBLK	OHPART.10111	55.00
79 Jamb Bracket	US3	OHPART.10112	295.00
79 Jamb Bracket	US4	OHPART.10113	295.00
79 Jamb Bracket	US10	OHPART.10114	220.00
79 Jamb Bracket	US10B	OHPART.10115	295.00
79 Jamb Bracket	US26	OHPART.10116	295.00
79 Jamb Bracket	US26D	OHPART.10117	220.00
79 Jamb Bracket	SP4	OHPART.10118	169.00
79 Jamb Bracket	SP10	OHPART.10119	169.00
79 Jamb Bracket	SP313	OHPART.10120	169.00
79 Jamb Bracket	SP28	OHPART.10121	169.00
79 Jamb Bracket	SPBLK	OHPART.10122	169.00
79 Hook Assembly - Hold Open Conversion	US3	OHPART.10123	79.00
79 Hook Assembly - Hold Open Conversion	US4	OHPART.10124	79.00
79 Hook Assembly - Hold Open Conversion	US10	OHPART.10125	79.00
79 Hook Assembly - Hold Open Conversion	US10B	OHPART.10126	79.00
79 Hook Assembly - Hold Open Conversion	US26	OHPART.10127	79.00
79 Hook Assembly - Hold Open Conversion	US26D	OHPART.10128	79.00
79 Hook Assembly - Hold Open Conversion	SP4	OHPART.10129	79.00
79 Hook Assembly - Hold Open Conversion	SP10	OHPART.10130	79.00
79 Hook Assembly - Hold Open Conversion	SP313	OHPART.10131	79.00
79 Hook Assembly - Hold Open Conversion	SP28	OHPART.10132	79.00
79 Hook Assembly - Hold Open Conversion	SPBLK	OHPART.10133	79.00



79 Series (continued)

Description	Finish	Part No.	List Price Each
79 Stop Washer - Stop Only Conversion	-	OHPART.10134	\$8.50
79 Shock Spring	-	OHPART.10135	8.50
79 Roll Pin (Pkg of 10)	-	OHPART.10136	8.50
79 Adjustment Nut (Pkg of 10)	-	OHPART.10137	19.00
79 Mounting Pkg	US3,US4,SP4	OHPART.10138	35.00
79 Mounting Pkg	US10,SP10	OHPART.10139	35.00
79 Mounting Pkg	US10B,SP313	OHPART.10140	35.00
79 Mounting Pkg	US26,US26D,SP28	OHPART.10141	35.00
79 Mounting Pkg	SPBLK	OHPART.10142	35.00
79 Security Mounting Pkg	-	OHPART.10143	26.00
70/79/81/90 Angle Screw Pkg	US3,US4,SP4	OHPART.10049	9.00
70/79/81/90 Angle Screw Pkg	US10,SP10	OHPART.10050	9.00
70/79/81/90 Angle Screw Pkg	US10B,SP313	OHPART.10051	9.00
70/79/81/90 Angle Screw Pkg	US26,US26D,SP28	OHPART.10052	9.00
70/79/81/90 Angle Screw Pkg	SPBLK	OHPART.10053	9.00
79 Sex Bolt Pkg, Up to 2" Door (Set of 4)	US3,US4	OHPART.10144	58.00
79 Sex Bolt Pkg, Up to 2" Door (Set of 4)	US10,SP10	OHPART.10145	58.00
79 Sex Bolt Pkg, Up to 2" Door (Set of 4)	US10B,SP313	OHPART.10146	58.00
79 Sex Bolt Pkg, Up to 2" Door (Set of 4)	US26,US26D	OHPART.10147	58.00
79 Sex Bolt Pkg, Up to 2" Door (Set of 4)	SP4	OHPART.10148	58.00
79 Sex Bolt Pkg, Up to 2" Door (Set of 4)	SP28	OHPART.10149	58.00
79 Sex Bolt Pkg, Up to 2" Door (Set of 4)	SPBLK	OHPART.10150	58.00
79 Sex Bolt Pkg, 2" to 3" Door (Set of 4)	US3,US4	OHPART.10151	68.50
79 Sex Bolt Pkg, 2" to 3" Door (Set of 4)	US10,SP10	OHPART.10152	68.50
79 Sex Bolt Pkg, 2" to 3" Door (Set of 4)	US10B,SP313	OHPART.10153	68.50
79 Sex Bolt Pkg, 2" to 3" Door (Set of 4)	US26,US26D	OHPART.10154	68.50
79 Sex Bolt Pkg, 2" to 3" Door (Set of 4)	SP4	OHPART.10155	68.50
79 Sex Bolt Pkg, 2" to 3" Door (Set of 4)	SP28	OHPART.10156	68.50
79 Sex Bolt Pkg, 2" to 3" Door (Set of 4)	SPBLK	OHPART.10157	68.50

80 and 81 Series

80/81 Handle, Spring & Plunger Pkg	US3	OHPART.10201	\$64.00
80/81 Handle, Spring & Plunger Pkg	US4	OHPART.10202	59.00
80/81 Handle, Spring & Plunger Pkg	US10	OHPART.10203	59.00
80/81 Handle, Spring & Plunger Pkg	US10B	OHPART.10204	59.00
80/81 Handle, Spring & Plunger Pkg	US32	OHPART.10205	64.00
80/81 Handle, Spring & Plunger Pkg	US32D,652	OHPART.10206	55.00
80/81 Handle, Spring & Plunger Pkg	SP4	OHPART.10207	45.00
80/81 Handle, Spring & Plunger Pkg	SP10	OHPART.10208	45.00
80/81 Handle, Spring & Plunger Pkg	SP313	OHPART.10209	45.00
80/81 Handle, Spring & Plunger Pkg	SP28	OHPART.10210	45.00
80/81 Handle, Spring & Plunger Pkg	SPBLK	OHPART.10211	45.00
80/81 Handle	US3	OHPART.10212	59.00
80/81 Handle	US4	OHPART.10213	55.00
80/81 Handle	US10	OHPART.10214	55.00
80/81 Handle	US10B	OHPART.10215	55.00
80/81 Handle	US26	OHPART.10216	59.00
80/81 Handle	US26D,652	OHPART.10217	47.00
80/81 Handle	SP4	OHPART.10218	37.00
80/81 Handle	SP10	OHPART.10219	37.00
80/81 Handle	SP313	OHPART.10220	37.00
80/81 Handle	SP28	OHPART.10221	37.00
80/81 Handle	SPBLK	OHPART.10222	37.00



80 and 81 Series (continued)

80/81 Plunger - OHPART.10223 \$8.50 80/81 Plunger Spring - OHPART.10224 6.50 81 Channel US3 OHPART.10244 65.00 81 Channel US4 OHPART.10245 59.00 81 Channel US10 OHPART.10245 59.00 81 Channel US108 OHPART.10246 59.00 81 Channel US32 OHPART.10246 65.00 81 Channel US32D OHPART.10249 45.00 81 Channel US32D OHPART.10226 29.00 81 Channel US32D OHPART.10226 19.00 81 Channel US3LUS4,SP4 OHPART.10226 31.00 80 Mounting Pkg, 13/4" Door US10S.P10 OHPART.10227 8.50 80 Mounting Pkg, 13/4" Door US3LUS4,SP4 OHPART.10228 31.00 80 Mounting Pkg, 13/4" Door US3LUS4,SP4 OHPART.10229 31.00 80 Hounting Pkg, 13/4" Door US10S.P10 OHPART.10230 31.00 80 Hounting Pkg, 13/4" Door US10S.P10 OHPART.10233 <th>Description</th> <th>Finish</th> <th>Part No.</th> <th>List Price Each</th>	Description	Finish	Part No.	List Price Each
B1 Channel US3 OHPART:10244 65.00 B1 Channel US4 OHPART:10245 59.00 B1 Channel US10 OHPART:10245 59.00 B1 Channel US10B OHPART:10247 59.00 B1 Channel US32 OHPART:10248 65.00 B1 Channel US32D OHPART:10249 45.00 B1 Channel US32D OHPART:10250 29.00 B1 Channel US32D OHPART:10256 19.00 B1 Channel 052 OHPART:10257 8.50 B0 Mounting Pkg, 13/4" Door US3US4,SP14 OHPART:10226 31.00 B0 Mounting Pkg, 13/4" Door US3US4,SP14 OHPART:10228 31.00 B0 Mounting Pkg, 13/4" Door US3US4,SP4 OHPART:10230 31.00 B0HD Mounting Pkg, 13/4" Door US10,SP10 OHPART:10231 46.00 B0HD Mounting Pkg, 13/4" Door US3US4,SP4 OHPART:10233 46.00 B0HD Mounting Pkg, 13/4" Door US10,SP10 OHPART:10234 46.00 B0HD Mounting Pkg, 13/4" Door US	80/81 Plunger	-	OHPART.10223	\$8.50
81 Channel US4 OHPART.10245 59.00 81 Channel US10 OHPART.10246 59.00 81 Channel US10B OHPART.10247 59.00 81 Channel US32 OHPART.10248 65.00 81 Channel US32 OHPART.10249 45.00 81 Channel US32D OHPART.10250 29.00 81 Orbannel US32D OHPART.10257 8.50 81 Shock Spring - OHPART.10226 31.00 80 Mounting Pkg, 13/4" Door US30_SP10 OHPART.10227 31.00 80 Mounting Pkg, 13/4" Door US32_US32D,652_SP28 OHPART.10229 31.00 80 Mounting Pkg, 13/4" Door US3_US4_SP4 OHPART.10230 31.00 80 HD Mounting Pkg, 13/4" Door US3_US32D,652_SP28 OHPART.10231 46.00 80HD Mounting Pkg, 13/4" Door US108_SP313 OHPART.10234 46.00 80HD Mounting Pkg, 13/4" Door US108_SP313 OHPART.10234 46.00 80HD Mounting Pkg, 13/4" Door US108_SP313 OHPART.10234 46.00 <td< td=""><td>80/81 Plunger Spring</td><td>-</td><td>OHPART.10224</td><td>6.50</td></td<>	80/81 Plunger Spring	-	OHPART.10224	6.50
BI Channel USI0 OHPART.10246 59.00 81 Channel USI0B OHPART.10247 59.00 81 Channel US32 OHPART.10248 65.00 81 Channel US32D OHPART.10249 45.00 81 Channel US32D OHPART.10250 29.00 81 Channel G52 OHPART.10250 29.00 81 Channel US3JUS4,SP4 OHPART.10250 29.00 81 Shock Spring - OHPART.10250 29.00 80 Mounting Pkg,13/4" Door US3,US4,SP4 OHPART.10226 31.00 80 Mounting Pkg,13/4" Door US10B,SP313 OHPART.10228 31.00 80 Mounting Pkg,13/4" Door US3,US4,SP4 OHPART.10230 31.00 80 Mounting Pkg,13/4" Door US3,US4,SP4 OHPART.10231 46.00 80HD Mounting Pkg,13/4" Door US3,US4,SP4 OHPART.10233 46.00 80HD Mounting Pkg,13/4" Door US3,US4,SP4 OHPART.10234 46.00 80HD Mounting Pkg,13/4" Door US3,US4,SP4 OHPART.10235 46.00 80HD Mounting P	81 Channel	US3	OHPART.10244	65.00
81 Channel US10B OHPART.10247 59.00 81 Channel US32 OHPART.10248 65.00 81 Channel US32D OHPART.10249 45.00 81 Channel 052 OHPART.10250 29.00 81 Channel 652 OHPART.10256 19.00 81 Shock Spring - OHPART.10256 19.00 81 Shock Spring - OHPART.10226 31.00 80 Mounting Pkg, 13/4" Door US10,SP10 OHPART.10226 31.00 80 Mounting Pkg, 13/4" Door US10,SP10 OHPART.10228 31.00 80 Mounting Pkg, 13/4" Door US32,US32D,652,SP28 OHPART.10230 31.00 80 HD Mounting Pkg, 13/4" Door US10,SP10 OHPART.10231 46.00 80 HD Mounting Pkg, 13/4" Door US10,SP10 OHPART.10233 46.00 80 HD Mounting Pkg, 13/4" Door US10,SP10 OHPART.10234 46.00 80 HD Mounting Pkg, 13/4" Door US10,SP10 OHPART.10235 46.00 80 HD Mounting Pkg, 13/4" Door US10,SP13 OHPART.10235 46.00 8	81 Channel	US4	OHPART.10245	59.00
81 Channel US32 OHPART.10248 65.00 81 Channel US32D OHPART.10249 45.00 81 Channel 052D OHPART.10250 29.00 81 Channel 652 OHPART.10256 19.00 81 Shock Spring - OHPART.10256 19.00 81 Shock Spring - OHPART.10257 8.50 80 Mounting Pkg, 13/4" Door US30,SP10 OHPART.10226 31.00 80 Mounting Pkg, 13/4" Door US10,SP10 OHPART.10228 31.00 80 Mounting Pkg, 13/4" Door US32,US32D,652,SP28 OHPART.10229 31.00 80 Mounting Pkg, 13/4" Door US30,SA,SP4 OHPART.10230 31.00 80 HD Mounting Pkg, 13/4" Door US30,SA,SP4 OHPART.10231 46.00 80 HD Mounting Pkg, 13/4" Door US10,SP10 OHPART.10233 46.00 80 HD Mounting Pkg, 13/4" Door US10,SP133 OHPART.10234 46.00 80 HD Mounting Pkg, 13/4" Door US10,SP10 OHPART.10235 46.00 80 HD Mounting Pkg, 13/4" Door US10,SP10 OHPART.10236 31.0	81 Channel	US10	OHPART.10246	59.00
81 Channel US32D OHPART.10249 45.00 81 Channel 652 OHPART.10250 29.00 81/90 End Cap - OHPART.10256 19.00 81 Shock Spring - OHPART.10256 31.00 80 Mounting Pkg, 13/4" Door US3,US4,SP4 OHPART.10226 31.00 80 Mounting Pkg, 13/4" Door US10,SP10 OHPART.10228 31.00 80 Mounting Pkg, 13/4" Door US32,US32D,652,SP28 OHPART.10229 31.00 80 Mounting Pkg, 13/4" Door US32,US32D,652,SP28 OHPART.10230 31.00 80 Mounting Pkg, 13/4" Door US30,SA,SP4 OHPART.10231 46.00 80 HD Mounting Pkg, 13/4" Door US10,SP10 OHPART.10233 46.00 80 HD Mounting Pkg, 13/4" Door US10,SP10 OHPART.10234 46.00 80 HD Mounting Pkg, 13/4" Door US32,US32D,652,SP28 OHPART.10236 31.00 80 HD Mounting Pkg, 13/4" Door US10,SP10 OHPART.10236 31.00 81 Mounting Pkg, Up to 2 1/4" Door US10,SP10 OHPART.10236 31.00 81 Mounting Pkg, Up to 2 1/4" Door	81 Channel	US10B	OHPART.10247	59.00
81 Channel 652 OHPART.10250 29.00 81/90 End Cap - OHPART.10256 19.00 81 Shock Spring - OHPART.10257 8.50 80 Mounting Pkg, 13/4" Door US3,US4,SP4 OHPART.10226 31.00 80 Mounting Pkg, 13/4" Door US10,SP10 OHPART.10228 31.00 80 Mounting Pkg, 13/4" Door US32,US32D,652,SP28 OHPART.10228 31.00 80 Mounting Pkg, 13/4" Door US32,US32D,652,SP28 OHPART.10230 31.00 80 Mounting Pkg, 13/4" Door US30,S4,SP4 OHPART.10231 46.00 80 HD Mounting Pkg, 13/4" Door US10,SP10 OHPART.10232 46.00 80 HD Mounting Pkg, 13/4" Door US10,SP10 OHPART.10234 46.00 80 HD Mounting Pkg, 13/4" Door US10,SP10 OHPART.10234 46.00 80 HD Mounting Pkg, 13/4" Door US32,US32D,652,SP28 OHPART.10234 46.00 80 HD Mounting Pkg, 13/4" Door US32,US32D,652,SP28 OHPART.10234 46.00 81 Mounting Pkg, Up to 21/4" Door US32,US32D,652 OHPART.10234 31.00 81	81 Channel	US32	OHPART.10248	65.00
81/90 End Cap - OHPART.10256 19.00 81 Shock Spring - OHPART.10257 8.50 80 Mounting Pkg, 13/4" Door US3,US4,SP4 OHPART.10226 31.00 80 Mounting Pkg, 13/4" Door US10,SP10 OHPART.10228 31.00 80 Mounting Pkg, 13/4" Door US10,SP10 OHPART.10228 31.00 80 Mounting Pkg, 13/4" Door US32,US32D,652,SP28 OHPART.10229 31.00 80 Mounting Pkg, 13/4" Door US32,US32D,652,SP28 OHPART.10223 31.00 80 HD Mounting Pkg, 13/4" Door US10,SP10 OHPART.10232 46.00 80 HD Mounting Pkg, 13/4" Door US10,SP10 OHPART.10232 46.00 80 HD Mounting Pkg, 13/4" Door US10,SP10 OHPART.10234 46.00 80 HD Mounting Pkg, 13/4" Door US32,US32D,652,SP28 OHPART.10234 46.00 80 HD Mounting Pkg, 13/4" Door US32,US32D,652,SP28 OHPART.10234 46.00 80 HD Mounting Pkg, Up to 21/4" Door US32,US32D,652 OHPART.10234 31.00 81 Mounting Pkg, Up to 21/4" Door US32,US32D,652 OHPART.10237 31.00	81 Channel	US32D	OHPART.10249	45.00
81 Shock Spring OHPART.10257 8.50 80 Mounting Pkg, 13/4" Door US3,US4,SP4 OHPART.10226 31.00 80 Mounting Pkg, 13/4" Door US10,SP10 OHPART.10227 31.00 80 Mounting Pkg, 13/4" Door US108,SP313 OHPART.10228 31.00 80 Mounting Pkg, 13/4" Door US32,US320,652,SP28 OHPART.10229 31.00 80 Mounting Pkg, 13/4" Door US32,US320,652,SP28 OHPART.10230 31.00 80 Mounting Pkg, 13/4" Door US32,US4,SP4 OHPART.10231 46.00 80 HD Mounting Pkg, 13/4" Door US10,SP10 OHPART.10232 46.00 80 HD Mounting Pkg, 13/4" Door US108,SP313 OHPART.10234 46.00 80 HD Mounting Pkg, 13/4" Door US108,SP313 OHPART.10234 46.00 80 HD Mounting Pkg, 13/4" Door US3,US4,SP4 OHPART.10235 46.00 80 HD Mounting Pkg, 13/4" Door US3,US4,SP4 OHPART.10235 46.00 80 HD Mounting Pkg, Up to 21/4" Door US3,US4,SP4 OHPART.10235 46.00 81 Mounting Pkg, Up to 21/4" Door US3,US4,SP4 OHPART.10235 31.00	81 Channel	652	OHPART.10250	29.00
80 Mounting Pkg, 13/4" Door US3,US4,SP4 OHPART.10226 31.00 80 Mounting Pkg, 13/4" Door US10,SP10 OHPART.10227 31.00 80 Mounting Pkg, 13/4" Door US10B,SP313 OHPART.10228 31.00 80 Mounting Pkg, 13/4" Door US32,US320,652,SP28 OHPART.10229 31.00 80 Mounting Pkg, 13/4" Door US3,US4,SP4 OHPART.10230 31.00 80 Mounting Pkg, 13/4" Door US3,US4,SP4 OHPART.10231 46.00 80 HD Mounting Pkg, 13/4" Door US10,SP10 OHPART.10232 46.00 80 HD Mounting Pkg, 13/4" Door US10B,SP313 OHPART.10234 46.00 80 HD Mounting Pkg, 13/4" Door US32,US32D,652,SP28 OHPART.10234 46.00 80 HD Mounting Pkg, 13/4" Door US32,US32D,652,SP28 OHPART.10235 46.00 80 HD Mounting Pkg, 13/4" Door US32,US32D,652,SP28 OHPART.10235 46.00 80 HD Mounting Pkg, Up to 21/4" Door US32,US32D,652,SP28 OHPART.10235 46.00 81 Mounting Pkg, Up to 21/4" Door US10B,SP313 OHPART.10235 31.00 81 Mounting Pkg, Up to 21/4" Door US10B,SP	81/90 End Cap	-	OHPART.10256	19.00
80 Mounting Pkg, 13/4" Door US10, SP10 OHPART.10227 31.00 80 Mounting Pkg, 13/4" Door US10B, SP313 OHPART.10228 31.00 80 Mounting Pkg, 13/4" Door US32, US32D, 652, SP28 OHPART.10230 31.00 80 Mounting Pkg, 13/4" Door SPBLK OHPART.10230 31.00 80 HD Mounting Pkg, 13/4" Door US3, US4, SP4 OHPART.10231 46.00 80 HD Mounting Pkg, 13/4" Door US10B, SP13 OHPART.10232 46.00 80 HD Mounting Pkg, 13/4" Door US10B, SP313 OHPART.10231 46.00 80 HD Mounting Pkg, 13/4" Door US10B, SP313 OHPART.10234 46.00 80 HD Mounting Pkg, 13/4" Door US3, US4, SP4 OHPART.10234 46.00 80 HD Mounting Pkg, 13/4" Door US3, US4, SP4 OHPART.10235 46.00 80 HD Mounting Pkg, Up to 21/4" Door US3, US4, SP4 OHPART.10236 31.00 81 Mounting Pkg, Up to 21/4" Door US10B, SP313 OHPART.10238 31.00 81 Mounting Pkg, Up to 21/4" Door US10B, SP313 OHPART.10239 31.00 81 Mounting Pkg, Up to 21/4" Door US10B, SP313	81 Shock Spring	-	OHPART.10257	8.50
80 Mounting Pkg, 13/4" Door US10B,SP313 OHPART.10228 31.00 80 Mounting Pkg, 13/4" Door US32,US32D,652,SP28 OHPART.10229 31.00 80 Mounting Pkg, 13/4" Door SPBLK OHPART.10230 31.00 80 Mounting Pkg, 13/4" Door US3,US4,SP4 OHPART.10231 46.00 80 HD Mounting Pkg, 13/4" Door US10B,SP10 OHPART.10232 46.00 80 HD Mounting Pkg, 13/4" Door US10B,SP313 OHPART.10233 46.00 80 HD Mounting Pkg, 13/4" Door US32,US32D,652,SP28 OHPART.10234 46.00 80 HD Mounting Pkg, 13/4" Door US32,US32D,652,SP28 OHPART.10235 46.00 80 HD Mounting Pkg, 13/4" Door US3,US4,SP4 OHPART.10235 46.00 80 HD Mounting Pkg, 13/4" Door US3,US4,SP4 OHPART.10236 31.00 81 Mounting Pkg, Up to 2 1/4" Door US10,SP10 OHPART.10236 31.00 81 Mounting Pkg, Up to 2 1/4" Door US32,US32D,652 OHPART.10238 31.00 81 Mounting Pkg, Up to 2 1/4" Door US32,US32D,652 OHPART.10239 31.00 81 Mounting Pkg, Up to 2 1/4" Door SPBLK	80 Mounting Pkg, 13/4" Door	US3,US4,SP4	OHPART.10226	31.00
80 Mounting Pkg, 13/4" Door US32,US32D,652,SP28 OHPART.10229 31.00 80 Mounting Pkg, 13/4" Door SPBLK OHPART.10230 31.00 80 Mounting Pkg, 13/4" Door US3,US4,SP4 OHPART.10231 46.00 80 HD Mounting Pkg, 13/4" Door US10,SP10 OHPART.10232 46.00 80 HD Mounting Pkg, 13/4" Door US108,SP313 OHPART.10233 46.00 80 HD Mounting Pkg, 13/4" Door US32,US32D,652,SP28 OHPART.10234 46.00 80 HD Mounting Pkg, 13/4" Door US32,US32D,652,SP28 OHPART.10235 46.00 80 HD Mounting Pkg, 13/4" Door US3,US4,SP4 OHPART.10235 46.00 80 HD Mounting Pkg, 10 to 21/4" Door US3,US4,SP4 OHPART.10236 31.00 81 Mounting Pkg, Up to 21/4" Door US10,SP10 OHPART.10236 31.00 81 Mounting Pkg, Up to 21/4" Door US32,US32D,652 OHPART.10238 31.00 81 Mounting Pkg, Up to 21/4" Door SPBLK OHPART.10240 31.00 81 Mounting Pkg, 13/4" Door - OHPART.10240 31.00 81 Mounting Pkg, Up to 21/4" Door SPBLK OHPART.1	80 Mounting Pkg, 13/4" Door	US10,SP10	OHPART.10227	31.00
80 Mounting Pkg, 13/4" Door SPBLK OHPART.10230 31.00 80 HD Mounting Pkg, 13/4" Door US3,US4,SP4 OHPART.10231 46.00 80 HD Mounting Pkg, 13/4" Door US10,SP10 OHPART.10232 46.00 80 HD Mounting Pkg, 13/4" Door US10B,SP313 OHPART.10233 46.00 80 HD Mounting Pkg, 13/4" Door US32,US32D,652,SP28 OHPART.10234 46.00 80 HD Mounting Pkg, 13/4" Door US32,US32D,652,SP28 OHPART.10235 46.00 80 HD Mounting Pkg, 13/4" Door US3,US4,SP4 OHPART.10235 46.00 80 HD Mounting Pkg, Up to 21/4" Door US3,US4,SP4 OHPART.10236 31.00 81 Mounting Pkg, Up to 21/4" Door US10,SP10 OHPART.10237 31.00 81 Mounting Pkg, Up to 21/4" Door US32,US32D,652 OHPART.10238 31.00 81 Mounting Pkg, Up to 21/4" Door US32,US32D,652 OHPART.10240 31.00 81 Mounting Pkg, Up to 21/4" Door SPBLK OHPART.10240 31.00 80 Security Mounting Pkg, 13/4" Door - OHPART.10241 22.00 80 HD Security Mounting Pkg, 13/4" Door -	80 Mounting Pkg, 13/4" Door	US10B,SP313	OHPART.10228	31.00
80HD Mounting Pkg, 1 3/4" Door US3,US4,SP4 OHPART.10231 46.00 80HD Mounting Pkg, 1 3/4" Door US10,SP10 OHPART.10232 46.00 80HD Mounting Pkg, 1 3/4" Door US10B,SP313 OHPART.10233 46.00 80HD Mounting Pkg, 1 3/4" Door US32,US32D,652,SP28 OHPART.10234 46.00 80HD Mounting Pkg, 1 3/4" Door US32,US32D,652,SP28 OHPART.10235 46.00 80HD Mounting Pkg, 1 3/4" Door US32,US32D,652,SP28 OHPART.10235 46.00 80HD Mounting Pkg, Up to 2 1/4" Door US32,US4,SP4 OHPART.10236 31.00 81 Mounting Pkg, Up to 2 1/4" Door US10,SP10 OHPART.10237 31.00 81 Mounting Pkg, Up to 2 1/4" Door US10B,SP313 OHPART.10238 31.00 81 Mounting Pkg, Up to 2 1/4" Door US10B,SP313 OHPART.10239 31.00 81 Mounting Pkg, Up to 2 1/4" Door US32,US32D,652 OHPART.10239 31.00 81 Mounting Pkg, Up to 2 1/4" Door SPBLK OHPART.10240 31.00 80 Security Mounting Pkg, 1 3/4" Door - OHPART.10241 22.00 80 HD Security Mounting Pkg, Up to 2 1/4" Doo	80 Mounting Pkg, 13/4" Door	US32,US32D,652,SP28	OHPART.10229	31.00
80HD Mounting Pkg, 13/4" Door US10,SP10 OHPART.10232 46.00 80HD Mounting Pkg, 13/4" Door US10B,SP313 OHPART.10233 46.00 80HD Mounting Pkg, 13/4" Door US32,US32D,652,SP28 OHPART.10234 46.00 80HD Mounting Pkg, 13/4" Door SPBLK OHPART.10235 46.00 80HD Mounting Pkg, 13/4" Door SPBLK OHPART.10235 46.00 81 Mounting Pkg, Up to 21/4" Door US3,US4,SP4 OHPART.10236 31.00 81 Mounting Pkg, Up to 21/4" Door US10B,SP10 OHPART.10237 31.00 81 Mounting Pkg, Up to 21/4" Door US10B,SP313 OHPART.10238 31.00 81 Mounting Pkg, Up to 21/4" Door US32,US32D,652 OHPART.10239 31.00 81 Mounting Pkg, Up to 21/4" Door US32,US32D,652 OHPART.10239 31.00 81 Mounting Pkg, Up to 21/4" Door SPBLK OHPART.10241 22.00 80 Security Mounting Pkg, 13/4" Door - OHPART.10241 22.00 81 Security Mounting Pkg, Up to 21/4" Door - OHPART.10243 22.00 81 Security Mounting Pkg, Up to 21/4" Door - OHP	80 Mounting Pkg, 13/4" Door	SPBLK	OHPART.10230	31.00
80HD Mounting Pkg, 1 3/4" Door US10B,SP313 OHPART.10233 46.00 80HD Mounting Pkg, 1 3/4" Door US32,US32D,652,SP28 OHPART.10234 46.00 80HD Mounting Pkg, 1 3/4" Door SPBLK OHPART.10235 46.00 81 Mounting Pkg, Up to 2 1/4" Door US3,US4,SP4 OHPART.10236 31.00 81 Mounting Pkg, Up to 2 1/4" Door US10,SP10 OHPART.10237 31.00 81 Mounting Pkg, Up to 2 1/4" Door US10B,SP313 OHPART.10238 31.00 81 Mounting Pkg, Up to 2 1/4" Door US10B,SP313 OHPART.10238 31.00 81 Mounting Pkg, Up to 2 1/4" Door US32,US32D,652 OHPART.10239 31.00 81 Mounting Pkg, Up to 2 1/4" Door US32,US32D,652 OHPART.10240 31.00 81 Mounting Pkg, Up to 2 1/4" Door - OHPART.10240 31.00 80 Security Mounting Pkg, 13/4" Door - OHPART.10241 22.00 80 HD Security Mounting Pkg, Up to 2 1/4" Door - OHPART.10242 28.00 81 Security Mounting Pkg, Up to 2 1/4" Door - OHPART.10243 22.00 70/79/81/90 Angle Screw Pkg US30,US4,SP4	80HD Mounting Pkg, 13/4" Door	US3,US4,SP4	OHPART.10231	46.00
80HD Mounting Pkg, 13/4" Door US32,US32D,652,SP28 OHPART.10234 46.00 80HD Mounting Pkg, 13/4" Door SPBLK OHPART.10235 46.00 81 Mounting Pkg, Up to 21/4" Door US3,US4,SP4 OHPART.10236 31.00 81 Mounting Pkg, Up to 21/4" Door US10,SP10 OHPART.10237 31.00 81 Mounting Pkg, Up to 21/4" Door US108,SP313 OHPART.10238 31.00 81 Mounting Pkg, Up to 21/4" Door US32,US32D,652 OHPART.10239 31.00 81 Mounting Pkg, Up to 21/4" Door US32,US32D,652 OHPART.10239 31.00 81 Mounting Pkg, Up to 21/4" Door US32,US32D,652 OHPART.10239 31.00 81 Mounting Pkg, Up to 21/4" Door SPBLK OHPART.10240 31.00 80 Security Mounting Pkg, 13/4" Door - OHPART.10241 22.00 80 HD Security Mounting Pkg, Up to 21/4" Door - OHPART.10243 22.00 81 Security Mounting Pkg, Up to 21/4" Door - OHPART.10243 22.00 81 Security Mounting Pkg, Up to 21/4" Door - OHPART.10243 22.00 70/79/81/90 Angle Screw Pkg US3,US4,SP4 <td>80HD Mounting Pkg, 1 3/4" Door</td> <td>US10,SP10</td> <td>OHPART.10232</td> <td>46.00</td>	80HD Mounting Pkg, 1 3/4" Door	US10,SP10	OHPART.10232	46.00
80HD Mounting Pkg, 1 3/4" Door SPBLK OHPART.10235 46.00 81 Mounting Pkg, Up to 2 1/4" Door US3,US4,SP4 OHPART.10236 31.00 81 Mounting Pkg, Up to 2 1/4" Door US10,SP10 OHPART.10237 31.00 81 Mounting Pkg, Up to 2 1/4" Door US10,SP10 OHPART.10238 31.00 81 Mounting Pkg, Up to 2 1/4" Door US10B,SP313 OHPART.10238 31.00 81 Mounting Pkg, Up to 2 1/4" Door US32,US32D,652 OHPART.10239 31.00 81 Mounting Pkg, Up to 2 1/4" Door US32,US32D,652 OHPART.10240 31.00 81 Mounting Pkg, Up to 2 1/4" Door SPBLK OHPART.10240 31.00 80 Security Mounting Pkg, 13/4" Door - OHPART.10241 22.00 80 HD Security Mounting Pkg, 13/4" Door - OHPART.10242 28.00 81 Security Mounting Pkg, Up to 2 1/4" Door - OHPART.10243 22.00 81 Security Mounting Pkg, Up to 2 1/4" Door - OHPART.10243 22.00 81 Security Mounting Pkg, Up to 2 1/4" Door - OHPART.10243 22.00 70/79/81/90 Angle Screw Pkg US3,US4,SP4	80HD Mounting Pkg, 13/4" Door	US10B,SP313	OHPART.10233	46.00
81 Mounting Pkg, Up to 2 1/4" Door US3,US4,SP4 OHPART.10236 31.00 81 Mounting Pkg, Up to 2 1/4" Door US10,SP10 OHPART.10237 31.00 81 Mounting Pkg, Up to 2 1/4" Door US10B,SP313 OHPART.10238 31.00 81 Mounting Pkg, Up to 2 1/4" Door US32,US32D,652 OHPART.10239 31.00 81 Mounting Pkg, Up to 2 1/4" Door US32,US32D,652 OHPART.10240 31.00 81 Mounting Pkg, Up to 2 1/4" Door SPBLK OHPART.10240 31.00 80 Security Mounting Pkg, 13/4" Door - OHPART.10241 22.00 80 HD Security Mounting Pkg, 13/4" Door - OHPART.10242 28.00 81 Security Mounting Pkg, Up to 2 1/4" Door - OHPART.10243 22.00 81 Security Mounting Pkg, Up to 2 1/4" Door - OHPART.10243 22.00 81 Security Mounting Pkg, Up to 2 1/4" Door - OHPART.10243 22.00 70/79/81/90 Angle Screw Pkg US3,US4,SP4 OHPART.10049 9.00 70/79/81/90 Angle Screw Pkg US10,SP10 OHPART.10050 9.00 70/79/81/90 Angle Screw Pkg US108,SP313 OHPART.10051 9.00 70/79/81/90 Angle Screw Pkg </td <td>80HD Mounting Pkg, 13/4" Door</td> <td>US32,US32D,652,SP28</td> <td>OHPART.10234</td> <td>46.00</td>	80HD Mounting Pkg, 13/4" Door	US32,US32D,652,SP28	OHPART.10234	46.00
81 Mounting Pkg, Up to 2 1/4" Door US10,SP10 OHPART.10237 31.00 81 Mounting Pkg, Up to 2 1/4" Door US10B,SP313 OHPART.10238 31.00 81 Mounting Pkg, Up to 2 1/4" Door US32,US32D,652 OHPART.10239 31.00 81 Mounting Pkg, Up to 2 1/4" Door US32,US32D,652 OHPART.10240 31.00 81 Mounting Pkg, Up to 2 1/4" Door SPBLK OHPART.10240 31.00 80 Security Mounting Pkg, 13/4" Door - OHPART.10241 22.00 80 HD Security Mounting Pkg, 13/4" Door - OHPART.10242 28.00 81 Security Mounting Pkg, Up to 2 1/4" Door - OHPART.10243 22.00 81 Security Mounting Pkg, Up to 2 1/4" Door - OHPART.10243 22.00 81 Security Mounting Pkg, Up to 2 1/4" Door - OHPART.10243 22.00 70/79/81/90 Angle Screw Pkg US3,US4,SP4 OHPART.10049 9.00 70/79/81/90 Angle Screw Pkg US10,SP10 OHPART.10050 9.00 70/79/81/90 Angle Screw Pkg US10B,SP313 OHPART.10051 9.00 70/79/81/90 Angle Screw Pkg US32,US32D,SP28	80HD Mounting Pkg, 13/4" Door	SPBLK	OHPART.10235	46.00
81 Mounting Pkg, Up to 2 1/4" Door US10B,SP313 OHPART.10238 31.00 81 Mounting Pkg, Up to 2 1/4" Door US32,US32D,652 OHPART.10239 31.00 81 Mounting Pkg, Up to 2 1/4" Door SPBLK OHPART.10240 31.00 80 Security Mounting Pkg, 13/4" Door - OHPART.10241 22.00 80 HD Security Mounting Pkg, 13/4" Door - OHPART.10242 28.00 81 Security Mounting Pkg, Up to 2 1/4" Door - OHPART.10243 22.00 81 Security Mounting Pkg, Up to 2 1/4" Door - OHPART.10243 22.00 70/79/81/90 Angle Screw Pkg US3,US4,SP4 OHPART.10049 9.00 70/79/81/90 Angle Screw Pkg US10B,SP313 OHPART.10050 9.00 70/79/81/90 Angle Screw Pkg US10B,SP313 OHPART.10051 9.00 70/79/81/90 Angle Screw Pkg US32,US32D,SP28 OHPART.10052 9.00	81 Mounting Pkg, Up to 2 1/4" Door	US3,US4,SP4	OHPART.10236	31.00
81 Mounting Pkg, Up to 2 1/4" Door US32,US32D,652 OHPART.10239 31.00 81 Mounting Pkg, Up to 2 1/4" Door SPBLK OHPART.10240 31.00 80 Security Mounting Pkg, 1 3/4" Door - OHPART.10241 22.00 80 HD Security Mounting Pkg, 1 3/4" Door - OHPART.10242 28.00 81 Security Mounting Pkg, Up to 2 1/4" Door - OHPART.10243 22.00 81 Security Mounting Pkg, Up to 2 1/4" Door - OHPART.10243 22.00 70/79/81/90 Angle Screw Pkg US3,US4,SP4 OHPART.10049 9.00 70/79/81/90 Angle Screw Pkg US10,SP10 OHPART.10050 9.00 70/79/81/90 Angle Screw Pkg US10B,SP313 OHPART.10051 9.00 70/79/81/90 Angle Screw Pkg US32,US32D,SP28 OHPART.10052 9.00	81 Mounting Pkg, Up to 2 1/4" Door	US10,SP10	OHPART.10237	31.00
81 Mounting Pkg, Up to 2 1/4" Door SPBLK OHPART.10240 31.00 80 Security Mounting Pkg, 13/4" Door - OHPART.10241 22.00 80 HD Security Mounting Pkg, 13/4" Door - OHPART.10242 28.00 81 Security Mounting Pkg, 13/4" Door - OHPART.10243 22.00 81 Security Mounting Pkg, Up to 2 1/4" Door - OHPART.10243 22.00 70/79/81/90 Angle Screw Pkg US3,US4,SP4 OHPART.10049 9.00 70/79/81/90 Angle Screw Pkg US10,SP10 OHPART.10050 9.00 70/79/81/90 Angle Screw Pkg US10B,SP33 OHPART.10051 9.00 70/79/81/90 Angle Screw Pkg US32,US32D,SP28 OHPART.10052 9.00	81 Mounting Pkg, Up to 2 1/4" Door	US10B,SP313	OHPART.10238	31.00
80 Security Mounting Pkg, 13/4" Door - OHPART.10241 22.00 80 HD Security Mounting Pkg, 13/4" Door - OHPART.10242 28.00 81 Security Mounting Pkg, Up to 2 1/4" Door - OHPART.10243 22.00 81 Security Mounting Pkg, Up to 2 1/4" Door - OHPART.10243 22.00 70/79/81/90 Angle Screw Pkg US3,US4,SP4 OHPART.10049 9.00 70/79/81/90 Angle Screw Pkg US10,SP10 OHPART.10050 9.00 70/79/81/90 Angle Screw Pkg US10B,SP313 OHPART.10051 9.00 70/79/81/90 Angle Screw Pkg US32,US32D,SP28 OHPART.10052 9.00	81 Mounting Pkg, Up to 2 1/4" Door	US32,US32D ,652	OHPART.10239	31.00
80HD Security Mounting Pkg, 13/4" Door - OHPART.10242 28.00 81 Security Mounting Pkg, Up to 2 1/4" Door - OHPART.10243 22.00 70/79/81/90 Angle Screw Pkg US3,US4,SP4 OHPART.10049 9.00 70/79/81/90 Angle Screw Pkg US10,SP10 OHPART.10050 9.00 70/79/81/90 Angle Screw Pkg US10B,SP313 OHPART.10051 9.00 70/79/81/90 Angle Screw Pkg US32,US32D,SP28 OHPART.10052 9.00	81 Mounting Pkg, Up to 2 1/4" Door	SPBLK	OHPART.10240	31.00
81 Security Mounting Pkg, Up to 2 1/4" Door - OHPART.10243 22.00 70/79/81/90 Angle Screw Pkg US3,US4,SP4 OHPART.10049 9.00 70/79/81/90 Angle Screw Pkg US10,SP10 OHPART.10050 9.00 70/79/81/90 Angle Screw Pkg US10B,SP313 OHPART.10051 9.00 70/79/81/90 Angle Screw Pkg US32,US32D,SP28 OHPART.10052 9.00	80 Security Mounting Pkg, 13/4" Door	-	OHPART.10241	22.00
70/79/81/90 Angle Screw Pkg US3,US4,SP4 OHPART.10049 9.00 70/79/81/90 Angle Screw Pkg US10,SP10 OHPART.10050 9.00 70/79/81/90 Angle Screw Pkg US10B,SP313 OHPART.10051 9.00 70/79/81/90 Angle Screw Pkg US32,US32D,SP28 OHPART.10052 9.00	80HD Security Mounting Pkg, 13/4" Door	-	OHPART.10242	28.00
70/79/81/90 Angle Screw Pkg US10,SP10 OHPART.10050 9.00 70/79/81/90 Angle Screw Pkg US10B,SP313 OHPART.10051 9.00 70/79/81/90 Angle Screw Pkg US32,US32D,SP28 OHPART.10052 9.00	81 Security Mounting Pkg, Up to 2 1/4" Door	-	OHPART.10243	22.00
70/79/81/90 Angle Screw Pkg US10B,SP313 OHPART.10051 9.00 70/79/81/90 Angle Screw Pkg US32,US32D,SP28 OHPART.10052 9.00	70/79/81/90 Angle Screw Pkg	US3,US4,SP4	OHPART.10049	9.00
70/79/81/90 Angle Screw Pkg US32,US32D,SP28 OHPART.10052 9.00	70/79/81/90 Angle Screw Pkg	US10,SP10	OHPART.10050	9.00
	70/79/81/90 Angle Screw Pkg	US10B,SP313	OHPART.10051	9.00
70/79/81/90 Angle Screw Pkg SPBLK OHPART.10053 9.00	70/79/81/90 Angle Screw Pkg	US32,US32D,SP28	OHPART.10052	9.00
	70/79/81/90 Angle Screw Pkg	SPBLK	OHPART.10053	9.00



90 Series

How to Order Arm Assembly

		ARM90	4	Н —	US3
Size -	2, 3, 4, 5, 6			\top	\top
Function -	H (Hold Open), S (Stop Only), F (Friction Hold Open), SE (Stop Only)				
Finish -	US3, US4, US10, US10B, US32, US32D, 652 SP4, SP10, SP313, SP28, SPBLK				

Description	Finish	List Price Each
90 Arm Assembly	US3	\$212.00
90 Arm Assembly	US4	194.00
90 Arm Assembly	US10	194.00
90 Arm Assembly	US10B	206.00
90 Arm Assembly	US32	212.00
90 Arm Assembly	US32D	184.00
90 Arm Assembly	652	137.00
90 Arm Assembly	SP4	117.00
90 Arm Assembly	SP10	117.00
90 Arm Assembly	SP313	117.00
90 Arm Assembly	SP28	117.00
90 Arm Assembly	SPBLK	117.00

90 Series

How to Order Channel Assembly

		CHANNEL 90	4	Н —	US3
Size -	2, 3, 4, 5, 6			\top	\top
Function -	H (Hold Open), S (Stop Only), F (Friction Hold Open), SE (Stop Only)				
Finish -	US3, US4, US10, US10B, US32, US32D, 652 SP4, SP10, SP313, SP28, SPBLK				

Description	Finish	List Price Each
90 Channel Assembly - H, S or F	US3	\$253.00
90 Channel Assembly - H,S or F	US4	227.00
90 Channel Assembly - H, S or F	US10	227.00
90 Channel Assembly - H,S or F	US10B	241.00
90 Channel Assembly - H, S or F	US32	253.00
90 Channel Assembly - H,S or F	US32D	220.00
90 Channel Assembly - H, S or F	652	164.00
90 Channel Assembly - H,S or F	SP4	137.00
90 Channel Assembly - H, S or F	SP10	137.00
90 Channel Assembly - H,S or F	SP313	137.00
90 Channel Assembly - H, S or F	SP28	137.00
90 Channel Assembly - H,S or F	SPBLK	137.00



90 Series (continued)

Description	Finish	Part No.	List Price Each
90 Channel Assembly - SE	US3		\$302.00
90 Channel Assembly - SE	US4		276.00
90 Channel Assembly - SE	US10		276.00
90 Channel Assembly - SE	US10B		290.00
90 Channel Assembly - SE	US32		302.00
90 Channel Assembly - SE	US32D		269.00
90 Channel Assembly - SE	652		213.00
90 Channel Assembly - SE	SP4		186.00
90 Channel Assembly - SE	SP10		186.00
90 Channel Assembly - SE	SP313		186.00
90 Channel Assembly - SE	SP28		186.00
90 Channel Assembly - SE	SPBLK		186.00
70/79/81/90 Angle Screw Pkg	US3,US4,SP4	OHPART.10049	9.00
70/79/81/90 Angle Screw Pkg	US10,SP10	OHPART.10050	9.00
70/79/81/90 Angle Screw Pkg	US10B,SP313	OHPART.10051	9.00
70/79/81/90 Angle Screw Pkg	US32,US32D,SP28	OHPART.10052	9.00
70/79/81/90 Angle Screw Pkg	SPBLK	OHPART.10053	9.00
90 Hold Open Conversion Kit	-	OHPART.10325	28.00
90 Friction Hold Open Conversion Kit	-	OHPART.10326	19.00
• 90 End Cap	SPBLK	OHPART.11103	19.00
 90 End Cap & Spring Assy. 	SPBLK	OHPART.11104	25.00
 90 Mounting Pkg, Up to 2 1/4" Dr. 	US3,US4,SP4	OHPART.11105	46.00
 90 Mounting Pkg, Up to 2 1/4" Dr. 	US10,SP10	OHPART.11106	46.00
● 90 Mounting Pkg, Up to 2 1/4" Dr.	US10B,SP313	OHPART.11107	46.00
 90 Mounting Pkg, Up to 2 1/4" Dr. 	US32,US32D,652,SP28	OHPART.11108	46.00
● 90 Mounting Pkg, Up to 2 1/4" Dr.	SPBLK	OHPART.11109	46.00
90 SE Conversion Kit	SPBLK	OHPART.11110	28.00
● 90 Security Mount Pkg 21/4"	-	OHPART.10243	22.00

• For Overheads shipped after October 1, 2006.



100 Series

How to Order Arm Assembly

		ARM10	4	Н	-	US3
Size -	1, 2, 3, 4, 5, 6				\top	
Function -	H (Hold Open), S (Stop Only), HP (Internal Hold C)pen)				
	F (Friction Hold Open), SE (Stop Only)					
Optional Jamb Bracket -	ADJ - Adjustable Jamb Bracket					
	CJLH, CJRH - LCN5030 Jamb Bracket					
Finish -	US3, US4, US10, US10B, US32, US32D					
	SP4, SP10, SP313, SP28, SPBLK					

Description	Finish	List Price Each
100 Arm Assembly - Not ADJ, CJLH or CJRH	US3	\$198.00
100 Arm Assembly - Not ADJ,CJLH or CJRH	US4	187.00
100 Arm Assembly - Not ADJ,CJLH or CJRH	US10	184.00
100 Arm Assembly - Not ADJ,CJLH or CJRH	US10B	187.00
100 Arm Assembly - Not ADJ,CJLH or CJRH	US32	198.00
100 Arm Assembly - Not ADJ,CJLH or CJRH	US32D	174.00
100 Arm Assembly - Not ADJ,CJLH or CJRH	SP4	174.00
100 Arm Assembly - Not ADJ,CJLH or CJRH	SP10	174.00
100 Arm Assembly - Not ADJ,CJLH or CJRH	SP313	174.00
100 Arm Assembly - Not ADJ,CJLH or CJRH	SP28	174.00
100 Arm Assembly - Not ADJ,CJLH or CJRH	SPBLK	174.00
100 Arm Assembly with ADJ	US3	252.00
100 Arm Assembly with ADJ	US4	241.00
100 Arm Assembly with ADJ	US10	238.00
100 Arm Assembly with ADJ	US10B	241.00
100 Arm Assembly with ADJ	US32	252.00
100 Arm Assembly with ADJ	US32D	228.00
100 Arm Assembly with ADJ	SP4	228.00
100 Arm Assembly with ADJ	SP10	228.00
100 Arm Assembly with ADJ	SP313	228.00
100 Arm Assembly with ADJ	SP28	228.00
100 Arm Assembly with ADJ	SPBLK	228.00
100 Arm Assembly with CJLH or CJRH	US3	251.00
100 Arm Assembly with CJLH or CJRH	US4	240.00
100 Arm Assembly with CJLH or CJRH	US10	237.00
100 Arm Assembly with CJLH or CJRH	US10B	240.00
100 Arm Assembly with CJLH or CJRH	US32	251.00
100 Arm Assembly with CJLH or CJRH	US32D	227.00
100 Arm Assembly with CJLH or CJRH	SP4	227.00
100 Arm Assembly with CJLH or CJRH	SP10	227.00
100 Arm Assembly with CJLH or CJRH	SP313	227.00
100 Arm Assembly with CJLH or CJRH	SP28	227.00
100 Arm Assembly with CJLH or CJRH	SPBLK	227.00



100 Series (continued)

How to Order Channel Assembly

	CHANNEL 10	0	4	I	Н	-	
Size -	1, 2, 3, 4, 5, 6			-			
Function -	H (Hold Open), S (Stop Only), HP (Internal Hold Open)						
	F (Friction Hold Open), SE (Stop Only)						
Optional Jamb Bracket	- ADJ - Adjustable Jamb Bracket						

Description	Finish	Part No.	List Price Each
100 Channel Assembly, Not ADJ or SE	-		\$220.00
100 Channel Assembly with ADJ	-		244.00
100 Channel Assembly with SE	-		247.00
100H Knob Pkg	US3,US4,SP4	OHPART.10401	24.00
100H Knob Pkg	US10,SP10	OHPART.10402	24.00
100H Knob Pkg	US10B,SP313	OHPART.10403	24.00
100H Knob Pkg	US32,US32D,SP28	OHPART.10404	24.00
100H Knob Pkg	SPBLK	OHPART.10405	24.00
100 Mounting Pkg	US3,US4,SP4	OHPART.10406	21.00
100 Mounting Pkg	US10,SP10	OHPART.10407	21.00
100 Mounting Pkg	US10B,SP313	OHPART.10408	21.00
100 Mounting Pkg	US32,US32D,SP28	OHPART.10409	21.00
100 Mounting Pkg	SPBLK	OHPART.10410	21.00
100ADJ Mounting Pkg	US3,US4,SP4	OHPART.10411	21.00
100ADJ Mounting Pkg	US10,SP10	OHPART.10412	21.00
100ADJ Mounting Pkg	US10B,SP313	OHPART.10413	21.00
100ADJ Mounting Pkg	US32,US32D,SP28	OHPART.10414	21.00
100ADJ Mounting Pkg	SPBLK	OHPART.10415	21.00
100 Security Mounting Pkg	-	OHPART.10416	9.00
100ADJ Security Mounting Pkg	-	OHPART.10417	9.00
100ADJ Set Screw (Pkg of 10)	-	OHPART,10418	6.50
100F Conversion Kit	-	OHPART.10419	19.00
100H Conversion Kit	US3,US4,SP4	OHPART.10420	57.00
100H Conversion Kit	US10,SP10	OHPART.10421	57.00
100H Conversion Kit	US10B,SP313	OHPART.10422	57.00
100H Conversion Kit	US32,US32D,SP28	OHPART.10423	57.00
100H Conversion Kit	SPBLK	OHPART.10424	57.00
100ADJ Jamb Channel	US3	OHPART.10425	75.00
100ADJ Jamb Channel	US4	OHPART.10426	75.00
100ADJ Jamb Channel	US10	OHPART.10427	75.00
100ADJ Jamb Channel	USIOB	OHPART.10428	75.00
100ADJ Jamb Channel	US32	OHPART.10429	75.00
100ADJ Jamb Channel	US32D	OHPART.10430	75.00
100ADJ Jamb Channel	SP4	OHPART.10431	65.00
100ADJ Jamb Channel		OHPART.10432	65.00
100ADJ Jamb Channel	SP313	OHPART.10433	65.00
100ADJ Jamb Channel		OHPART.10434	65.00
100ADJ Jamb Channel	SPBLK	OHPART.10435	65.00
100 Grommet (Pkg of 10)		OHPART.10435	15.50
100 SE KIT	-	OHPART.10437	77.00



410/450 Series

How to Order Arm Assembly

		ARM41/45	4	Н	US3
<u>Size -</u>	1, 2, 3, 4, 5			\top	T
Function -	H (Hold Open), S (Stop Only)				
	F (Friction Hold Open), SE (Stop Only) US3, US4, US10, US10B, US32, US32D, 652				
	SP4, SP10, SP313, SP28, SPBLK				

Description	Finish	List Price Each
410/450 Arm Assembly	US3	\$99.00
410/450 Arm Assembly	US4	87.00
410/450 Arm Assembly	US10	87.00
410/450 Arm Assembly	US10B	91.00
410/450 Arm Assembly	US32	99.00
410/450 Arm Assembly	US32D	82.00
410/450 Arm Assembly	652	57.00
410/450 Arm Assembly	SP4	57.00
410/450 Arm Assembly	SP10	57.00
410/450 Arm Assembly	SP313	57.00
410/450 Arm Assembly	SP28	57.00
410/450 Arm Assembly	SPBLK	57.00

How to Order Channel Assembly

		CHANNEL	41	4	н	US10
Model -	41 (410 Series), 45 (450 Series)			\top	\top	
Size -	1, 2, 3, 4, 5					
Function -	H (Hold Open), S (Stop Only)					
	F (Friction Hold Open), SE (Stop Only)					
Finish -	US3, US4, US10, US10B, US32, US32D, 652					
	SP4, SP10, SP313, SP28, SPBLK					

Description	Finish	List Price Each
450 Channel Assembly, Not SE	US3	\$139.00
450 Channel Assembly, Not SE	US4	123.00
450 Channel Assembly, Not SE	US10	123.00
450 Channel Assembly, Not SE	US10B	130.00
450 Channel Assembly, Not SE	US32	139.00
450 Channel Assembly, Not SE	US32D	117.00
450 Channel Assembly, Not SE	652	85.00
450 Channel Assembly, Not SE	SP4	85.00
450 Channel Assembly, Not SE	SP10	85.00
450 Channel Assembly, Not SE	SP313	85.00
450 Channel Assembly, Not SE	SP28	85.00
450 Channel Assembly, Not SE	SPBLK	85.00

Effective March 3, 2014 · Rev. 3/14

410/450 Series (continued)

Description	Finish	Part No.	List Price Each
450SE Channel Assembly	US3		\$162.00
450SE Channel Assembly	US4		146.00
450SE Channel Assembly	US10		146.00
450SE Channel Assembly	US10B		153.00
450SE Channel Assembly	US32		162.00
450SE Channel Assembly	US32D		140.00
450SE Channel Assembly	652		108.00
450SE Channel Assembly	SP4		108.00
450SE Channel Assembly	SP10		108.00
450SE Channel Assembly	SP313		108.00
450SE Channel Assembly	SP28		108.00
450SE Channel Assembly	SPBLK		108.00
410 Channel Assembly, Not SE	-		59.00
410SE Channel Assembly	-		82.00
450 Old Style End Cap *	US3,US4,SP4	OHPART.10501	11.00
450 Old Style End Cap *	US10,SP10	OHPART.10502	11.00
450 Old Style End Cap *	US10B,SP313	OHPART.10503	11.00
450 Old Style End Cap *	US32	OHPART.10504	25.00
450 Old Style End Cap *	US32D,652,SP28	OHPART.10505	11.00
450 Old Style End Cap *	SPBLK	OHPART.10506	11.00
450 Old Style End Cap & Spring Assy *	US3,US4,SP4	OHPART.10507	19.00
450 Old Style End Cap & Spring Assy *	US10,SP10	OHPART.10508	19.00
450 Old Style End Cap & Spring Assy *	US10B,SP313	OHPART.10509	19.00
450 Old Style End Cap & Spring Assy *	US32	OHPART.10510	29.00
450 Old Style End Cap & Spring Assy *	US32D,652,SP28	OHPART.10511	19.00
450 Old Style End Cap & Spring Assy *	SPBLK	OHPART.10512	19.00
450 Old Style End Cap Key (Pkg of 20) *	-	OHPART.10513	9.00
410 Old Style End Cap *	-	OHPART.10514	9.00
410 Old Style End Cap & Spring Assy *	-	OHPART.10515	11.00
410/450 New Style End Cap *	-	OHPART.10516	9.00
410/450 New Style End Cap Assy *	-	OHPART.10517	11.00
450 Mounting Pkg, 13/4" Door	US3,US4,SP4	OHPART.10518	9.00
450 Mounting Pkg, 13/4" Door	US10,SP10	OHPART.10519	9.00
450 Mounting Pkg, 13/4" Door	US10B,SP313	OHPART.10520	9.00
450 Mounting Pkg, 13/4" Door	US32,US32D,652,SP28	OHPART.10521	9.00
450 Mounting Pkg, 1 3/4" Door	SPBLK	OHPART.10522	9.00
450 Security Mounting Pkg, 13/4" Door	-	OHPART.10523	22.00
450 Mounting Pkg, Up to 2 1/4" Door	US3,US4,SP4	OHPART.10524	17.50
450 Mounting Pkg, Up to 2 1/4" Door	US10,SP10	OHPART.10525	17.50
450 Mounting Pkg, Up to 2 1/4" Door	US10B,SP313	OHPART.10526	17.50
450 Mounting Pkg, Up to 2 1/4" Door	US32,US32D,652,SP28	OHPART.10527	17.50
450 Mounting Pkg, Up to 2 1/4" Door	SPBLK	OHPART.10528	17.50
450 Mounting Pkg, Up to 13/8" Door	US3,US4,SP4	OHPART.10529	34.00
450 Mounting Pkg, Up to 1 3/8" Door	US10,SP10	OHPART.10530	34.00
450 Mounting Pkg, Up to 13/8" Door	US10B,SP313	OHPART.10531	34.00
450 Mounting Pkg, Up to 1 3/8" Door	US32,US32D,652,SP28	OHPART.10532	34.00
450 Mounting Pkg, Up to 1 3/8" Door	SPBLK	OHPART.10532	34.00

* Note: Old style units were built before December 2002, End Cap has Mounting Hole in the End Cap. New style units were built starting December 2002, the End Cap goes into the channel and the mounting hole goes through both the channel & End Cap.



410/450 Series (continued)

Description	Finish	Part No.	List Price Each
410 Old Style Mounting Pkg *	US3,US4,SP4	OHPART.10534	\$13.00
410 Old Style Mounting Pkg *	US10,SP10	OHPART.10535	13.00
410 Old Style Mounting Pkg *	US10B,SP313	OHPART.10536	13.00
410 Old Style Mounting Pkg *	US32,US32D,652,SP28	OHPART.10537	13.00
410 Old Style Mounting Pkg *	SPBLK	OHPART.10538	13.00
410 New Style Mounting Pkg *	US3,US4,SP4	OHPART.10539	19.00
410 New Style Mounting Pkg *	US10,SP10	OHPART.10540	19.00
410 New Style Mounting Pkg *	US10B,SP313	OHPART.10541	19.00
410 New Style Mounting Pkg *	US32,US32D,652,SP28	OHPART.10542	19.00
410 New Style Mounting Pkg *	SPBLK	OHPART.10543	19.00
410 New Security Mounting Pkg	-	OHPART.10554	16.00
450 Angle Screw Pkg	US3,US4,SP4	OHPART.10556	9.00
450 Angle Screw Pkg	US10,SP10	OHPART.10557	9.00
450 Angle Screw Pkg	US10B,SP313	OHPART.10558	9.00
450 Angle Screw Pkg	US32,US32D,SP28	OHPART.10559	9.00
450 Angle Screw Pkg	SPBLK	OHPART.10560	9.00
410 Old Security Mounting Pkg, 13/4" Door	-	OHPART.10555	16.00
410/450 Hold Open Conversion Kit	-	OHPART.10544	32.00
410/450 Friction Hold Open Conversion Kit	-	OHPART.10545	24.00
450 SE Old Style Conversion Kit *	US3,US4,SP4	OHPART.10546	32.00
450 SE Old Style Conversion Kit *	US10,SP10	OHPART.10547	32.00
450 SE Old Style Conversion Kit *	US10B,SP313	OHPART.10548	32.00
450 SE Old Style Conversion Kit *	US32	OHPART.10549	32.00
450 SE Old Style Conversion Kit *	US32D,652,SP28	OHPART.10550	32.00
450 SE Old Style Conversion Kit *	SPBLK	OHPART.10551	32.00
410 SE Old Style Conversion Kit *	-	OHPART.10552	29.00
410/450 SE New Style Conversion Kit *	-	OHPART.10553	29.00

* Note: Old style units were built before December 2002, End Cap has Mounting Hole in the End Cap. New style units were built starting December 2002, the End Cap goes into the channel and the mounting hole goes through both the channel & End Cap.


280 Series

Description	Finish	Part No.	List Price Each
280 Arm Assembly	US28	OHPART.10601	\$130.00
280 Arm Assembly	313AN	OHPART.10602	130.00
280 Mounting Package	US28	OHPART.10603	29.00
280 Mounting Package	313AN	OHPART.10604	29.00
280 Security Mounting Package	-	OHPART.10605	21.00

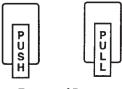


How to Order Handle Assembly

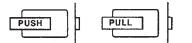
		HANDLE	– HL6			– PUSH	– US3
Model -	HL6			Т	Т		
	HL6M - HL6 Mortise Lock Version						
	PL7 - Push Side Thumbturn						
	PL8 - Pull Side Thumbturn						
Material -	B - Brass Material for US26D						
Options -	Engraving - Up, Down, Towards, Away						
	EO (Exit Only), EN (Entrance Only)						
Style -	PUSH						
	PULL						
Finish -	US3, US4, US10, US10B, US26, US26D, US32, US32D						



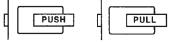
Engraved Up



Engraved Down



Engrave Towards



Engrave Away

HL6/PL7/PL8 Series

Description	Finish	List Price Each
HL6 Push or Pull Handle Assy with No Options	US3	\$132.00
HL6 Push or Pull Handle Assy with No Options	US4	122.00
HL6 Push or Pull Handle Assy with No Options	US10	122.00
HL6 Push or Pull Handle Assy with No Options	US10B	132.00
HL6 Push or Pull Handle Assy with No Options	US26	130.00
HL6 Push or Pull Handle Assy with No Options	US26D	107.00
HL6 Push or Pull Handle Assy with No Options	US26D (Brass)	118.50
HL6 Push or Pull Handle Assy with No Options	US32	126.00
HL6 Push or Pull Handle Assy with No Options	US32D	122.00
HL6EO Push or EN Pull Handle Assy	US3	132.00
HL6EO Push or EN Pull Handle Assy	US4	122.00
HL6EO Push or EN Pull Handle Assy	US10	122.00
HL6EO Push or EN Pull Handle Assy	US10B	132.00
HL6EO Push or EN Pull Handle Assy	US26	130.00
HL6EO Push or EN Pull Handle Assy	US26D	107.00
HL6EO Push or EN Pull Handle Assy	US26D(Brass)	118.50
HL6EO Push or EN Pull Handle Assy	US32	126.00
HL6EO Push or EN Pull Handle Assy	US32D	119.00



Description	Finish	Part No.	List Price Each
HL6 Engraved Push or Pull Handle Assy	US3		\$145.50
HL6 Engraved Push or Pull Handle Assy	US4		135.50
HL6 Engraved Push or Pull Handle Assy	US10		135.50
HL6 Engraved Push or Pull Handle Assy	US10B		145.50
HL6 Engraved Push or Pull Handle Assy	US26		143.50
HL6 Engraved Push or Pull Handle Assy	US26D		120.50
HL6 Engraved Push or Pull Handle Assy	US26D(Brass)		132.00
HL6 Engraved Push or Pull Handle Assy	US32		139.50
HL6 Engraved Push or Pull Handle Assy	US32D		135.50
HL6M Push or Pull Handle Assy	US3		132.00
HL6M Push or Pull Handle Assy	US4		122.00
HL6M Push or Pull Handle Assy	US10		122.00
HL6M Push or Pull Handle Assy	USIOB		132.00
HL6M Push or Pull Handle Assy	US26		130.00
HL6M Push or Pull Handle Assy	US26D		107.00
HL6M Push or Pull Handle Assy	US26D(Brass)		118.50
HL6M Push or Pull Handle Assy	US32		126.00
HL6M Push or Pull Handle Assy	US32D		122.00
HL6M Engraved Push or Pull Handle Assy	US3		145.50
HL6M Engraved Push or Pull Handle Assy	US4		135.50
HL6M Engraved Push or Pull Handle Assy	US10		135.50
HL6M Engraved Push or Pull Handle Assy	US10B		145.50
HL6M Engraved Push or Pull Handle Assy	US26		143.50
HL6M Engraved Push or Pull Handle Assy	US26D		120.50
HL6M Engraved Push or Pull Handle Assy	US26D(Brass)		132.00
HL6M Engraved Push or Pull Handle Assy	US32		139.50
HL6M Engraved Push or Pull Handle Assy	US32D		135.50
PL7/PL8 Push or Pull Handle Assy	US3		166.00
PL7/PL8 Push or Pull Handle Assy	US4		158.00
PL7/PL8 Push or Pull Handle Assy	US10		158.00
PL7/PL8 Push or Pull Handle Assy	US10B		166.00
PL7/PL8 Push or Pull Handle Assy	US26		162.00
PL7/PL8 Push or Pull Handle Assy	US26D		138.00
PL7/PL8 Push or Pull Handle Assy	US26D(Brass)		149.50
PL7/PL8 Push or Pull Handle Assy	US32		149.50
PL7/PL8 Push or Pull Handle Assy	US32D		158.00
PL7/PL8 Engraved Push or Pull Handle Assy	US3		179.50
PL7/PL8 Engraved Push or Pull Handle Assy	US3 US4		179.50
PL7/PL8 Engraved Push or Pull Handle Assy	US10		171.50
PL7/PL8 Engraved Push or Pull Handle Assy	US10B		179.50
PL7/PL8 Engraved Push or Pull Handle Assy	US26		175.50
PL7/PL8 Engraved Push or Pull Handle Assy	US26D		151.50
PL7/PL8 Engraved Push or Pull Handle Assy	US26D(Brass)		163.00
PL7/PL8 Engraved Push or Pull Handle Assy	US32		179.50
PL7/PL8 Engraved Push or Pull Handle Assy	US32D		179.50
HL6/HL6M Cover Pkg	US32D	HLPART.10001	76.00
HL6/HL6M Cover Pkg	US4	HLPART.10002	68.00
HL6/HL6M Cover Pkg	USIO	HLPART.10003	68.00
HL6/HL6M Cover Pkg	US10B	HLPART.10004	76.00
HL6/HL6M Cover Pkg	US26	HLPART.10005	76.00



Push / Pull Latches

HL6/PL7/PL8 Series (continued)

Description	Finish	Part No.	List Price Eac
HL6/HL6M Cover Pkg	US26D(Brass)	HLPART.10007	\$68.50
HL6/HL6M Cover Pkg	US32	HLPART.10008	72.00
HL6/HL6M Cover Pkg	US32D	HLPART.10009	68.00
PL7/PL8 Coin Release Cover Pkg	US3	HLPART.10010	107.00
PL7/PL8 Coin Release Cover Pkg	US4	HLPART.10011	97.00
PL7/PL8 Coin Release Cover Pkg	US10	HLPART.10012	97.00
PL7/PL8 Coin Release Cover Pkg	US10B	HLPART.10013	107.00
PL7/PL8 Coin Release Cover Pkg	US26	HLPART.10014	107.00
PL7/PL8 Coin Release Cover Pkg	US26D	HLPART.10015	90.00
PL7/PL8 Coin Release Cover Pkg	US26D(Brass)	HLPART.10016	98.50
PL7/PL8 Coin Release Cover Pkg	US32	HLPART.10017	102.00
PL7/PL8 Coin Release Cover Pkg	US32D	HLPART.10018	102.00
PL7/PL8 Thumbturn Cover Pkg	US3	HLPART.10019	172.00
PL7/PL8 Thumbturn Cover Pkg	US4	HLPART.10020	167.00
PL7/PL8 Thumbturn Cover Pkg	US10	HLPART.10021	167.00
PL7/PL8 Thumbturn Cover Pkg	US10B	HLPART.10022	172.00
PL7/PL8 Thumbturn Cover Pkg	US26	HLPART.10023	172.00
PL7/PL8 Thumbturn Cover Pkg	US26D	HLPART.10024	158.00
PL7/PL8 Thumbturn Cover Pkg	US26D(Brass)	HLPART.10025	166.50
PL7/PL8 Thumbturn Cover Pkg	US32	HLPART.10026	170.00
PL7/PL8 Thumbturn Cover Pkg	US32D	HLPART.10027	167.00
PL7/PL8 Coin Release Pkg	US3	HLPART.10028	27.00
PL7/PL8 Coin Release Pkg	US4	HLPART.10029	27.00
PL7/PL8 Coin Release Pkg	US10	HLPART.10030	27.00
PL7/PL8 Coin Release Pkg	US10B	HLPART.10031	27.00
PL7/PL8 Coin Release Pkg	US26,US32	HLPART.10032	27.00
PL7/PL8 Coin Release Pkg	US26D,US32D	HLPART.10033	27.00
PL7/PL8 Thumbturn Pkg	US3	HLPART.10034	92.00
PL7/PL8 Thumbturn Pkg	US4	HLPART.10035	92.00
PL7/PL8 Thumbturn Pkg	US10	HLPART.10036	92.00
PL7/PL8 Thumbturn Pkg	US10B	HLPART.10037	92.00
PL7/PL8 Thumbturn Pkg	US26,US32	HLPART.10038	92.00
PL7/PL8 Thumbturn Pkg	US26D,US32D	HLPART.10039	92.00
HL6/PL7/PL8 Standard Strike Pkg	US3	HLPART.10040	26.00
HL6/PL7/PL8 Standard Strike Pkg	US4	HLPART.10041	26.00
HL6/PL7/PL8 Standard Strike Pkg	US10	HLPART.10042	26.00
HL6/PL7/PL8 Standard Strike Pkg	US10B	HLPART.10043	26.00
HL6/PL7/PL8 Standard Strike Pkg	US26,US26D,US32,US32D	HLPART.10044	26.00
HL6/PL7/PL8 ASA Strike Pkg	US3	HLPART.10045	26.00
HL6/PL7/PL8 ASA Strike Pkg	US4	HLPART.10046	26.00
HL6/PL7/PL8 ASA Strike Pkg	US10	HLPART.10047	26.00
HL6/PL7/PL8 ASA Strike Pkg	US10B	HLPART.10048	26.00
HL6/PL7/PL8 ASA Strike Pkg	US26,US26D,US32,US32D	HLPART.10049	26.00
HL6M ASA Strike Pkg	US3	HLPART.10050	19.00
HL6M ASA Strike Pkg	US4	HLPART.10051	19.00
HL6M ASA Strike Pkg	US10	HLPART.10052	19.00
HL6M ASA Strike Pkg	US10B	HLPART.10053	19.00
HL6M ASA Strike Pkg	US26,US26D,US32,US32D	HLPART.10054	19.00
HL6M-BT Strike Pkg	US3, US4, US10, US10B, US26, US26D	860092-XX	56.00
HL6/PL7/PL8 RL Strike Pkg	US3	HLPART.10055	19.00
HL6/PL7/PL8 RL Strike Pkg	US4	HLPART.10056	19.00
HL6/PL7/PL8 RL Strike Pkg	US10	HLPART.10057	19.00
HL6/PL7/PL8 RL Strike Pkg	US10B	HLPART.10058	19.00
HL6/PL7/PL8 RL Strike Pkg	US26,US26D,US32,US32D	HLPART.10059	19.00



Description	Finish	Part No.	List Price Each
HL6/PL7/PL8 2 3/4" Latchbolt Pkg	US3	HLPART.10060	\$46.00
HL6/PL7/PL8 2 3/4" Latchbolt Pkg	US4	HLPART.10061	46.00
HL6/PL7/PL8 2 3/4" Latchbolt Pkg	US10	HLPART.10062	46.00
HL6/PL7/PL8 2 3/4" Latchbolt Pkg	US10B	HLPART.10063	46.00
HL6/PL7/PL8 2 3/4" Latchbolt Pkg	US26,US32	HLPART.10064	46.00
HL6/PL7/PL8 2 3/4" Latchbolt Pkg	US26D,US32D	HLPART.10065	46.00
HL6/PL7/PL8 3 3/4" Latchbolt Pkg	US3	HLPART.10066	48.00
HL6/PL7/PL8 3 3/4" Latchbolt Pkg	US4	HLPART.10067	48.00
HL6/PL7/PL8 3 3/4" Latchbolt Pkg	US10	HLPART.10068	48.00
HL6/PL7/PL8 3 3/4" Latchbolt Pkg	US10B	HLPART.10069	48.00
HL6/PL7/PL8 3 3/4" Latchbolt Pkg	US26,US32	HLPART.10070	48.00
HL6/PL7/PL8 3 3/4" Latchbolt Pkg	US26D,US32D	HLPART.10071	48.00
HL6/PL7/PL8 5" Latchbolt Pkg	US3	HLPART.10072	49.00
HL6/PL7/PL8 5" Latchbolt Pkg	US4	HLPART.10073	49.00
HL6/PL7/PL8 5" Latchbolt Pkg	US10	HLPART.10074	49.00
HL6/PL7/PL8 5" Latchbolt Pkg	US10B	HLPART.10075	49.00
HL6/PL7/PL8 5" Latchbolt Pkg	US26,US32	HLPART.10076	49.00
HL6/PL7/PL8 5" Latchbolt Pkg	US26D,US32D	HLPART.10077	49.00
HL6/PL7/PL8 7" Latchbolt Pkg	US3	HLPART.10078	96.00
HL6/PL7/PL8 7" Latchbolt Pkg	US4	HLPART.10079	96.00
HL6/PL7/PL8 7" Latchbolt Pkg	US10	HLPART.10080	96.00
HL6/PL7/PL8 7" Latchbolt Pkg	US10B	HLPART.10081	96.00
HL6/PL7/PL8 7" Latchbolt Pkg	US26,US32	HLPART.10082	96.00
HL6/PL7/PL8 7" Latchbolt Pkg	US26D,US32D	HLPART.10083	96.00
HL6/PL7/PL8RL Faceplate Adapter Pkg	US3	HLPART.10084	27.00
HL6/PL7/PL8RL Faceplate Adapter Pkg	US4	HLPART.10085	27.00
HL6/PL7/PL8RL Faceplate Adapter Pkg	US10	HLPART.10086	27.00
HL6/PL7/PL8RL Faceplate Adapter Pkg	US10B	HLPART.10087	27.00
HL6/PL7/PL8RL Faceplate Adapter Pkg	US26,US32	HLPART.10088	27.00
HL6/PL7/PL8RL Faceplate Adapter Pkg	US26D,US32D	HLPART.10089	27.00
HL6/PL7/PL8RL Conversion Kit	US3	HLPART.10090	41.00
HL6/PL7/PL8RL Conversion Kit	US4	HLPART.10091	41.00
HL6/PL7/PL8RL Conversion Kit	US10	HLPART.10092	41.00
HL6/PL7/PL8RL Conversion Kit	US10B	HLPART.10093	41.00
HL6/PL7/PL8RL Conversion Kit	US26,US32	HLPART.10094	41.00
HL6/PL7/PL8RL Conversion Kit	US26D,US32D	HLPART.10095	41.00
HL6M Armor Front - 9010,9040	US3	HLPART.10096	26.00
HL6M Armor Front - 9010,9040	US4	HLPART.10097	26.00
HL6M Armor Front - 9010,9040	US10	HLPART.10098	26.00
HL6M Armor Front - 9010,9040	US10B	HLPART.10099	26.00
HL6M Armor Front - 9010,9040	US26,US32	HLPART.10100	26.00
HL6M Armor Front - 9010,9040	US26D,US32D	HLPART.10101	26.00
HL6M Armor Front - 9050/60/70/80/82	US3	HLPART.10102	26.00
HL6M Armor Front - 9050/60/70/80/82	US4	HLPART.10103	26.00
HL6M Armor Front - 9050/60/70/80/82	US10	HLPART.10104	26.00
HL6M Armor Front - 9050/60/70/80/82	US10B	HLPART.10105	26.00
HL6M Armor Front - 9050/60/70/80/82	US26,US32	HLPART.10106	26.00
HL6M Armor Front - 9050/60/70/80/82	US26D,US32D	HLPART.10107	26.00
	,		



Description	Finish	Part No.	List Price Each
HL6M Armor Front - 9456/57/65/66/73	US3	HLPART.10108	\$26.00
HL6M Armor Front - 9456/57/65/66/73	US4	HLPART.10109	26.00
HL6M Armor Front - 9456/57/65/66/73	US10	HLPART.10110	26.00
HL6M Armor Front - 9456/57/65/66/73	US10B	HLPART.10111	26.00
HL6M Armor Front - 9456/57/65/66/73	US26,US32	HLPART.10112	26.00
HL6M Armor Front - 9456/57/65/66/73	US26D,US32D	HLPART.10113	26.00
HL6M Armor Front - 9453/85/86	US3	HLPART.10114	26.00
HL6M Armor Front - 9453/85/86	US4	HLPART.10115	26.00
HL6M Armor Front - 9453/85/86	US10	HLPART.10116	26.00
HL6M Armor Front - 9453/85/86	US10B	HLPART.10117	26.00
HL6M Armor Front - 9453/85/86	US26,US32	HLPART.10118	26.00
HL6M Armor Front - 9453/85/86	US26D,US32D	HLPART.10119	26.00
HL6M Emergency Button - 9040	US3	HLPART.10120	10.50
HL6M Emergency Button - 9040	US4	HLPART.10121	10.50
HL6M Emergency Button - 9040	US10	HLPART.10122	10.50
HL6M Emergency Button - 9040	US10B	HLPART.10123	10.50
HL6M Emergency Button - 9040	US26,US32	HLPART.10124	10.50
HL6M Emergency Button - 9040	US26D,US32D	HLPART.10125	10.50
HL6M Thumbturn - 9040/50/9453/56/73/85/86	US3	HLPART.10126	48.00
HL6M Thumbturn - 9040/50/9453/56/73/85/86	US4	HLPART.10127	48.00
HL6M Thumbturn - 9040/50/9453/56/73/85/86	US10	HLPART.10128	48.00
HL6M Thumbturn - 9040/50/9453/56/73/85/86	US10B	HLPART.10129	48.00
HL6M Thumbturn - 9040/50/9453/56/73/85/86	US26,US32	HLPART.10130	48.00
HL6M Thumbturn - 9040/50/9453/56/73/85/86	US26D,US32D	HLPART.10131	48.00
HL6EO/EN Backplate Assembly	US3	HLPART.10132	142.00
HL6EO/EN Backplate Assembly	US4	HLPART.10133	131.00
HL6EO/EN Backplate Assembly	US10	HLPART.10134	131.00
HL6EO/EN Backplate Assembly	US10B	HLPART.10135	142.00
HL6EO/EN Backplate Assembly	US26,US32	HLPART.10136	139.00
HL6EO/EN Backplate Assembly	US26D,US32D	HLPART.10137	118.00
HL6M Lock Body - 9010	-	HLPART.10138	188.00
HL6M Lock Body - 9040	_	HLPART.10139	220.00
HL6M Lock Body - 9050/60/70	-	HLPART.10139	246.00
HL6M Lock Body - 9080		HLPART.10140	246.00
HL6M Lock Body - 9080EL		HLPART.10141	790.00
HLOM LOCK BOdy - 9080EL HL6M Lock Body - 9080EU	-	HLPAR 1.10142 HLPART.10143	790.00
HL6M Lock Body - 9080EL/RX	-	HLPART.10145	1026.00
HL6M Lock Body - 9080EL/RX	-		
•	-	HLPART.10145	1026.00
HL6M Lock Body - 9082	-	HLPART.10146	246.00
HL6M Lock Body - 9082EL	-	HLPART.10147	790.00
HL6M Lock Body - 9082EU	-	HLPART.10148	790.00
HL6M Lock Body - 9453	-	HLPART.10149	272.00
HL6M Lock Body - 9456	-	HLPART.10150	272.00
HL6M Lock Body - 9465/66/73	-	HLPART.10151	272.00
HL6M Lock Body - 9485/86	-	HLPART.10152	337.00
HL6/PL7/PL8 Lead Lining - 2 3/4"	-	HLPART.10153	88.00
HL6/PL7/PL8 Lead Lining - 3 3/4"	-	HLPART.10154	88.00
HL6/PL7/PL8 Lead Lining - 5"	-	HLPART.10155	88.00
HL6/PL7/PL8 Lead Lining - 7"	-	HLPART.10156	88.00
HL6M Lead Lining	-	HLPART.10157	252.00



Description	Finish	Part No.	List Price Each
HL6/HL6M/PL7/PL8 Spring & Rivet Pkg	-	HLPART.10158	12.00
HL6 Old Style Spring(1 Coil) & Rivet Pkg	-	HLPART.10159	12.00
HL6/HL6M/PL7/PL8 Rivet Pkg	-	HLPART.10160	11.00
HL6M Mounting Plate	-	HLPART.10161	11.00
HL6/PL7/PL8 Mounting Pkg	US3,US4	HLPART.10162	21.00
HL6/PL7/PL8 Mounting Pkg	US10	HLPART.10163	21.00
HL6/PL7/PL8 Mounting Pkg	US10B	HLPART.10164	21.00
HL6/PL7/PL8 Mounting Pkg	US26,US26D,US32,US32D	HLPART.10165	21.00
HL6EO/EN Mounting Pkg	US3,US4	HLPART.10166	21.00
HL6EO/EN Mounting Pkg	US10	HLPART.10167	21.00
HL6EO/EN Mounting Pkg	US10B	HLPART.10168	21.00
HL6EO/EN Mounting Pkg	US26,US26D,US32,US32D	HLPART.10169	21.00
HL6M Mounting Pkg	US3,US4	HLPART.10170	21.00
HL6M Mounting Pkg	US10	HLPART.10171	21.00
HL6M Mounting Pkg	US10B	HLPART.10172	21.00
HL6M Mounting Pkg	US26,US26D,US32,US32D	HLPART.10173	21.00
HL6/PL7/PL8 Security Mounting Pkg	-	HLPART.10174	26.00
HL6EO/EN Security Mounting Pkg	-	HLPART.10175	26.00
HL6M Security Mounting Pkg	-	HLPART.10176	26.00
HL6/HL6M,/PL7/PL8 Cover Screws(Pkg of 25)	US3,US4	HLPART.10177	26.00
HL6/HL6M,/PL7/PL8 Cover Screws(Pkg of 25)	US10	HLPART.10178	26.00
HL6/HL6M,/PL7/PL8 Cover Screws(Pkg of 25)	US10B	HLPART.10179	26.00
HL6/HL6M,/PL7/PL8 Cover Screws(Pkg of 25)	US26,US26D,US32,US32D	HLPART.10180	26.00
HL6M Mounting Nut (Pkg of 25)	-	HLPART.10182	9.00
HL6M Armor Front Screws(Pkg of 10)	US3,US4	HLPART.10183	11.00
HL6M Armor Front Screws (Pkg of 10)	US10	HLPART.10184	11.00
HL6M Armor Front Screws(Pkg of 10)	US10B	HLPART.10185	11.00
HL6M Armor Front Screws (Pkg of 10)	US26,US26D,US32,US32D	HLPART.10186	11.00



GLYNN-JOHNSON WARRANTY

Glynn-Johnson (the "Company") warrants only to Customer that the products will be free from defects in material and workmanship for a period of 12 months from the date of shipment of the products. The Customer shall be obligated to promptly report any failure to conform to this warranty in writing to the Company within the warranty period provided above. Company's sole obligation under this warranty is limited to repairing or replacing, at its option, the defective products.

NO OTHER WARRANTIES, EXPRESS OR IMPLIED, ARE MADE WITH RESPECT TO THE PRODUCTS INCLUDING, BUT NOT LIMITED TO, ANY IMPLIED WARRANTY OF MERCHANTABILITY OR FITNESS FOR A PARTICULAR PURPOSE.

The provisions of this limited warranty do not apply to products: (i) used for the purposes for which they are not designed or intended; (ii) which have been repaired or altered without Company's prior written consent; (iii) which have been subjected to misuse, abuse, negligence, or accident; (iv) which have been improperly stored, installed, maintained, or operated; (v) which have been used in violation of written instructions provided by Company to Customer; (vi) which have been subjected to improper temperature, humidity, or other environmental conditions; (vii) which have been affected by normal wear and tear; or (viii) which, based on Company's examination, do not disclose to Company's satisfaction nonconformance to the warranty. The following costs and expenses are not covered by the provisions of this limited warranty: (i) labor costs for the removal and reinstallation of products; (ii) shipping and freight expenses required to return products to Company; (iii) normal maintenance; and (iv) economic losses. In addition, the provisions of this warranty are not applicable to anything other than defects in Company's material (products only) or workmanship.

CONSUMER PRODUCTS. With respect to "consumer products" as defined under the Magnuson-Moss Warranty Act ("MMWA"), the following statements are made. (a) Some states do not allow limitations on how long an implied warranty lasts, so the above limitation may not apply to you. IF ANY IMPLIED WARRANTY IS PROVIDED UNDER THE MMWA, IT IS LIMITED TO THE DURATION OF THE WARRANTY PROVIDED ABOVE. (b) Some states do not allow the exclusion or limitation of incidental or consequential damages, so the above limitation or exclusion may not apply to you. (c) This warranty gives you specific legal rights and you may also have other rights which vary from state to state.



Prices subject to change without notice.

Price Book 1 Effective March 3, 2014 • Rev. 3/14





About Allegion

Allegion (NYSE: ALLE) creates peace of mind by pioneering safety and security. As a \$2 billion provider of security solutions for homes and businesses, Allegion employs more than 7,800 people and sells products in more than 120 countries across the world. Allegion comprises 23 global brands, including strategic brands CISA[®] Interflex[®] LCN[®] Schlage[®] and Von Duprin[®].

For more, visit **www.allegion.com**

aptiQ = LCN = (SCHLAGE) = STEELCRAFT = VON DUPRIN

